

DISCOVER A PLACE  
YOU'LL LOVE TO WORK

WORKPLACES 2025



**Marwood** |    

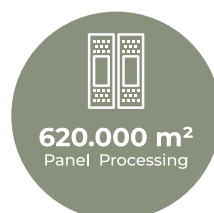
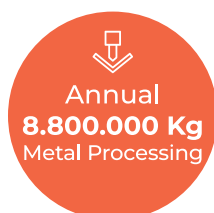


## PROFILE

# WE PROVIDE SUSTAINABLE SOLUTIONS WITH AN ETHICAL UNDERSTANDING FOCUSING ON NATURE AND HUMAN.

Founded in 1982 in a small woodworking shop in Nizip, Gaziantep, Marwood has grown to become the region's largest furniture manufacturer, equipped with state-of-the-art machinery and a skilled workforce. Specializing in office and communal space furniture for various sectors such as workspaces, education, and hospitality, Marwood operates with a vision to drive the furniture industry forward—integrating design, R&D, sustainability, and regional development. The company's 400-strong team, 25% of whom are women, is dedicated to shaping the future of modern furniture.

Marwood combines over 40 years of manufacturing experience with smart design concepts that meet today's evolving workplace standards. With facilities spanning 45,000 m<sup>2</sup> of indoor and 60,000 m<sup>2</sup> of outdoor space in Nizip, the company creates innovative, modern furniture solutions. Through a global network of 110 dealerships and service solutions, Marwood delivers a holistic design and production approach, catering to both project partners and end-users alike.





## MISSION & VISION

**Our Mission;** At Marwood, we enrich work and social spaces with sustainable, aesthetic, and functional furniture through our commitment to sustainability-focused production and ethical business practices. By synthesizing the value of collaboration and the human element with our design approach, we aim to create happier and more productive office environments for companies with diverse dynamics.

Prioritizing smart design principles, we produce long-lasting, functional, and sustainable solutions, delivering trust and quality to our clients. In every project, we strive to create innovative and eco-friendly values.

**Our Vision;** We aspire to become a global leader in the furniture industry, shaping the future with sustainable and innovative solutions. Our goal is to foster reliable, benefit-driven, and long-term partnerships with our business partners, growing together as we evolve.

Through advanced design and technological solutions, we are continually improving to create happier and more productive workspaces.



## BRAND ATTRIBUTES



We are aware that our planet is the only home we share with all living beings. As Marwood, we take on the responsibility of this truth, following a production and management policy that respects our resources and considers both the present and the future.

Focusing on good design, conscious production, refined service, and a human-centered approach, we act with the awareness of this responsibility. We develop nature and human-focused, conscious, and inclusive policies, prioritizing the continuous improvement of these policies in all our business processes and goals.



At Marwood, we design functional and value-driven furniture beyond trends with the FLEXO principle. With our durable, timeless, and modular products, we offer sustainable and solution-oriented approaches at every stage, from production to user experience.

FLEXO represents a comprehensive design culture that combines aesthetics, functionality, and quality, carefully developed by Marwood. By adopting a flexible and sustainable approach at every stage, from material sourcing to production, logistics, and end-user experience, we create high-functional, long-lasting products

The FLEXO principle brings together aesthetics, functionality, and quality, providing ideal solutions in terms of efficiency and sustainability.



## BRAND ATTRIBUTES



At Marwood, we offer a dealership system that delivers efficient, tailored solutions for both local and global markets. From design to logistics, we ensure smooth project execution with a focus on customer satisfaction and budget-friendly planning.

With a transparent and ethical business approach, we support our dealers through personalized services—from space planning to product design—helping them bring their projects to life. We continuously strengthen our position by prioritizing quality and user experience.



We aim to adopt eco-friendly practices across all production stages—covering material selection, chemical use, waste management, and recycling.

With the EcoHue protocol, we recycle 4 tons of powder paint waste annually, achieving a 100% recycling rate. The mixed waste creates a gray-toned paint used on hidden surfaces in our designs.

Each year, we color and finish 26,800 m<sup>2</sup> of material using this recycled EcoHue gray.



## CERTIFICATES

**ISO:9001**

Quality Management System

**ISO:14001**

Environmental Management System

**ISO:45001**

Occupational Health & Safety  
Management System

**ISO:10002**

Customer Satisfaction Management  
System

**ISO:27001**

Information Security Management  
System

**ISO:27001**

Information Security Management  
System

**ISO:50001**

Energy Management System

**TSE-HYB**

Service Qualification Certificate



## REFERENCES





WORKSTATION 9



EXECUTIVE DESKS 90



MEETING TABLES 126



STORAGE SYSTEMS 172



PEDESTALS 237



SIDEBOARDS 251



CAFE & BAR TABLES 268



COFFEE TABLES 298



RECEPTIONS 328



CHAIRS 339



BAR CHAIRS 381



SOFA AND ARMCHAIR 396



POUFS 466



ACCESSORIES 500



## WORKSTATIONS



## WORKSTATIONS

Up Down	11
Sail	15
Planet R	22
Planet	29
Cage	36
Geo	50
Steel	57
Slide	65
Polo	73
Evol	81

UP & DOWN



## UP & DOWN

Up&Down redefines flexibility and ergonomics in modern office furniture. With height-adjustable legs and mobile, foldable designs, this versatile product family adapts effortlessly to any workspace.

From single desks to seminar tables, Up&Down offers the perfect balance of mobility, comfort, and efficiency for dynamic environments.

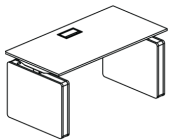


# DESIGNED BY MUSTAFA TIMUR

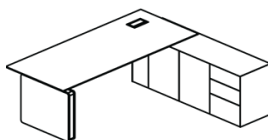
Each Marwood product family is shaped with mobility, flexibility and smart assembly in mind—crafted to fit the layered needs of architectural projects.



## DIMENSIONS

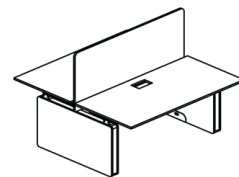


**Desk\_Up&Down\_WL\_140X70**  
140x70x68-118



**Desk\_Up&Down\_Mng\_WL\_180X85E165**  
180x85x68-118

**Desk\_Up&Down\_Mng\_WL\_200X85E165**  
200x85x68-118




**Desk\_Up&Down\_WLB\_140X140**  
140x145x68-118

**Desk\_Up&Down\_WL\_140X80**  
140x80x68-118

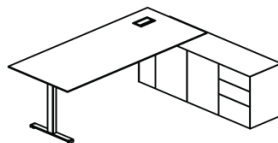
**Desk\_Up&Down\_WL\_160X80**  
160x80x68-118

**Desk\_Up&Down\_WL\_180X80**  
180x80x68-118

**Desk\_Up&Down\_WLB\_160X160**  
160x165x68-118

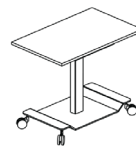


**Desk\_Up&Down\_TL\_140X70**  
140x70x68-118



**Desk\_Up&Down\_Mng\_TL\_180X85E165**  
180x85x68-118

**Desk\_Up&Down\_Mng\_TL\_200X85E165**  
200x85x68-118



**UpDown\_Smnr**  
80x50x68-118

**Desk\_Up&Down\_TL\_140X80**  
140x80x68-118

**Desk\_Up&Down\_TL\_160X80**  
160x80x68-118

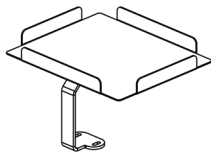
**Desk\_Up&Down\_TL\_180X80**  
180x80x68-118

# DESIGNED BY MUSTAFA TİMUR

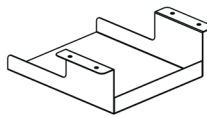
Each Marwood product family is shaped with mobility, flexibility and smart assembly in mind—crafted to fit the layered needs of architectural projects.



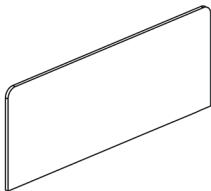
## DIMENSIONS



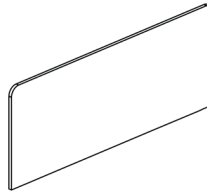
**Desk\_Up&Down\_FILE**  
32x30x10



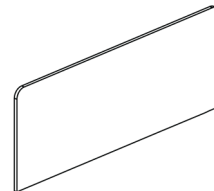
**Desk\_Up&Down\_TRAY**  
30x25x18



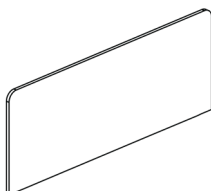
**Desk\_Up&Down\_FP80**  
80x14x60



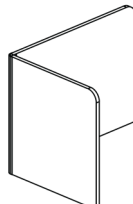
**Desk\_Up&Down\_FP100**  
100x14x60



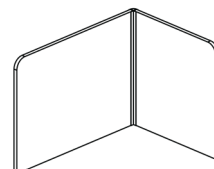
**Desk\_Up&Down\_FP140**  
140x14x60



**Desk\_Up&Down\_FP160**  
160x14x60



**Desk\_Up&Down\_FPR83X55**  
83x54x60



**Desk\_Up&Down\_FPL83X55**  
83x54x60



SAIL



## SAIL

Sail is a sleek and modern office desk series designed for operational teams. Its ship-bow-style aluminum edges and elevated top create a visually light and refined look.

Offering flexible configurations and storage options, Sail adapts easily to dynamic workspaces.

# DESIGNED BY MW DESIGN TEAM

Each Marwood product family is shaped with mobility, flexibility and smart assembly in mind—crafted to fit the layered needs of architectural projects.



## DIMENSIONS



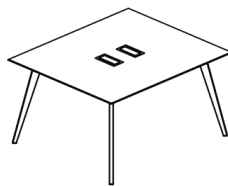
**DESK\_Sail\_1P12070**  
120x70x75

**DESK\_Sail\_1P14070**  
140x70x75

**DESK\_Sail\_1P14080**  
140x80x75

**DESK\_Sail\_1P16080**  
160x80x75

**DESK\_Sail\_1P18080**  
180x80x75




**DESK\_Sail\_2P120140**  
120x140x75

**DESK\_Sail\_2P140140**  
140x140x75

**DESK\_Sail\_2P140160**  
140x160x75

**DESK\_Sail\_2P160160**  
160x160x75

**DESK\_Sail\_2P180160**  
180x160x75



**DESK\_Sail\_4P240140**  
240x140x75

**DESK\_Sail\_4P280140**  
280x140x75

**DESK\_Sail\_4P280160**  
280x160x75

**DESK\_Sail\_4P320160**  
320x160x75

**DESK\_Sail\_4P360160**  
360x160x75

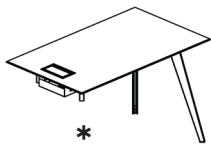


# DESIGNED BY MW DESIGN TEAM

Each Marwood product family is shaped with mobility, flexibility and smart assembly in mind—crafted to fit the layered needs of architectural projects.






## DIMENSIONS



**DESK\_Sail\_1P12070\_2Legs**  
120x70x75

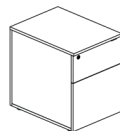
**DESK\_Sail\_1P14070\_2Legs**  
140x70x75



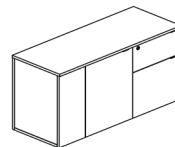
**DESK\_Sail\_1P14080\_2Legs**  
140x80x75

**DESK\_Sail\_1P16080\_2Legs**  
160x80x75

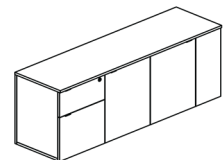
**DESK\_Sail\_1P18080\_2Legs**  
180x80x75



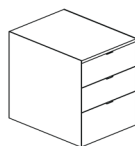
**Pedestal\_SLV\_4560H60**



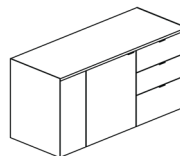
**Pedestal\_SLV\_45115H60**



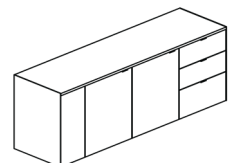
**Pedestal\_SLV\_45160H60**



**Pedestal\_TIN\_4560H60**



**Pedestal\_TIN\_45115H60**

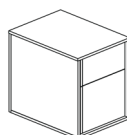


**Pedestal\_TIN\_45160H60**

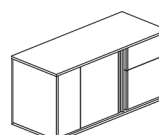
\* Note:  
2-leg and 3-leg configurations are designed to be used with a side cabinet.

We offer three distinct side cabinet designs in a range of sizes.

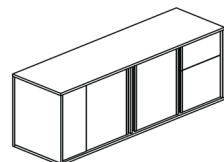
Please make sure to select your preferred cabinet type —according to your table size —when placing your order.



**Pedestal\_PRT\_4560H60**



**Pedestal\_PRT\_45115H60**



**Pedestal\_PRT\_45160H60**



Workstations

18

# DESIGNED BY MW DESIGN TEAM

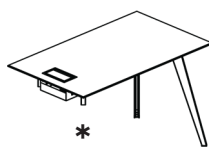
Each Marwood product family is shaped with mobility, flexibility and smart assembly in mind—crafted to fit the layered needs of architectural projects.



## DIMENSIONS



**DESK\_Sail\_M200100**  
200x100x75

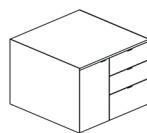
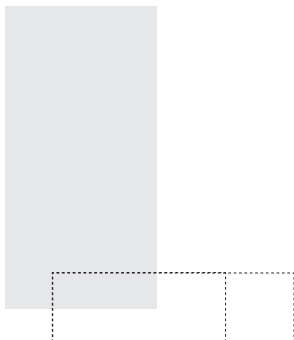



**DESK\_Sail\_M200100\_2Legs**  
200x100x75

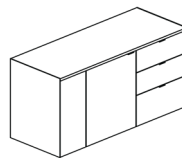
\* Note:  
2-leg and 3-leg configurations are designed to be used with a side cabinet.

We offer three distinct side cabinet designs in a range of sizes.

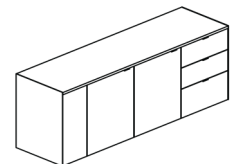
Please make sure to select your preferred cabinet type—according to your table size—when placing your order.



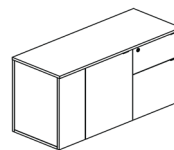
**Pedestal\_TIN\_8080H60**



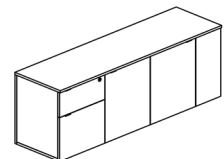
**Pedestal\_TIN\_45115H60**



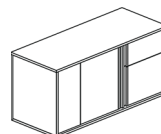
**Pedestal\_TIN\_45160H60**



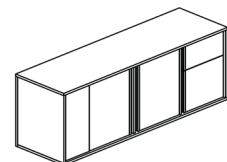
**Pedestal\_SLV\_45115H60**



**Pedestal\_SLV\_45160H60**



**Pedestal\_PRT\_45115H60**



**Pedestal\_PRT\_45160H60**

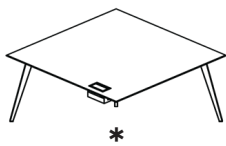


# DESIGNED BY MW DESIGN TEAM

Each Marwood product family is shaped with mobility, flexibility and smart assembly in mind—crafted to fit the layered needs of architectural projects.



## DIMENSIONS



### DESK\_Sail\_M140140\_3Legs

140x140x75

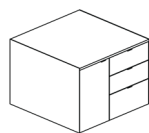
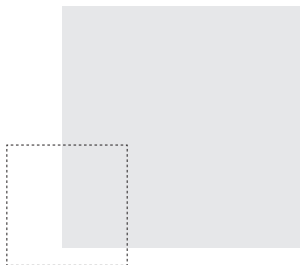
### DESK\_Sail\_M160160\_3Legs

160x160x75

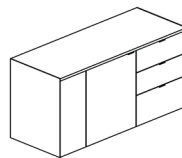
\* Note:  
2-leg and 3-leg configurations are designed to be used with a side cabinet.

We offer three distinct side cabinet designs in a range of sizes.

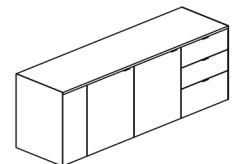
Please make sure to select your preferred cabinet type —according to your table size —when placing your order.



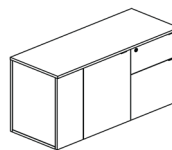
Pedestal\_TIN\_8080H60



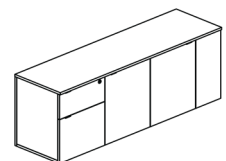
Pedestal\_TIN\_45115H60



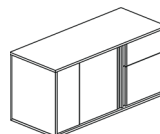
Pedestal\_TIN\_45160H60



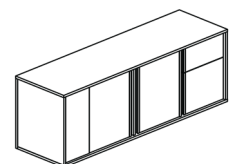
Pedestal\_SLV\_45115H60




Pedestal\_SLV\_45160H60



Pedestal\_PRT\_45115H60



Pedestal\_PRT\_45160H60

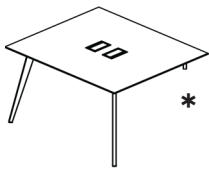


# DESIGNED BY MW DESIGN TEAM

Each Marwood product family is shaped with mobility, flexibility and smart assembly in mind—crafted to fit the layered needs of architectural projects.

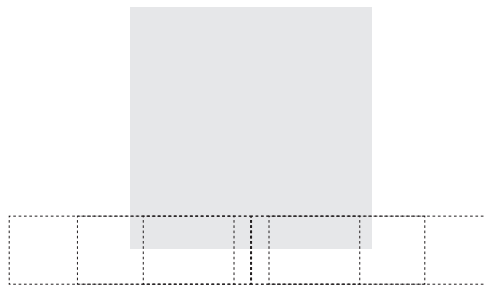


## DIMENSIONS



**DESK\_Sail\_2PI20140\_2Legs**  
120x140x75

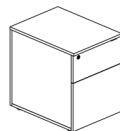
**DESK\_Sail\_2PI40140\_2Legs**  
140x140x75



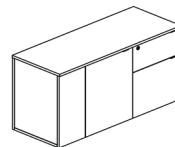
**DESK\_Sail\_2PI40160\_2Legs**  
140x160x75

**DESK\_Sail\_2PI60160\_2Legs**  
160x160x75

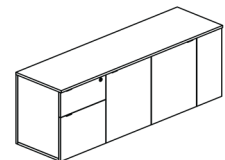
**DESK\_Sail\_2PI80160\_2Legs**  
180x160x75



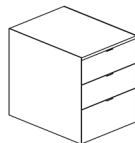
**Pedestal\_SLV\_4560H60**



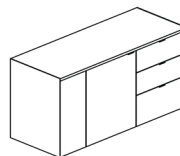
**Pedestal\_SLV\_45115H60**



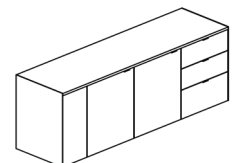
**Pedestal\_SLV\_45160H60**



**Pedestal\_TIN\_4560H60**



**Pedestal\_TIN\_45115H60**

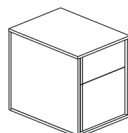


**Pedestal\_TIN\_45160H60**

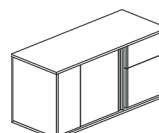
\* Note:  
2-leg and 3-leg configurations are designed to be used with a side cabinet.

We offer three distinct side cabinet designs in a range of sizes.

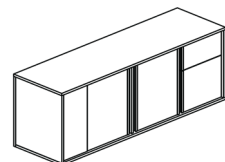
Please make sure to select your preferred cabinet type —according to your table size —when placing your order.



**Pedestal\_PRT\_4560H60**



**Pedestal\_PRT\_45115H60**



**Pedestal\_PRT\_45160H60**

PLANET R



## PLANET R

Planet R Workstation features smooth, rounded corners and eco-friendly construction. Coated with recycled powder paint under our EcoHue Protocol, it supports zero-waste production while offering flexible configurations and contemporary design.



Workstations

23

## DESIGNED BY MW DESIGN TEAM

Each Marwood product family is shaped with mobility, flexibility and smart assembly in mind—crafted to fit the layered needs of architectural projects.



### DIMENSIONS




**DESK\_Planet\_R\_1P12070**  
120x70x75

**DESK\_Planet\_R\_1P14070**  
140x70x75

**DESK\_Planet\_R\_1P14080**  
140x80x75

**DESK\_Planet\_R\_1P16080**  
160x80x75

**DESK\_Planet\_R\_1P18080**  
180x80x75




**DESK\_Planet\_R\_2P120140**  
120x140x75

**DESK\_Planet\_R\_2P140140**  
140x140x75

**DESK\_Planet\_R\_2P140160**  
140x160x75

**DESK\_Planet\_R\_2P160160**  
160x160x75

**DESK\_Planet\_R\_2P180160**  
180x160x75



**DESK\_Planet\_R\_4P240140**  
240x140x75

**DESK\_Planet\_R\_4P280140**  
280x140x75

**DESK\_Planet\_R\_4P280160**  
280x160x75

**DESK\_Planet\_R\_4P320160**  
320x160x75

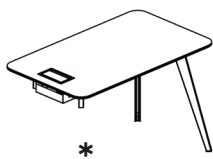
**DESK\_Planet\_R\_4P360160**  
360x160x75

# DESIGNED BY MW DESIGN TEAM

Each Marwood product family is shaped with mobility, flexibility and smart assembly in mind—crafted to fit the layered needs of architectural projects.

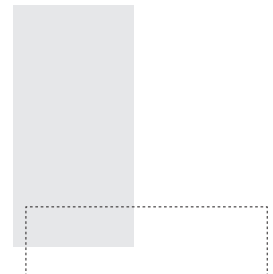
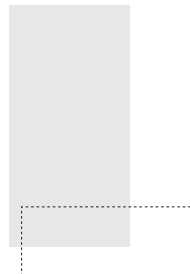



## DIMENSIONS



**DESK\_Planet\_R\_1P12070\_2Legs**  
120x70x75

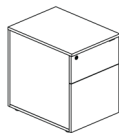
**DESK\_Planet\_R\_1P14070\_2Legs**  
140x70x75



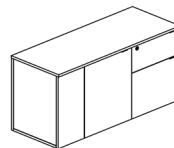
**DESK\_Planet\_R\_1P14080\_2Legs**  
140x80x75

**DESK\_Planet\_R\_1P16080\_2Legs**  
160x80x75

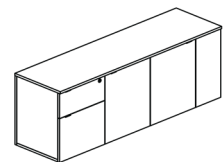
**DESK\_Planet\_R\_1P18080\_2Legs**  
180x80x75



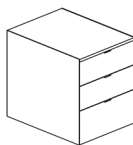
**Pedestal\_SLV\_4560H60**



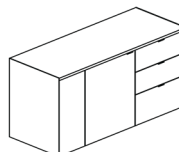
**Pedestal\_SLV\_45115H60**



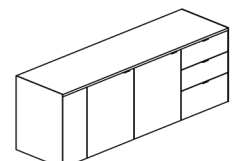
**Pedestal\_SLV\_45160H60**



**Pedestal\_TIN\_4560H60**



**Pedestal\_TIN\_45115H60**

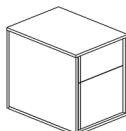


**Pedestal\_TIN\_45160H60**

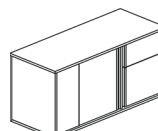
\* Note:  
2-leg and 3-leg configurations are designed to be used with a side cabinet.

We offer three distinct side cabinet designs in a range of sizes.

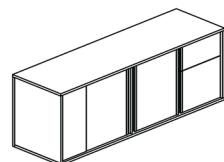
Please make sure to select your preferred cabinet type —according to your table size —when placing your order.



**Pedestal\_PRT\_4560H60**



**Pedestal\_PRT\_45115H60**



**Pedestal\_PRT\_45160H60**

# DESIGNED BY MW DESIGN TEAM

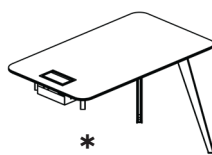
Each Marwood product family is shaped with mobility, flexibility and smart assembly in mind—crafted to fit the layered needs of architectural projects.



## DIMENSIONS



**DESK\_Planet\_R\_M200100**  
200x100x75

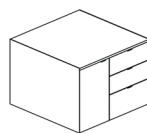
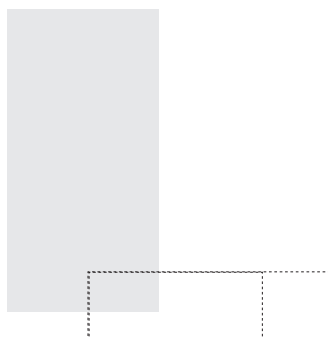


**DESK\_Planet\_R\_M200100\_2Legs**  
200x100x75

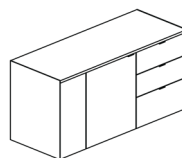
\* Note:  
2-leg and 3-leg configurations are designed to be used with a side cabinet.

We offer three distinct side cabinet designs in a range of sizes.

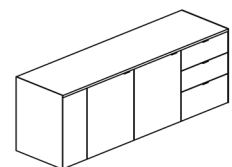
Please make sure to select your preferred cabinet type—according to your table size—when placing your order.



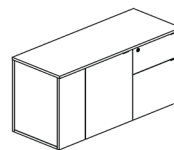
**Pedestal\_TIN\_8080H60**



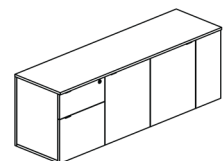
**Pedestal\_TIN\_45115H60**



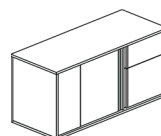
**Pedestal\_TIN\_45160H60**



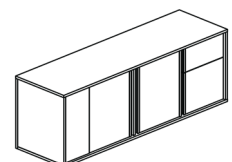
**Pedestal\_SLV\_45115H60**



**Pedestal\_SLV\_45160H60**



**Pedestal\_PRT\_45115H60**



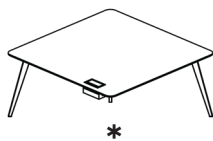
**Pedestal\_PRT\_45160H60**

# DESIGNED BY MW DESIGN TEAM

Each Marwood product family is shaped with mobility, flexibility and smart assembly in mind—crafted to fit the layered needs of architectural projects.



## DIMENSIONS



### DESK\_Planet\_R\_M140140\_3Legs

140x140x75

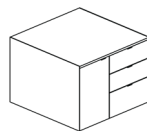
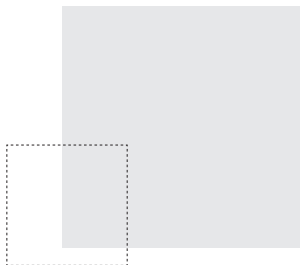
### DESK\_Planet\_R\_M160160\_3Legs

160x160x75

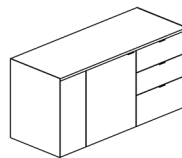
\* Note:  
2-leg and 3-leg configurations are designed to be used with a side cabinet.

We offer three distinct side cabinet designs in a range of sizes.

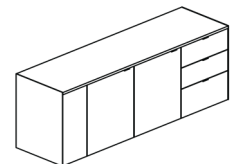
Please make sure to select your preferred cabinet type —according to your table size —when placing your order.



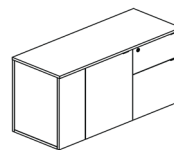
Pedestal\_TIN\_8080H60



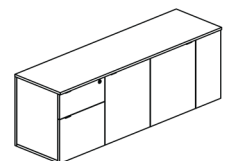
Pedestal\_TIN\_45115H60



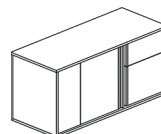
Pedestal\_TIN\_45160H60



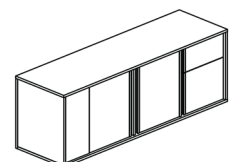
Pedestal\_SLV\_45115H60




Pedestal\_SLV\_45160H60



Pedestal\_PRT\_45115H60



Pedestal\_PRT\_45160H60

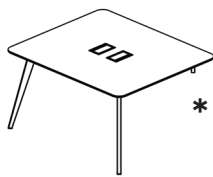


# DESIGNED BY MW DESIGN TEAM

Each Marwood product family is shaped with mobility, flexibility and smart assembly in mind—crafted to fit the layered needs of architectural projects.

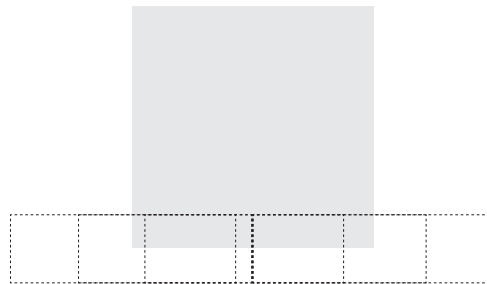


## DIMENSIONS



**DESK\_Planet\_R\_2P120140\_2Legs**  
120x140x75

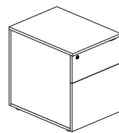
**DESK\_Planet\_R\_2P140140\_2Legs**  
140x140x75



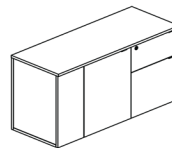
**DESK\_Planet\_R\_2P140160\_2Legs**  
140x160x75

**DESK\_Planet\_R\_2P160160\_2Legs**  
160x160x75

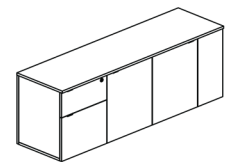
**DESK\_Planet\_R\_2P180160\_2Legs**  
180x160x75



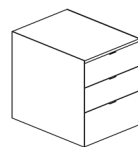
**Pedestal\_SLV\_4560H60**



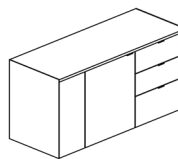
**Pedestal\_SLV\_45115H60**



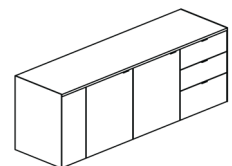
**Pedestal\_SLV\_45160H60**



**Pedestal\_TIN\_4560H60**



**Pedestal\_TIN\_45115H60**

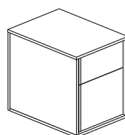


**Pedestal\_TIN\_45160H60**

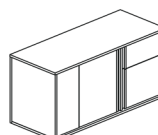
\* Note:  
2-leg and 3-leg configurations are designed to be used with a side cabinet.

We offer three distinct side cabinet designs in a range of sizes.

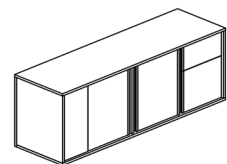
Please make sure to select your preferred cabinet type —according to your table size —when placing your order.



**Pedestal\_PRT\_4560H60**



**Pedestal\_PRT\_45115H60**



**Pedestal\_PRT\_45160H60**

PLANET



## PLANET

Planet Workstation brings together flexibility, functionality and sustainability in a modular system.

With customizable configurations and a solid aluminum frame, it adapts seamlessly to the needs of modern workspaces.

# DESIGNED BY MW DESIGN TEAM

Each Marwood product family is shaped with mobility, flexibility and smart assembly in mind—crafted to fit the layered needs of architectural projects.



## DIMENSIONS



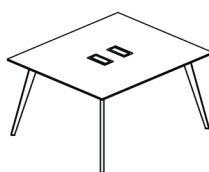
**DESK\_Planet\_1P12070**  
120x70x75

**DESK\_Planet\_1P14070**  
140x70x75

**DESK\_Planet\_1P14080**  
140x80x75

**DESK\_Planet\_1P16080**  
160x80x75

**DESK\_Planet\_1P18080**  
180x80x75




**DESK\_Planet\_2P120140**  
120x140x75

**DESK\_Planet\_2P140140**  
140x140x75

**DESK\_Planet\_2P140160**  
140x160x75

**DESK\_Planet\_2P160160**  
160x160x75

**DESK\_Planet\_2P180160**  
180x160x75



**DESK\_Planet\_4P240140**  
240x140x75

**DESK\_Planet\_4P280140**  
280x140x75

**DESK\_Planet\_4P280160**  
280x160x75

**DESK\_Planet\_4P320160**  
320x160x75

**DESK\_Planet\_4P360160**  
360x160x75

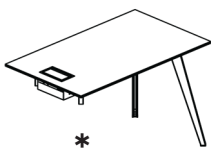


# DESIGNED BY MW DESIGN TEAM

Each Marwood product family is shaped with mobility, flexibility and smart assembly in mind—crafted to fit the layered needs of architectural projects.






## DIMENSIONS



**DESK\_Planet\_1P12070\_2Legs**  
120x70x75

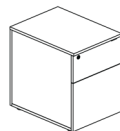
**DESK\_Planet\_1P14070\_2Legs**  
140x70x75



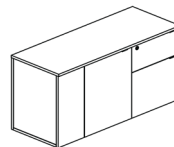
**DESK\_Planet\_1P14080\_2Legs**  
140x80x75

**DESK\_Planet\_1P16080\_2Legs**  
160x80x75

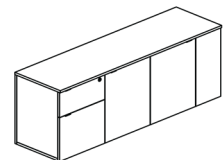
**DESK\_Planet\_1P18080\_2Legs**  
180x80x75



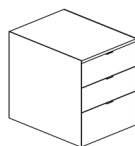
**Pedestal\_SLV\_4560H60**



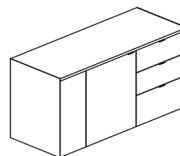
**Pedestal\_SLV\_45115H60**



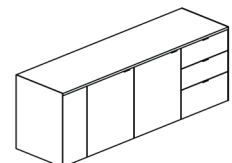
**Pedestal\_SLV\_45160H60**



**Pedestal\_TIN\_4560H60**



**Pedestal\_TIN\_45115H60**

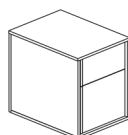


**Pedestal\_TIN\_45160H60**

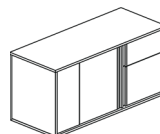
\* Note:  
2-leg and 3-leg configurations are designed to be used with a side cabinet.

We offer three distinct side cabinet designs in a range of sizes.

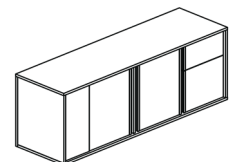
Please make sure to select your preferred cabinet type—according to your table size—when placing your order.



**Pedestal\_PRT\_4560H60**



**Pedestal\_PRT\_45115H60**



**Pedestal\_PRT\_45160H60**



Workstations

32

# DESIGNED BY MW DESIGN TEAM

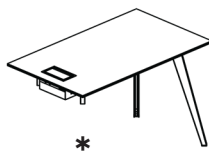
Each Marwood product family is shaped with mobility, flexibility and smart assembly in mind—crafted to fit the layered needs of architectural projects.



## DIMENSIONS



**DESK\_Planet\_M200100**  
200x100x75

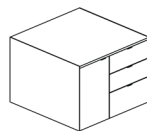
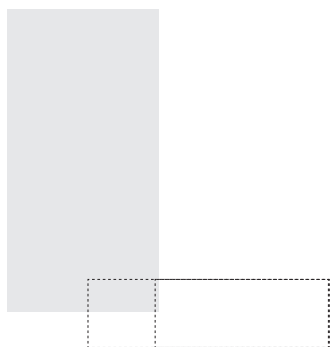



**DESK\_Planet\_M200100\_2Legs**  
200x100x75

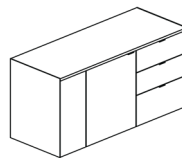
\* Note:  
2-leg and 3-leg configurations are designed to be used with a side cabinet.

We offer three distinct side cabinet designs in a range of sizes.

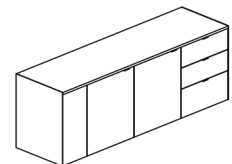
Please make sure to select your preferred cabinet type—according to your table size—when placing your order.



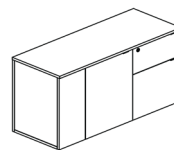
**Pedestal\_TIN\_8080H60**



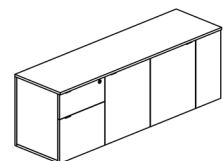
**Pedestal\_TIN\_45115H60**



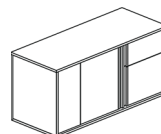
**Pedestal\_TIN\_45160H60**



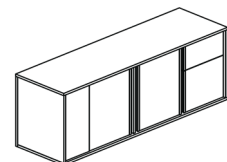
**Pedestal\_SLV\_45115H60**



**Pedestal\_SLV\_45160H60**



**Pedestal\_PRT\_45115H60**



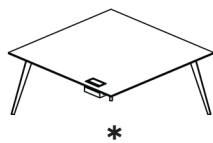
**Pedestal\_PRT\_45160H60**

# DESIGNED BY MW DESIGN TEAM

Each Marwood product family is shaped with mobility, flexibility and smart assembly in mind—crafted to fit the layered needs of architectural projects.



## DIMENSIONS



### DESK\_Planet\_M140140\_3Legs

140x140x75

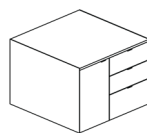
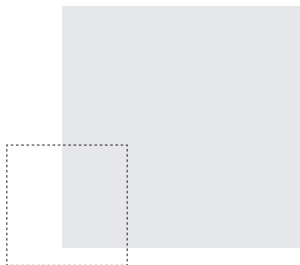
### DESK\_Planet\_M160160\_3Legs

160x160x75

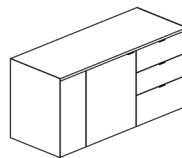
\* Note:  
2-leg and 3-leg configurations are designed to be used with a side cabinet.

We offer three distinct side cabinet designs in a range of sizes.

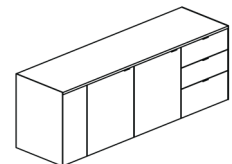
Please make sure to select your preferred cabinet type —according to your table size —when placing your order.



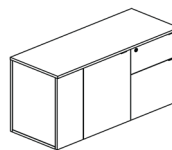
Pedestal\_TIN\_8080H60



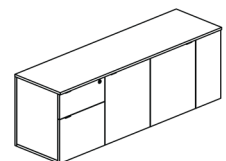
Pedestal\_TIN\_45115H60



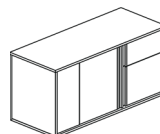
Pedestal\_TIN\_45160H60



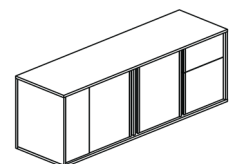
Pedestal\_SLV\_45115H60




Pedestal\_SLV\_45160H60



Pedestal\_PRT\_45115H60



Pedestal\_PRT\_45160H60

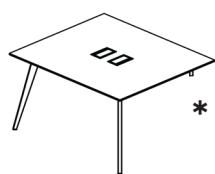


# DESIGNED BY MW DESIGN TEAM

Each Marwood product family is shaped with mobility, flexibility and smart assembly in mind—crafted to fit the layered needs of architectural projects.



## DIMENSIONS

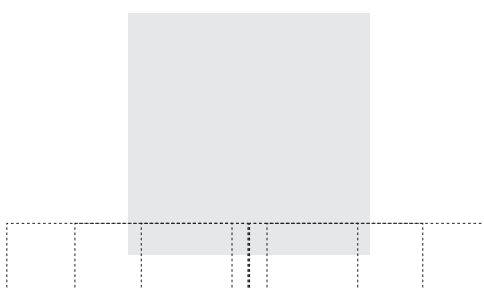


**DESK\_Planet\_2P120140\_2Legs**

120x140x75

**DESK\_Planet\_2P140140\_2Legs**

140x140x75



**DESK\_Planet\_2P140160\_2Legs**

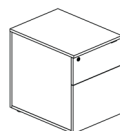
140x160x75

**DESK\_Planet\_2P160160\_2Legs**

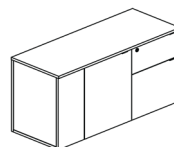
160x160x75

**DESK\_Planet\_2P180160\_2Legs**

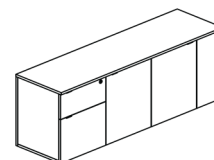
180x160x75



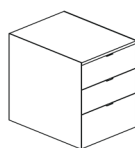
**Pedestal\_SLV\_4560H60**



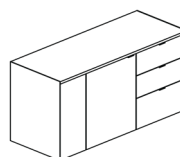
**Pedestal\_SLV\_45115H60**



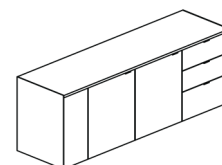
**Pedestal\_SLV\_45160H60**



**Pedestal\_TIN\_4560H60**



**Pedestal\_TIN\_45115H60**

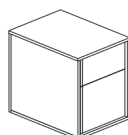


**Pedestal\_TIN\_45160H60**

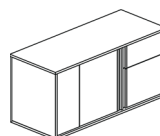
\* Note:  
2-leg and 3-leg configurations are designed to be used with a side cabinet.

We offer three distinct side cabinet designs in a range of sizes.

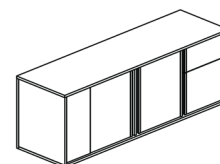
Please make sure to select your preferred cabinet type —according to your table size —when placing your order.



**Pedestal\_PRT\_4560H60**



**Pedestal\_PRT\_45115H60**



**Pedestal\_PRT\_45160H60**

C A G E



## CAGE

Cage Table is the ultimate adaptable work surface for contemporary spaces. From mobile desks to high workshop tables, its modular design allows it to fit seamlessly into any environment.

With 13 different metal color options and additional shelving features, you can design a workspace that's both functional and visually striking.


Whether in a home office or a dynamic workspace, Cage Table transforms spaces with ease.

# DESIGNED BY MUSTAFA TIMUR

Each Marwood product family is shaped with mobility, flexibility and smart assembly in mind—crafted to fit the layered needs of architectural projects.



## DIMENSIONS



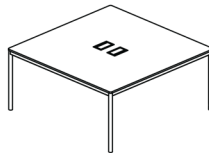
**Desk\_Cage\_1P12070**  
120x70x75

**Desk\_Cage\_1P14070**  
140x70x75

**Desk\_Cage\_1P14080**  
140x80x75

**Desk\_Cage\_1P16080**  
160x80x75

**Desk\_Cage\_1P18080**  
180x80x75




**DESK\_Cage\_2P120140**  
120x140x75

**DESK\_Cage\_2P140140**  
140x140x75

**DESK\_Cage\_2P180160**  
180x140x75

**DESK\_Cage\_2P160140**  
160x140x75



**Desk\_Cage\_4P240140**  
240x140x75

**Desk\_Cage\_4P280140**  
280x140x75

**Desk\_Cage\_4P320140**  
320x140x75

**Desk\_Cage\_4P360140**  
360x140x75

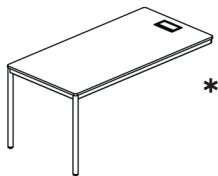


# DESIGNED BY MUSTAFA TİMUR

Each Marwood product family is shaped with mobility, flexibility and smart assembly in mind—crafted to fit the layered needs of architectural projects.






## DIMENSIONS



**Desk\_Cage\_1P12070\_2legs**  
120x70x75

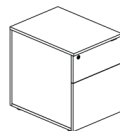
**Desk\_Cage\_1P14070\_2legs**  
140x70x75



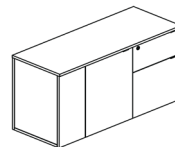
**Desk\_Cage\_1P14080\_2legs**  
140x80x75

**Desk\_Cage\_1P16080\_2legs**  
160x80x75

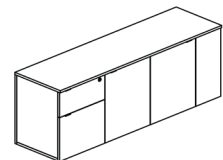
**Desk\_Cage\_1P18080\_2legs**  
180x80x75



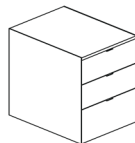
**Pedestal\_SLV\_4560H60**



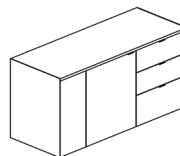
**Pedestal\_SLV\_45115H60**



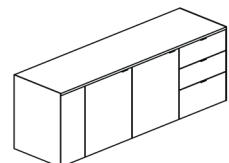
**Pedestal\_SLV\_45160H60**



**Pedestal\_TIN\_4560H60**



**Pedestal\_TIN\_45115H60**

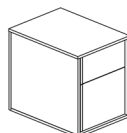


**Pedestal\_TIN\_45160H60**

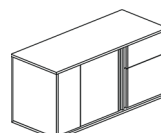
\* Note:  
2-leg and 3-leg configurations are designed to be used with a side cabinet.

We offer three distinct side cabinet designs in a range of sizes.

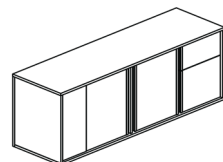
Please make sure to select your preferred cabinet type —according to your table size —when placing your order.



**Pedestal\_PRT\_4560H60**



**Pedestal\_PRT\_45115H60**



**Pedestal\_PRT\_45160H60**



Workstations


39

# DESIGNED BY MUSTAFA TIMUR


Each Marwood product family is shaped with mobility, flexibility and smart assembly in mind—crafted to fit the layered needs of architectural projects.



## DIMENSIONS



**Desk\_Cage\_M200100**  
200x100x75

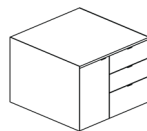
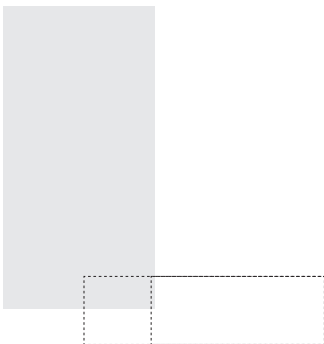



**Desk\_Cage\_M200100\_2legs**  
200x100x75

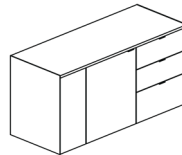
\* Note:  
2-leg and 3-leg configurations are designed to be used with a side cabinet.

We offer three distinct side cabinet designs in a range of sizes.

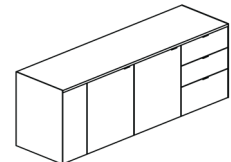
Please make sure to select your preferred cabinet type—according to your table size—when placing your order.



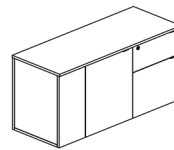
**Pedestal\_TIN\_8080H60**



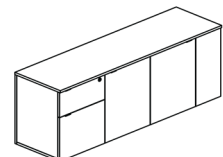
**Pedestal\_TIN\_45115H60**



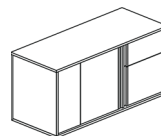
**Pedestal\_TIN\_45160H60**



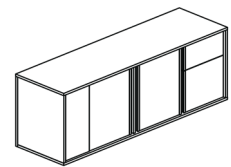
**Pedestal\_SLV\_45115H60**



**Pedestal\_SLV\_45160H60**



**Pedestal\_PRT\_45115H60**



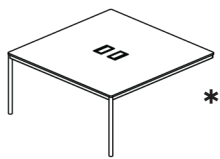
**Pedestal\_PRT\_45160H60**

# DESIGNED BY MUSTAFA TİMUR

Each Marwood product family is shaped with mobility, flexibility and smart assembly in mind—crafted to fit the layered needs of architectural projects.

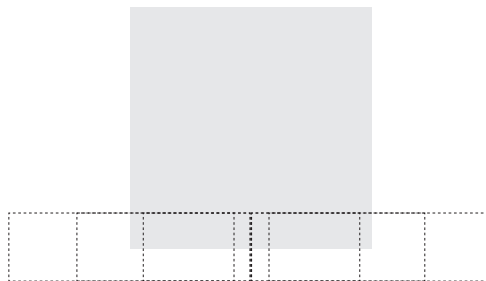


## DIMENSIONS



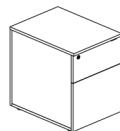
**DESK\_Cage\_2PI20140\_2legs**  
120x140x75

**DESK\_Cage\_2PI40140\_2legs**  
140x140x75

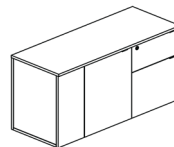


**DESK\_Cage\_2PI60140\_2legs**  
160x140x75

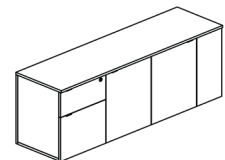
**DESK\_Cage\_2PI80160\_2legs**  
180x160x75



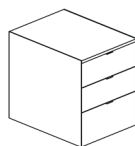
**Pedestal\_SLV\_4560H60**



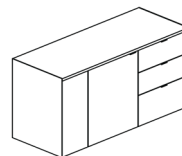
**Pedestal\_SLV\_45115H60**



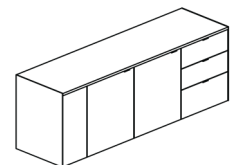
**Pedestal\_SLV\_45160H60**



**Pedestal\_TIN\_4560H60**



**Pedestal\_TIN\_45115H60**

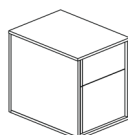


**Pedestal\_TIN\_45160H60**

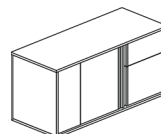
\* Note:  
2-leg and 3-leg configurations are designed to be used with a side cabinet.

We offer three distinct side cabinet designs in a range of sizes.

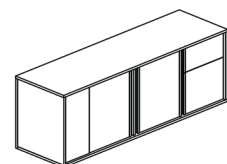
Please make sure to select your preferred cabinet type —according to your table size —when placing your order.



**Pedestal\_PRT\_4560H60**



**Pedestal\_PRT\_45115H60**



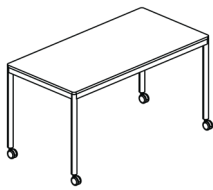
**Pedestal\_PRT\_45160H60**

# DESIGNED BY MUSTAFA TİMUR

Each Marwood product family is shaped with mobility, flexibility and smart assembly in mind—crafted to fit the layered needs of architectural projects.



## DIMENSIONS



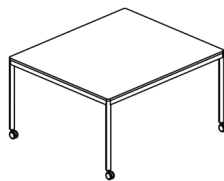
**Desk\_Cage\_S12070M**  
120x70x75

**Desk\_Cage\_S14070M**  
140x70x75

**Desk\_Cage\_S14080M**  
140x80x75

**Desk\_Cage\_S16080M**  
160x80x75

**Desk\_Cage\_S18080M**  
180x80x75



**Desk\_Cage\_TW120140M**  
120x140x75

**Desk\_Cage\_TW140140M**  
140x140x75

**Desk\_Cage\_TW160140M**  
160x140x75

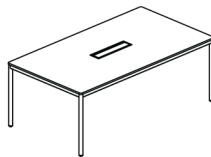
**Desk\_Cage\_TW180140M**  
180x140x75

# DESIGNED BY MUSTAFA TİMUR


Each Marwood product family is shaped with mobility, flexibility and smart assembly in mind—crafted to fit the layered needs of architectural projects.



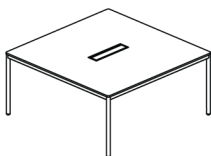
## DIMENSIONS



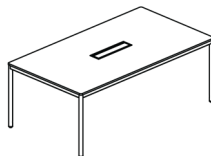
**Desk\_Cage\_T180110**  
180x110x75




**Desk\_Cage\_T200110**  
200x110x75




**Desk\_Cage\_T140140**  
140x140x75




**Desk\_Cage\_T220110**  
220x110x75



**Desk\_Cage\_T240110**  
240x110x75



**Desk\_Cage\_T280120**  
280x120x75



**Desk\_Cage\_T320120**  
320x120x75



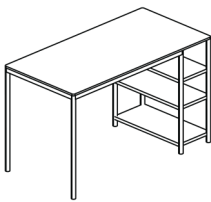
Workstations

# DESIGNED BY MUSTAFA TİMUR

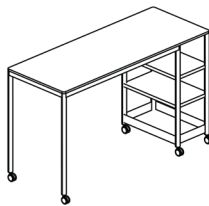
Each Marwood product family is shaped with mobility, flexibility and smart assembly in mind—crafted to fit the layered needs of architectural projects.



## DIMENSIONS



**Desk\_Cage\_Atelier18070**  
180x70x107,5



**Desk\_Cage\_Atelier18070M**  
180x70x107,5

**Desk\_Cage\_Atelier18090**  
180x90x107,5

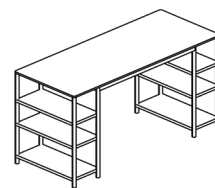
**Desk\_Cage\_Atelier18090M**  
180x90x107,5

**Desk\_Cage\_Atelier20090**  
200x90x107,5

**Desk\_Cage\_Atelier20090M**  
200x90x107,5

**Desk\_Cage\_Atelier22090**  
220x90x107,5

**Desk\_Cage\_Atelier22090M**  
220x90x107,5



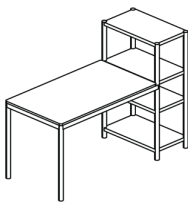
**Desk\_Cage\_Atelier22090S2**  
220x90x107,5

# DESIGNED BY MUSTAFA TİMUR

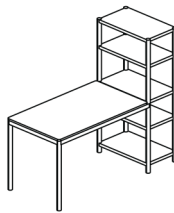
Each Marwood product family is shaped with mobility, flexibility and smart assembly in mind—crafted to fit the layered needs of architectural projects.



## DIMENSIONS



**Desk\_Cage\_SWS16070H112**  
160x70x112



**Desk\_Cage\_SWS16070H140**  
160x70x140

**Desk\_Cage\_SWP18080H112**  
180x80x112

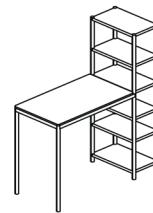
**Desk\_Cage\_SWS18080H140**  
180x80x140

**Desk\_Cage\_SWP20080H112**  
200x80x112

**Desk\_Cage\_SWS20080H140**  
200x80x140



**Desk\_CageBar\_SWS16070H140**  
60x70x140



**Desk\_CageBar\_SWS16070H177**  
160x70x177

**Desk\_CageBar\_SWS18080H140**  
180x80x140

**Desk\_CageBar\_SWS18080H177**  
180x80x177

**Desk\_CageBar\_SWS20080H140**  
200x80x140

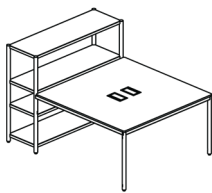
**Desk\_CageBar\_SWS20080H177**  
200x80x177

# DESIGNED BY MUSTAFA TIMUR

Each Marwood product family is shaped with mobility, flexibility and smart assembly in mind—crafted to fit the layered needs of architectural projects.



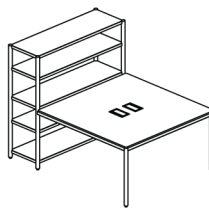
## DIMENSIONS



**Desk\_Cage\_TW160140SSH112**  
160x140x112

**Desk\_Cage\_TW180140SSH112**  
180x140x112

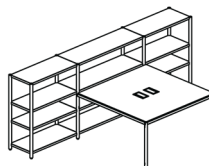
**Desk\_Cage\_TW200140SSH112**  
200x140x112



**Desk\_Cage\_TW160140SSH140**  
160x140x140

**Desk\_Cage\_TW180140SSH140**  
180x140x140

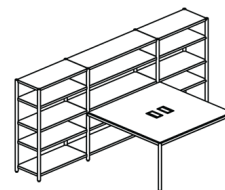
**Desk\_Cage\_TW200140SSH140**  
200x140x140



**Desk\_Cage\_TW160340SSH112**  
160x340x112

**Desk\_Cage\_TW180340SSH112**  
180x340x112

**Desk\_Cage\_TW200340SSH112**  
200x340x112



**Desk\_Cage\_TW160340SSH140**  
160x340x140

**Desk\_Cage\_TW180340SSH140**  
180x340x140

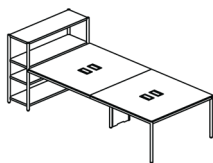
**Desk\_Cage\_TW200340SSH140**  
200x340x140

# DESIGNED BY MUSTAFA TIMUR

Each Marwood product family is shaped with mobility, flexibility and smart assembly in mind—crafted to fit the layered needs of architectural projects.



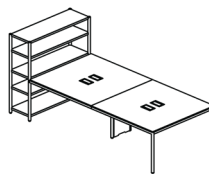
## DIMENSIONS



**Desk\_Cage\_TW320140SSH112**  
320x140x112

**Desk\_Cage\_TW360140SSH112**  
360x140x112

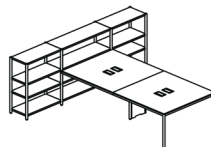
**Desk\_Cage\_TW280140SSH112**  
280x140x112



**Desk\_Cage\_TW280140SSH140**  
280x140x140

**Desk\_Cage\_TW320140SSH140**  
320x140x140

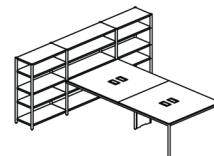
**Desk\_Cage\_TW360140SSH140**  
360x140x140



**Desk\_Cage\_TW280340SSH112**  
280x340x112

**Desk\_Cage\_TW320340SSH112**  
320x340x112

**Desk\_Cage\_TW360340SSH112**  
360x340x112



**Desk\_Cage\_TW280340SSH140**  
280x340x140

**Desk\_Cage\_TW320340SSH140**  
320x340x140


**Desk\_Cage\_TW360340SSH140**  
360x340x140

# DESIGNED BY MUSTAFA TİMUR

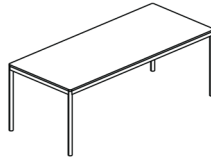
Each Marwood product family is shaped with mobility, flexibility and smart assembly in mind—crafted to fit the layered needs of architectural projects.



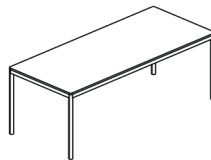
## DIMENSIONS



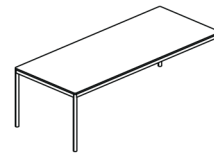
**Desk\_Cage\_C120100**  
120x100x75



**Desk\_Cage\_C140100**  
140x100x75



**Desk\_Cage\_C160100**  
160x100x75



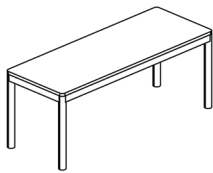
**Desk\_Cage\_C180100**  
180x100x75

# DESIGNED BY MUSTAFA TİMUR

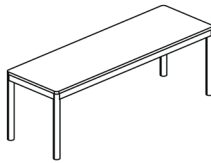
Each Marwood product family is shaped with mobility, flexibility and smart assembly in mind—crafted to fit the layered needs of architectural projects.



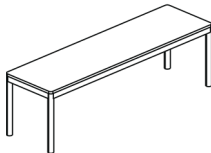
## DIMENSIONS



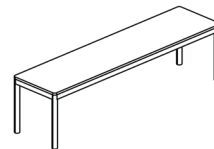
Seating\_Cage\_BNC12045H47  
120x45x47



Seating\_Cage\_BNC14045H47  
140x45x47



Seating\_Cage\_BNC16045H47  
160x45x47



Seating\_Cage\_BNC18045H47  
180x45x47

G E O



 G E O

Geo is a versatile workstation that combines style and functionality for modern offices. Its modular design allows easy customization to fit different team sizes and individual needs.

# DESIGNED BY MW DESIGN TEAM

Each Marwood product family is shaped with mobility, flexibility and smart assembly in mind—crafted to fit the layered needs of architectural projects.



## DIMENSIONS



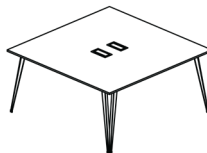
**DESK\_Geo\_1P12070**  
120x70x75

**DESK\_Geo\_1P14070**  
140x70x75

**DESK\_Geo\_1P14080**  
140x80x75

**DESK\_Geo\_1P16080**  
160x80x75

**DESK\_Geo\_1P18080**  
180x80x75




**DESK\_Geo\_2P120140**  
120x140x75

**DESK\_Geo\_2P140140**  
140x140x75

**DESK\_Geo\_2P140160**  
140x160x75

**DESK\_Geo\_2P160160**  
160x160x75

**DESK\_Geo\_2P180160**  
180x160x75



**DESK\_Geo\_4P240140**  
240x140x75

**DESK\_Geo\_4P280140**  
280x140x75

**DESK\_Geo\_4P280160**  
280x160x75

**DESK\_Geo\_4P320160**  
320x160x75

**DESK\_Geo\_4P360160**  
360x160x75

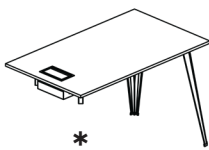


# DESIGNED BY MW DESIGN TEAM

Each Marwood product family is shaped with mobility, flexibility and smart assembly in mind—crafted to fit the layered needs of architectural projects.






## DIMENSIONS



**DESK\_Geo\_1P12070\_2Legs**  
120x70x75

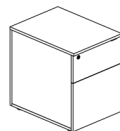
**DESK\_Geo\_1P14070\_2Legs**  
140x70x75



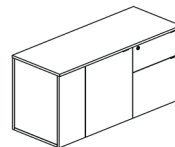
**DESK\_Geo\_1P14080\_2Legs**  
140x80x75

**DESK\_Geo\_1P16080\_2Legs**  
160x80x75

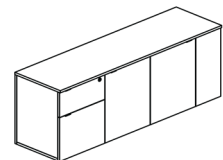
**DESK\_Geo\_1P18080\_2Legs**  
180x80x75



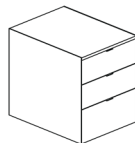
**Pedestal\_SLV\_4560H60**



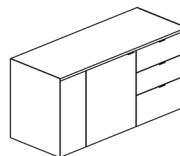
**Pedestal\_SLV\_45115H60**



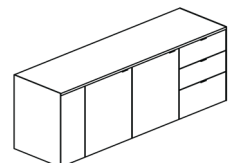
**Pedestal\_SLV\_45160H60**



**Pedestal\_TIN\_4560H60**



**Pedestal\_TIN\_45115H60**

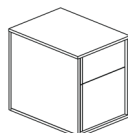


**Pedestal\_TIN\_45160H60**

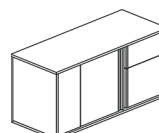
\* Note:  
2-leg and 3-leg configurations are designed to be used with a side cabinet.

We offer three distinct side cabinet designs in a range of sizes.

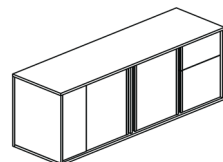
Please make sure to select your preferred cabinet type —according to your table size —when placing your order.



**Pedestal\_PRT\_4560H60**



**Pedestal\_PRT\_45115H60**



**Pedestal\_PRT\_45160H60**

# DESIGNED BY MW DESIGN TEAM

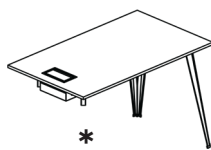
Each Marwood product family is shaped with mobility, flexibility and smart assembly in mind—crafted to fit the layered needs of architectural projects.



## DIMENSIONS



**DESK\_Geo\_M200100**  
200x100x75

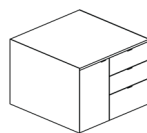
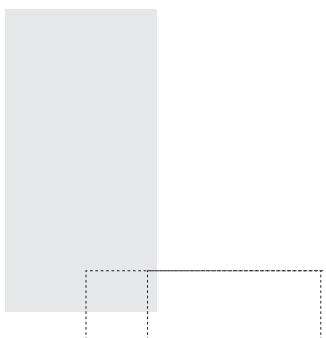


**DESK\_Geo\_M200100\_2Legs**  
200x100x75

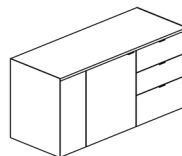
\* Note:  
2-leg and 3-leg configurations are designed to be used with a side cabinet.

We offer three distinct side cabinet designs in a range of sizes.

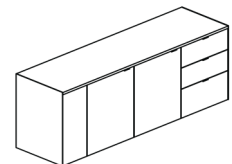
Please make sure to select your preferred cabinet type—according to your table size—when placing your order.



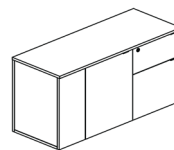
**Pedestal\_TIN\_8080H60**



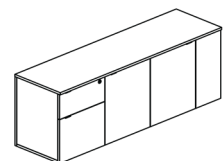
**Pedestal\_TIN\_45115H60**



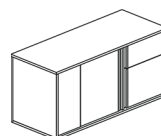
**Pedestal\_TIN\_45160H60**



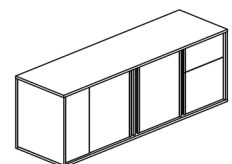
**Pedestal\_SLV\_45115H60**



**Pedestal\_SLV\_45160H60**



**Pedestal\_PRT\_45115H60**



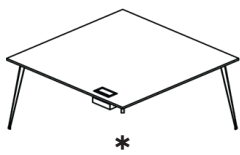
**Pedestal\_PRT\_45160H60**

# DESIGNED BY MW DESIGN TEAM

Each Marwood product family is shaped with mobility, flexibility and smart assembly in mind—crafted to fit the layered needs of architectural projects.



## DIMENSIONS



### DESK\_Geo\_M140140\_3Legs

140x140x75

### DESK\_Geo\_M160160\_3Legs

160x160x75

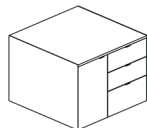

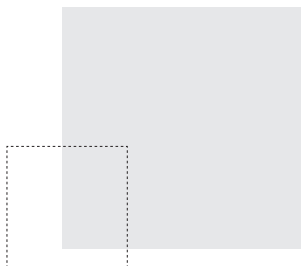
### DESK\_Geo\_M200100\_3Legs

200x100x75

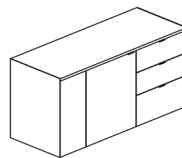
\* Note:  
2-leg and 3-leg configurations are designed to be used with a side cabinet.

We offer three distinct side cabinet designs in a range of sizes.

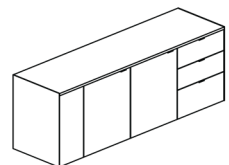
Please make sure to select your preferred cabinet type —according to your table size —when placing your order.



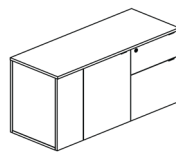
Pedestal\_TIN\_8080H60



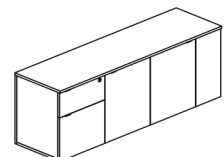
Pedestal\_TIN\_45115H60



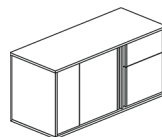
Pedestal\_TIN\_45160H60



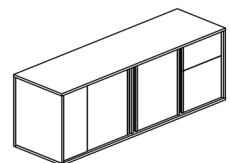
Pedestal\_SLV\_45115H60



Pedestal\_SLV\_45160H60



Pedestal\_PRT\_45115H60



Pedestal\_PRT\_45160H60



Workstations

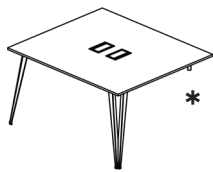
55

# DESIGNED BY MW DESIGN TEAM

Each Marwood product family is shaped with mobility, flexibility and smart assembly in mind—crafted to fit the layered needs of architectural projects.

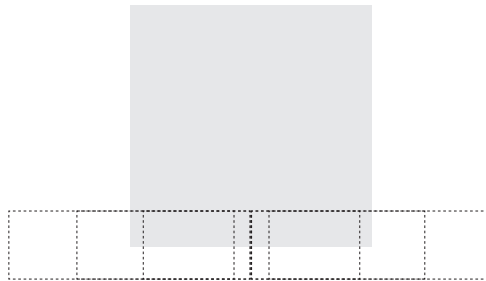


## DIMENSIONS



**DESK\_Geo\_2P120140\_2Legs**  
120x140x75

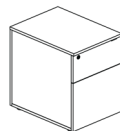
**DESK\_Geo\_2P140140\_2Legs**  
140x140x75



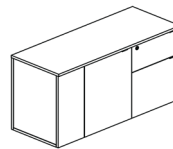
**DESK\_Geo\_2P140160\_2Legs**  
140x160x75

**DESK\_Geo\_2P160160\_2Legs**  
160x160x75

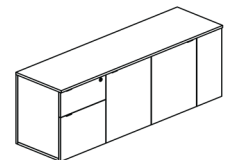
**DESK\_Geo\_2P180160\_2Legs**  
180x160x75



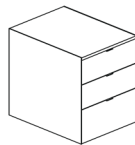
**Pedestal\_SLV\_4560H60**



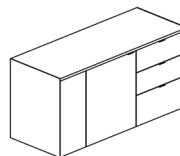
**Pedestal\_SLV\_45115H60**



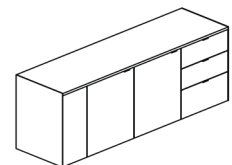
**Pedestal\_SLV\_45160H60**



**Pedestal\_TIN\_4560H60**



**Pedestal\_TIN\_45115H60**

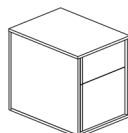


**Pedestal\_TIN\_45160H60**

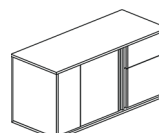
\* Note:  
2-leg and 3-leg configurations are designed to be used with a side cabinet.

We offer three distinct side cabinet designs in a range of sizes.

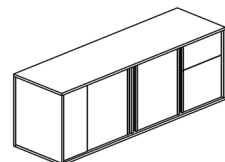
Please make sure to select your preferred cabinet type—according to your table size—when placing your order.



**Pedestal\_PRT\_4560H60**



**Pedestal\_PRT\_45115H60**



**Pedestal\_PRT\_45160H60**



Workstations

56

STEEL



## STEEL

Steel is an innovative desk system combining spine and worktop functions, ideal for collaborative open office layouts.

Its modular design adapts to diverse team needs, promoting productivity and unity.

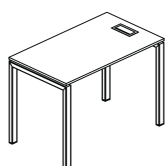
With a sturdy structure and flexible configurations, it's perfect for dynamic and evolving workspaces.

# DESIGNED BY MW DESIGN TEAM

Each Marwood product family is shaped with mobility, flexibility and smart assembly in mind—crafted to fit the layered needs of architectural projects.



## DIMENSIONS



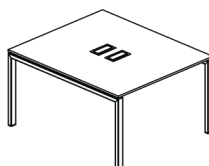
**DESK\_Steel\_1P12070**  
120x70x75

**DESK\_Steel\_1P14070**  
140x70x75

**DESK\_Steel\_1P14080**  
140x80x75

**DESK\_Steel\_1P16080**  
160x80x75

**DESK\_Steel\_1P18080**  
180x80x75




**DESK\_Steel\_2P120140**  
120x140x75

**DESK\_Steel\_2P140140**  
140x140x75

**DESK\_Steel\_2P140160**  
140x160x75

**DESK\_Steel\_2P160160**  
160x160x75

**DESK\_Steel\_2P180160**  
180x160x75



**DESK\_Steel\_4P240140**  
240x140x75

**DESK\_Steel\_4P280140**  
280x140x75

**DESK\_Steel\_4P280160**  
280x160x75

**DESK\_Steel\_4P320160**  
320x160x75

**DESK\_Steel\_4P360160**  
360x160x75

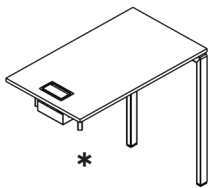


# DESIGNED BY MW DESIGN TEAM

Each Marwood product family is shaped with mobility, flexibility and smart assembly in mind—crafted to fit the layered needs of architectural projects.




## DIMENSIONS




**DESK\_Steel\_IP12070\_2Legs**  
120x70x75

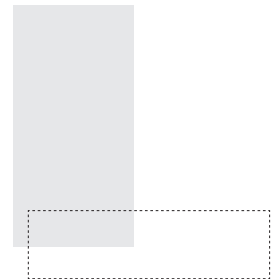
**DESK\_Steel\_IP14070\_2Legs**  
140x70x75



**Pedestal\_SLV\_4560H60**



**Pedestal\_SLV\_45115H60**

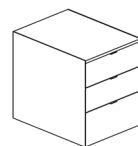
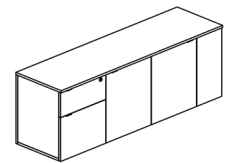
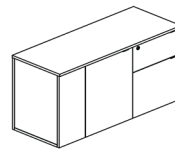
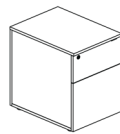


**Pedestal\_SLV\_45160H60**

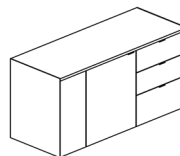
**DESK\_Steel\_IP14080\_2Legs**  
140x80x75

**DESK\_Steel\_IP16080\_2Legs**  
160x80x75

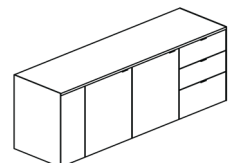
**DESK\_Steel\_IP18080\_2Legs**  
180x80x75



**Pedestal\_TIN\_4560H60**



**Pedestal\_TIN\_45115H60**

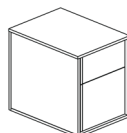


**Pedestal\_TIN\_45160H60**

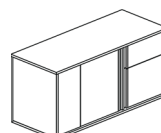
\* Note:  
2-leg and 3-leg configurations are  
designed to be used with a side  
cabinet.

We offer three distinct side cabinet  
designs in a range of sizes.

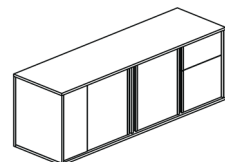
Please make sure to select  
your preferred cabinet type  
—according to your table size  
—when placing your order.



**Pedestal\_PRT\_4560H60**



**Pedestal\_PRT\_45115H60**



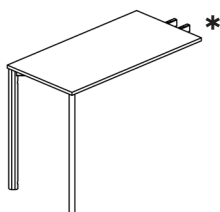
**Pedestal\_PRT\_45160H60**

# DESIGNED BY MW DESIGN TEAM

Each Marwood product family is shaped with mobility, flexibility and smart assembly in mind—crafted to fit the layered needs of architectural projects.






## DIMENSIONS



**DESK\_Steel\_EXT10050**  
100x50x75

\* Note:  
Extension Module for L-Shaped Configurations

A single-size extension module is compatible with all desk types for L-shaped setups. When placing your order, please indicate which desk model the extension will be paired with, to ensure proper configuration.

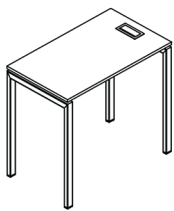


# DESIGNED BY MW DESIGN TEAM

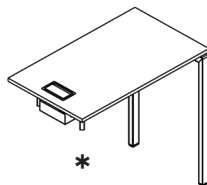
Each Marwood product family is shaped with mobility, flexibility and smart assembly in mind—crafted to fit the layered needs of architectural projects.



## DIMENSIONS



**DESK\_Steel\_M200100**  
200x100x75

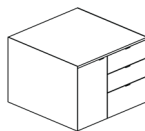
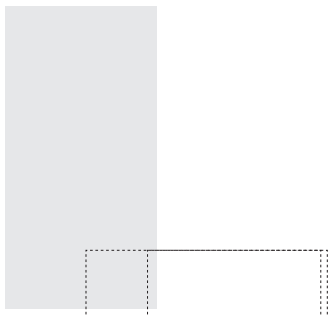



**DESK\_Steel\_M200100\_2Legs**  
200x100x75

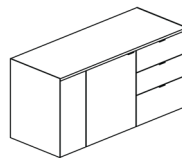
\* Note:  
2-leg and 3-leg configurations are designed to be used with a side cabinet.

We offer three distinct side cabinet designs in a range of sizes.

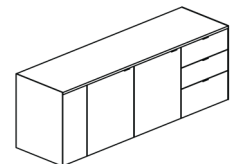
Please make sure to select your preferred cabinet type—according to your table size—when placing your order.



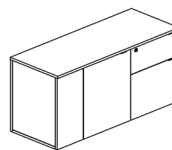
**Pedestal\_TIN\_8080H60**



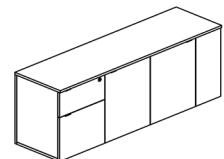
**Pedestal\_TIN\_45115H60**



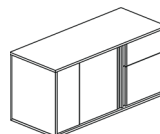
**Pedestal\_TIN\_45160H60**



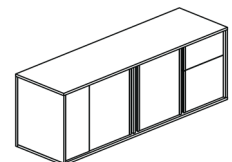
**Pedestal\_SLV\_45115H60**



**Pedestal\_SLV\_45160H60**



**Pedestal\_PRT\_45115H60**



**Pedestal\_PRT\_45160H60**




# DESIGNED BY MW DESIGN TEAM

Each Marwood product family is shaped with mobility, flexibility and smart assembly in mind—crafted to fit the layered needs of architectural projects.



## DIMENSIONS

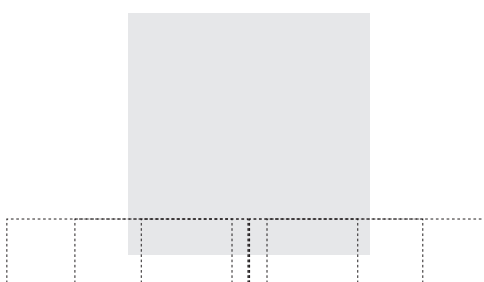


**DESK\_Steel\_2P120140\_2Legs**

120x140x75

**DESK\_Steel\_2P140140\_2Legs**

140x140x75



**DESK\_Steel\_2P140160\_2Legs**

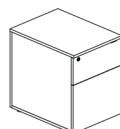
140x160x75

**DESK\_Steel\_2P160160\_2Legs**

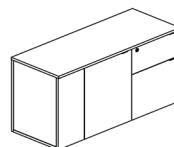
160x160x75

**DESK\_Steel\_2P180160\_2Legs**

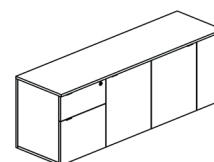
180x160x75



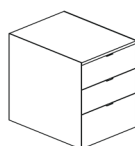
**Pedestal\_SLV\_4560H60**



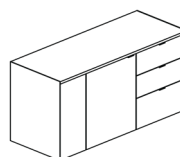
**Pedestal\_SLV\_45115H60**



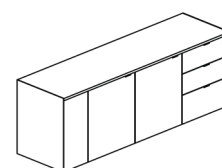
**Pedestal\_SLV\_45160H60**



**Pedestal\_TIN\_4560H60**



**Pedestal\_TIN\_45115H60**

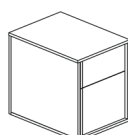


**Pedestal\_TIN\_45160H60**

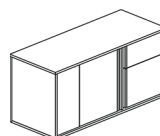
\* Note:  
2-leg and 3-leg configurations are designed to be used with a side cabinet.

We offer three distinct side cabinet designs in a range of sizes.

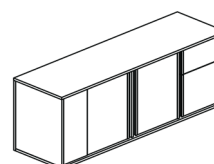
Please make sure to select your preferred cabinet type —according to your table size —when placing your order.



**Pedestal\_PRT\_4560H60**



**Pedestal\_PRT\_45115H60**




**Pedestal\_PRT\_45160H60**

## DESIGNED BY MW DESIGN TEAM


Each Marwood product family is shaped with mobility, flexibility and smart assembly in mind—crafted to fit the layered needs of architectural projects.




### DIMENSIONS



**DESK\_Steel\_T140140**  
140x140x75



**DESK\_Steel\_T160160**  
160x160x75



**DESK\_Steel\_T180110**  
180x110x75



Workstations

64

SLIDE



## SLIDE

Slide is a sleek and durable workstation designed for modern offices. Its innovative cable management system ensures a tidy and efficient workspace.

# DESIGNED BY MW DESIGN TEAM

Each Marwood product family is shaped with mobility, flexibility and smart assembly in mind—crafted to fit the layered needs of architectural projects.

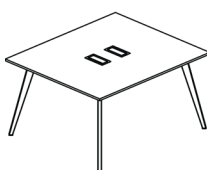


## DIMENSIONS




**DESK\_Slide\_1P12070**  
120x70x75

**DESK\_Slide\_1P14070**  
140x70x75



**DESK\_Slide\_2P120140**  
120x140x75

**DESK\_Slide\_2P140140**  
140x140x75



**DESK\_Slide\_4P240140**  
240x140x75

**DESK\_Slide\_4P280140**  
280x140x75

**DESK\_Slide\_1P14080**  
140x80x75

**DESK\_Slide\_1P16080**  
160x80x75

**DESK\_Slide\_1P18080**  
180x80x75

**DESK\_Slide\_2P140160**  
140x160x75

**DESK\_Slide\_2P160160**  
160x160x75

**DESK\_Slide\_2P180160**  
180x160x75

**DESK\_Slide\_4P280160**  
280x160x75

**DESK\_Slide\_4P320160**  
320x160x75


**DESK\_Slide\_4P360160**  
360x160x75

# DESIGNED BY MW DESIGN TEAM

Each Marwood product family is shaped with mobility, flexibility and smart assembly in mind—crafted to fit the layered needs of architectural projects.






## DIMENSIONS



**DESK\_Slide\_1P12070\_2Legs**  
120x70x75

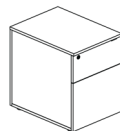
**DESK\_Slide\_1P14070\_2Legs**  
140x70x75



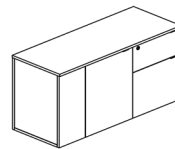
**DESK\_Slide\_1P14080\_2Legs**  
140x80x75

**DESK\_Slide\_1P16080\_2Legs**  
160x80x75

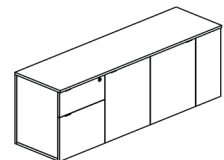
**DESK\_Slide\_1P18080\_2Legs**  
180x80x75



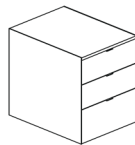
**Pedestal\_SLV\_4560H60**



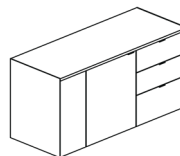
**Pedestal\_SLV\_45115H60**



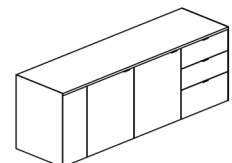
**Pedestal\_SLV\_45160H60**



**Pedestal\_TIN\_4560H60**



**Pedestal\_TIN\_45115H60**

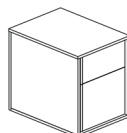


**Pedestal\_TIN\_45160H60**

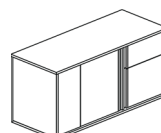
\* Note:  
2-leg and 3-leg configurations are designed to be used with a side cabinet.

We offer three distinct side cabinet designs in a range of sizes.

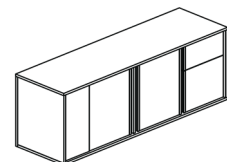
Please make sure to select your preferred cabinet type —according to your table size —when placing your order.



**Pedestal\_PRT\_4560H60**



**Pedestal\_PRT\_45115H60**



**Pedestal\_PRT\_45160H60**



Workstations

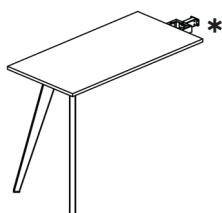
68

# DESIGNED BY MW DESIGN TEAM

Each Marwood product family is shaped with mobility, flexibility and smart assembly in mind—crafted to fit the layered needs of architectural projects.






## DIMENSIONS



**DESK\_Slide\_EXT10050**  
100x50x75

\* Note:  
Extension Module for L-Shaped Configurations

A single-size extension module is compatible with all desk types for L-shaped setups. When placing your order, please indicate which desk model the extension will be paired with, to ensure proper configuration.




# DESIGNED BY MW DESIGN TEAM

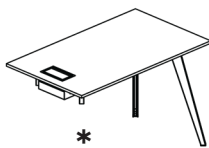
Each Marwood product family is shaped with mobility, flexibility and smart assembly in mind—crafted to fit the layered needs of architectural projects.



## DIMENSIONS



**DESK\_Slide\_M200100**  
200x100x75

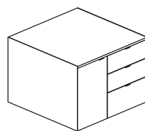
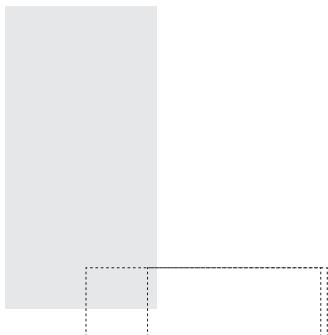



**DESK\_Slide\_M200100\_2Legs**  
200x100x75

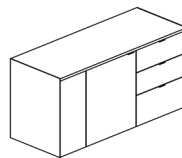
\* Note:  
2-leg and 3-leg configurations are designed to be used with a side cabinet.

We offer three distinct side cabinet designs in a range of sizes.

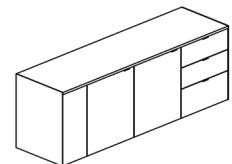
Please make sure to select your preferred cabinet type—according to your table size—when placing your order.



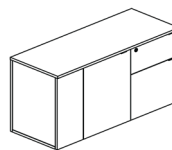
**Pedestal\_TIN\_8080H60**



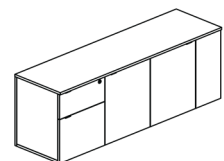
**Pedestal\_TIN\_45115H60**



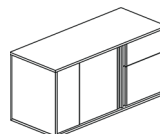
**Pedestal\_TIN\_45160H60**



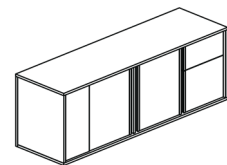
**Pedestal\_SLV\_45115H60**



**Pedestal\_SLV\_45160H60**



**Pedestal\_PRT\_45115H60**



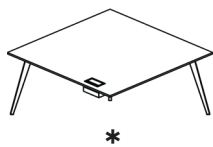
**Pedestal\_PRT\_45160H60**

# DESIGNED BY MW DESIGN TEAM

Each Marwood product family is shaped with mobility, flexibility and smart assembly in mind—crafted to fit the layered needs of architectural projects.



## DIMENSIONS



### DESK\_Slide\_M160160\_3Legs

160x160x75

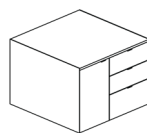

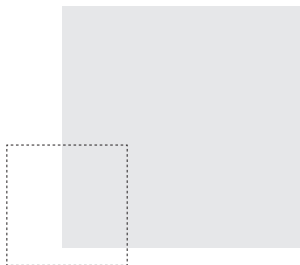
### DESK\_Slide\_M200100\_3Legs

200x100x75

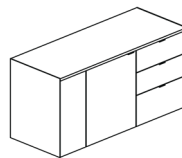
\* Note:  
2-leg and 3-leg configurations are designed to be used with a side cabinet.

We offer three distinct side cabinet designs in a range of sizes.

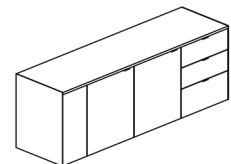
Please make sure to select your preferred cabinet type —according to your table size —when placing your order.



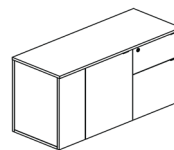
Pedestal\_TIN\_8080H60



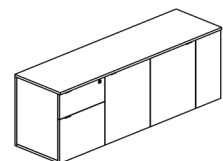
Pedestal\_TIN\_45115H60



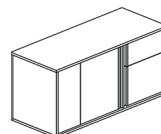
Pedestal\_TIN\_45160H60



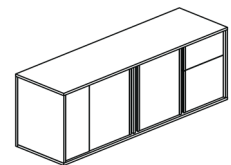
Pedestal\_SLV\_45115H60



Pedestal\_SLV\_45160H60



Pedestal\_PRT\_45115H60



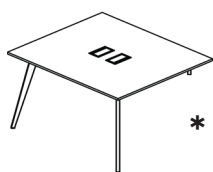
Pedestal\_PRT\_45160H60

# DESIGNED BY MW DESIGN TEAM

Each Marwood product family is shaped with mobility, flexibility and smart assembly in mind—crafted to fit the layered needs of architectural projects.



## DIMENSIONS

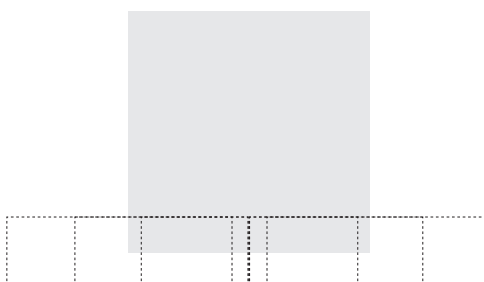


**DESK\_Slide\_2P120140\_2Legs**

120x140x75

**DESK\_Slide\_2P140140\_2Legs**

140x140x75



**DESK\_Slide\_2P140160\_2Legs**

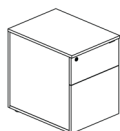
140x160x75

**DESK\_Slide\_2P160160\_2Legs**

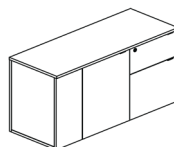
160x160x75

**DESK\_Slide\_2P180160\_2Legs**

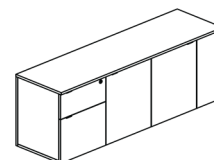
180x160x75



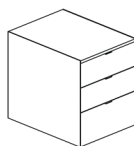
**Pedestal\_SLV\_4560H60**



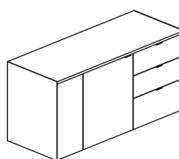
**Pedestal\_SLV\_45115H60**



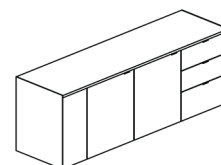
**Pedestal\_SLV\_45160H60**



**Pedestal\_TIN\_4560H60**



**Pedestal\_TIN\_45115H60**

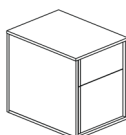


**Pedestal\_TIN\_45160H60**

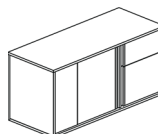
\* Note:  
2-leg and 3-leg configurations are designed to be used with a side cabinet.

We offer three distinct side cabinet designs in a range of sizes.

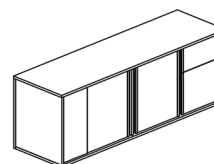
Please make sure to select your preferred cabinet type —according to your table size —when placing your order.



**Pedestal\_PRT\_4560H60**



**Pedestal\_PRT\_45115H60**



**Pedestal\_PRT\_45160H60**

P O L O



 **POLO**

Polo, with its modern and elegant design, blending aesthetics with functionality. Designed to meet dynamic business needs, it offers seamless integration of form and function.


With a wide range of finishes, Polo can be tailored to reflect your corporate identity.

# DESIGNED BY MW DESIGN TEAM

Each Marwood product family is shaped with mobility, flexibility and smart assembly in mind—crafted to fit the layered needs of architectural projects.



## DIMENSIONS



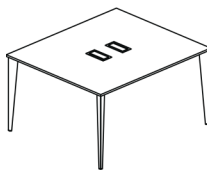
**DESK\_Polo\_1P12070**  
120x70x75

**DESK\_Polo\_1P14070**  
140x70x75

**DESK\_Polo\_1P14080**  
140x80x75

**DESK\_Polo\_1P16080**  
160x80x75

**DESK\_Polo\_1P18080**  
180x80x75




**DESK\_Polo\_2P120140**  
120x140x75

**DESK\_Polo\_2P140140**  
140x140x75

**DESK\_Polo\_2P140160**  
140x160x75

**DESK\_Polo\_2P160160**  
160x160x75

**DESK\_Polo\_2P180160**  
180x160x75



**DESK\_Polo\_4P240140**  
240x140x75

**DESK\_Polo\_4P280140**  
280x140x75

**DESK\_Polo\_4P280160**  
280x160x75

**DESK\_Polo\_4P320160**  
320x160x75

**DESK\_Polo\_4P360160**  
360x160x75



Workstations

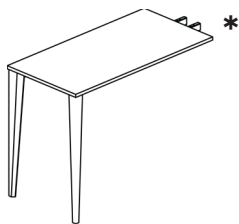
75

## DESIGNED BY MW DESIGN TEAM

Each Marwood product family is shaped with mobility, flexibility and smart assembly in mind—crafted to fit the layered needs of architectural projects.





### DIMENSIONS



**DESK\_Polo\_EXT10050**  
100x50x75

\* Note:  
Extension Module for L-Shaped Configurations

A single-size extension module is compatible with all desk types for L-shaped setups. When placing your order, please indicate which desk model the extension will be paired with, to ensure proper configuration.



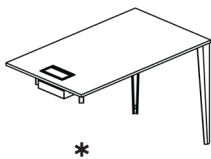
Workstations

# DESIGNED BY MW DESIGN TEAM

Each Marwood product family is shaped with mobility, flexibility and smart assembly in mind—crafted to fit the layered needs of architectural projects.






## DIMENSIONS



**DESK\_Polo\_1P12070\_2Legs**  
120x70x75

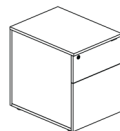
**DESK\_Polo\_1P14070\_2Legs**  
140x70x75



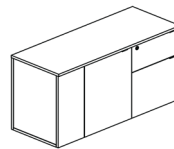
**DESK\_Polo\_1P14080\_2Legs**  
140x80x75

**DESK\_Polo\_1P16080\_2Legs**  
160x80x75

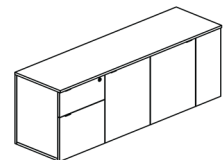
**DESK\_Polo\_1P18080\_2Legs**  
180x80x75



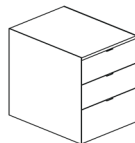
**Pedestal\_SLV\_4560H60**



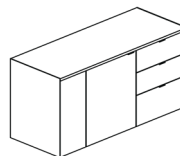
**Pedestal\_SLV\_45115H60**



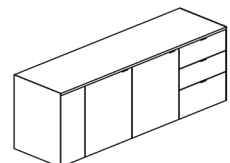
**Pedestal\_SLV\_45160H60**



**Pedestal\_TIN\_4560H60**



**Pedestal\_TIN\_45115H60**

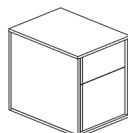


**Pedestal\_TIN\_45160H60**

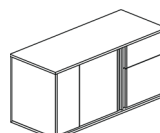
\* Note:  
2-leg and 3-leg configurations are designed to be used with a side cabinet.

We offer three distinct side cabinet designs in a range of sizes.

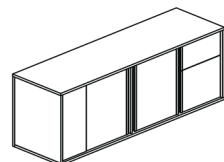
Please make sure to select your preferred cabinet type —according to your table size —when placing your order.



**Pedestal\_PRT\_4560H60**



**Pedestal\_PRT\_45115H60**




**Pedestal\_PRT\_45160H60**

# DESIGNED BY MW DESIGN TEAM


Each Marwood product family is shaped with mobility, flexibility and smart assembly in mind—crafted to fit the layered needs of architectural projects.



## DIMENSIONS



**DESK\_Polo\_M200100**  
200x100x75

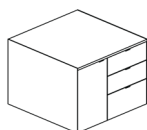
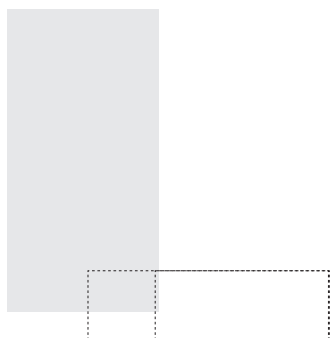


**DESK\_Polo\_M200100\_2Legs**  
200x100x75

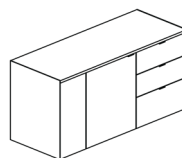
\* Note:  
2-leg and 3-leg configurations are designed to be used with a side cabinet.

We offer three distinct side cabinet designs in a range of sizes.

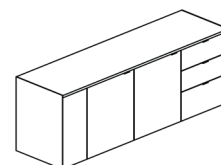
Please make sure to select your preferred cabinet type—according to your table size—when placing your order.



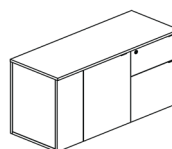
**Pedestal\_TIN\_8080H60**



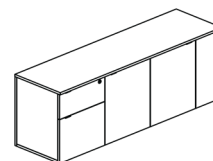
**Pedestal\_TIN\_45115H60**



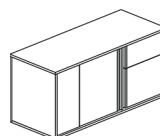
**Pedestal\_TIN\_45160H60**



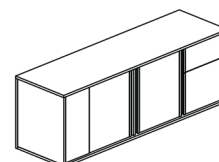
**Pedestal\_SLV\_45115H60**



**Pedestal\_SLV\_45160H60**



**Pedestal\_PRT\_45115H60**



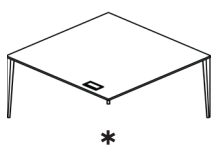
**Pedestal\_PRT\_45160H60**

# DESIGNED BY MW DESIGN TEAM

Each Marwood product family is shaped with mobility, flexibility and smart assembly in mind—crafted to fit the layered needs of architectural projects.



## DIMENSIONS



**DESK\_Polo\_M140140\_3Legs**

140x140x75

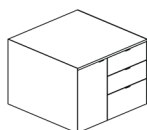

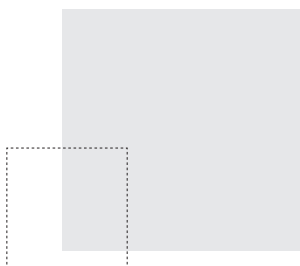
**DESK\_Polo\_M160160\_3Legs**

160x160x75

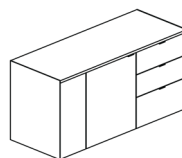
\* Note:  
2-leg and 3-leg configurations are designed to be used with a side cabinet.

We offer three distinct side cabinet designs in a range of sizes.

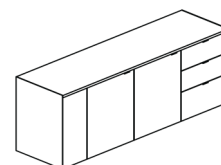
Please make sure to select your preferred cabinet type —according to your table size —when placing your order.



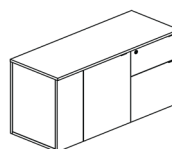
**Pedestal\_TIN\_8080H60**



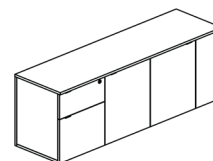
**Pedestal\_TIN\_45115H60**



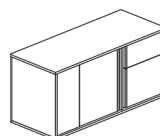
**Pedestal\_TIN\_45160H60**



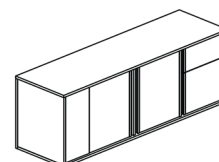
**Pedestal\_SLV\_45115H60**



**Pedestal\_SLV\_45160H60**



**Pedestal\_PRT\_45115H60**



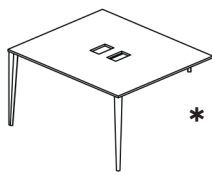
**Pedestal\_PRT\_45160H60**

# DESIGNED BY MW DESIGN TEAM

Each Marwood product family is shaped with mobility, flexibility and smart assembly in mind—crafted to fit the layered needs of architectural projects.

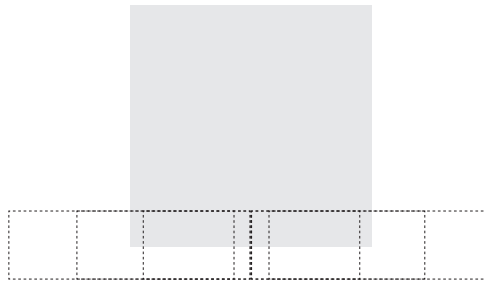


## DIMENSIONS



**DESK\_Polo\_2P120140\_2Legs**  
120x140x75

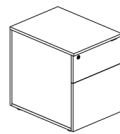
**DESK\_Polo\_2P140140\_2Legs**  
140x140x75



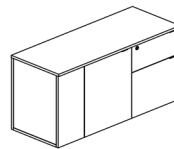
**DESK\_Polo\_2P140160\_2Legs**  
140x160x75

**DESK\_Polo\_2P160160\_2Legs**  
160x160x75

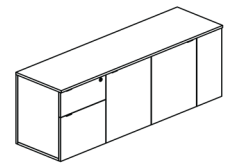
**DESK\_Polo\_2P180160\_2Legs**  
180x160x75



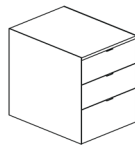
**Pedestal\_SLV\_4560H60**



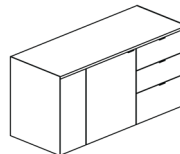
**Pedestal\_SLV\_45115H60**



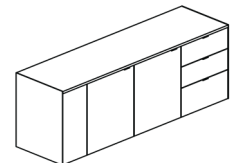
**Pedestal\_SLV\_45160H60**



**Pedestal\_TIN\_4560H60**



**Pedestal\_TIN\_45115H60**

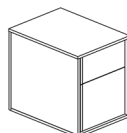


**Pedestal\_TIN\_45160H60**

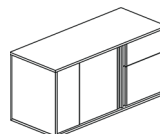
\* Note:  
2-leg and 3-leg configurations are designed to be used with a side cabinet.

We offer three distinct side cabinet designs in a range of sizes.

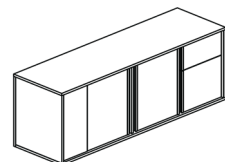
Please make sure to select your preferred cabinet type —according to your table size —when placing your order.



**Pedestal\_PRT\_4560H60**



**Pedestal\_PRT\_45115H60**



**Pedestal\_PRT\_45160H60**

EVOL



EVOL

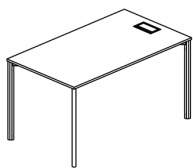
Evol Workstation combines minimalist design with flexibility. Eco-friendly and economical, it's the perfect choice for modern workspaces, offering versatile solutions with an environmentally conscious approach.

# DESIGNED BY MW DESIGN TEAM

Each Marwood product family is shaped with mobility, flexibility and smart assembly in mind—crafted to fit the layered needs of architectural projects.



## DIMENSIONS



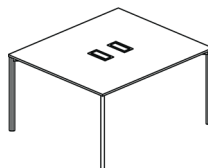
**DESK\_Evol\_1P12070**  
120x70x75

**DESK\_Evol\_1P14070**  
140x70x75

**DESK\_Evol\_1P14080**  
140x80x75

**DESK\_Evol\_1P16080**  
160x80x75

**DESK\_Evol\_1P18080**  
180x80x75




**DESK\_Evol\_2P120140**  
120x140x75

**DESK\_Evol\_2P140140**  
140x140x75

**DESK\_Evol\_2P140160**  
140x160x75

**DESK\_Evol\_2P160160**  
160x160x75

**DESK\_Evol\_2P180160**  
180x160x75



**DESK\_Evol\_4P240140**  
240x140x75

**DESK\_Evol\_4P280140**  
280x140x75

**DESK\_Evol\_4P280160**  
280x160x75

**DESK\_Evol\_4P320160**  
320x160x75

**DESK\_Evol\_4P360160**  
360x160x75

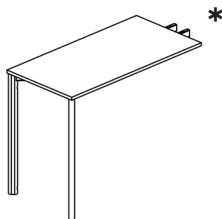


## DESIGNED BY MW DESIGN TEAM

Each Marwood product family is shaped with mobility, flexibility and smart assembly in mind—crafted to fit the layered needs of architectural projects.





### DIMENSIONS



**DESK\_EvoL\_EXT10050**  
100x50x75

\* Note:  
Extension Module for L-Shaped Configurations

A single-size extension module is compatible with all desk types for L-shaped setups. When placing your order, please indicate which desk model the extension will be paired with, to ensure proper configuration.



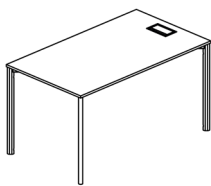
Workstations

# DESIGNED BY MW DESIGN TEAM

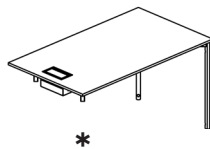
Each Marwood product family is shaped with mobility, flexibility and smart assembly in mind—crafted to fit the layered needs of architectural projects.



## DIMENSIONS



**DESK\_Evol\_M200100**  
200x100x75

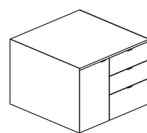
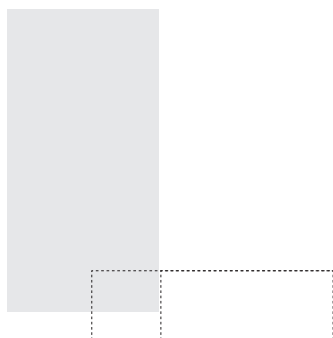



**DESK\_Evol\_M200100\_2Legs**  
200x100x75

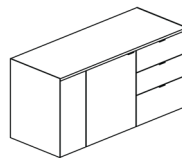
\* Note:  
2-leg and 3-leg configurations are designed to be used with a side cabinet.

We offer three distinct side cabinet designs in a range of sizes.

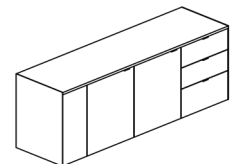
Please make sure to select your preferred cabinet type—according to your table size—when placing your order.



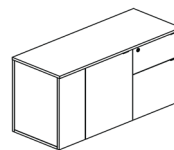
**Pedestal\_TIN\_8080H60**



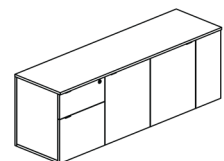
**Pedestal\_TIN\_45115H60**



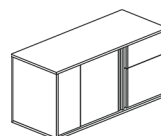
**Pedestal\_TIN\_45160H60**



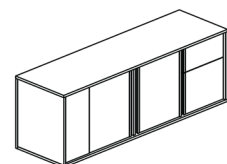
**Pedestal\_SLV\_45115H60**



**Pedestal\_SLV\_45160H60**



**Pedestal\_PRT\_45115H60**



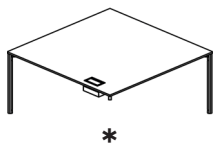
**Pedestal\_PRT\_45160H60**

# DESIGNED BY MW DESIGN TEAM

Each Marwood product family is shaped with mobility, flexibility and smart assembly in mind—crafted to fit the layered needs of architectural projects.



## DIMENSIONS



### DESK\_Evol\_M140140\_3Legs

140x140x75

### DESK\_Evol\_M160160\_3Legs

160x160x75

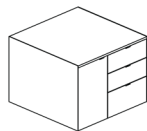

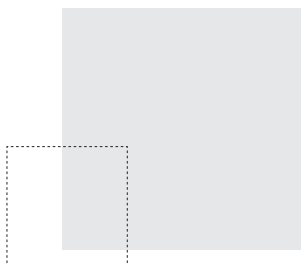
### DESK\_Evol\_M200100\_3Legs

200x100x75

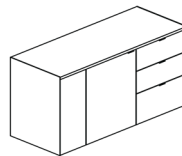
\* Note:  
2-leg and 3-leg configurations are designed to be used with a side cabinet.

We offer three distinct side cabinet designs in a range of sizes.

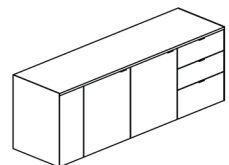
Please make sure to select your preferred cabinet type —according to your table size —when placing your order.



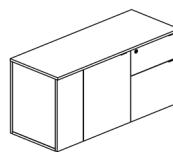
Pedestal\_TIN\_8080H60



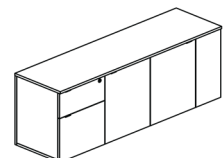
Pedestal\_TIN\_45115H60



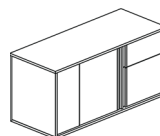
Pedestal\_TIN\_45160H60



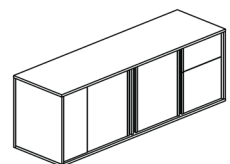
Pedestal\_SLV\_45115H60



Pedestal\_SLV\_45160H60



Pedestal\_PRT\_45115H60



Pedestal\_PRT\_45160H60



Workstations

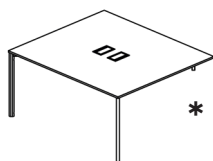
86

# DESIGNED BY MW DESIGN TEAM

Each Marwood product family is shaped with mobility, flexibility and smart assembly in mind—crafted to fit the layered needs of architectural projects.



## DIMENSIONS

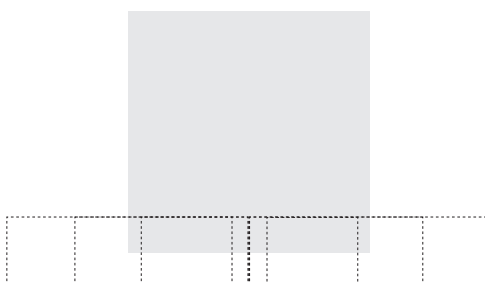


**DESK\_Evol\_2P120140\_2Legs**

120x140x75

**DESK\_Evol\_2P140140\_2Legs**

140x140x75



**DESK\_Evol\_2P140160\_2Legs**

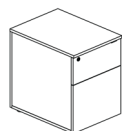
140x160x75

**DESK\_Evol\_2P160160\_2Legs**

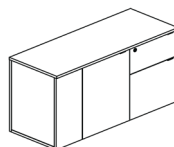
160x160x75

**DESK\_Evol\_2P180160\_2Legs**

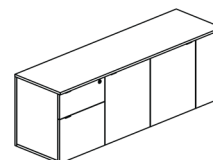
180x160x75



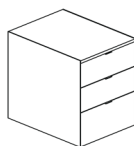
**Pedestal\_SLV\_4560H60**



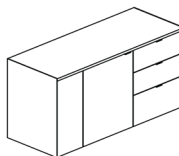
**Pedestal\_SLV\_45115H60**



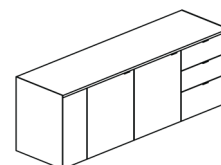
**Pedestal\_SLV\_45160H60**



**Pedestal\_TIN\_4560H60**



**Pedestal\_TIN\_45115H60**

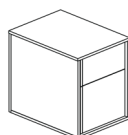


**Pedestal\_TIN\_45160H60**

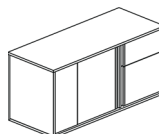
\* Note:  
2-leg and 3-leg configurations are designed to be used with a side cabinet.

We offer three distinct side cabinet designs in a range of sizes.

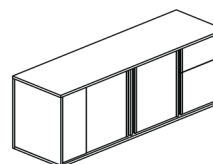
Please make sure to select your preferred cabinet type —according to your table size —when placing your order.



**Pedestal\_PRT\_4560H60**



**Pedestal\_PRT\_45115H60**



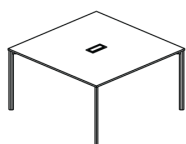
**Pedestal\_PRT\_45160H60**

## DESIGNED BY MW DESIGN TEAM

Each Marwood product family is shaped with mobility, flexibility and smart assembly in mind—crafted to fit the layered needs of architectural projects.

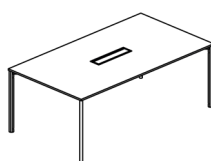


### DIMENSIONS



**DESK\_EvoI\_T140140**  
140x140x75


**DESK\_EvoI\_T160160**  
160x160x75



**DESK\_EvoI\_T180110**  
180x110x75

**DESK\_EvoI\_T200110**  
200x110x75

**DESK\_EvoI\_T220110**  
220x110x75



**DESK\_EvoI\_T240110**  
240x110x75

**DESK\_EvoI\_T280120**  
280x120x75

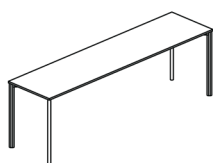
**DESK\_EvoI\_T320120**  
320x120x75

## DESIGNED BY MW DESIGN TEAM

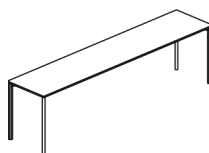
Each Marwood product family is shaped with mobility, flexibility and smart assembly in mind—crafted to fit the layered needs of architectural projects.



### DIMENSIONS



DESK\_EvoI\_SMR24060  
240x60x75



DESK\_EvoI\_SMR28060  
280x60x75



## EXECUTIVE DESKS



## EXECUTIVE DESKS

Extrude _____	92
Majör _____	95
Valens _____	98
Space _____	102
Fly _____	105
Eva _____	108
Loft _____	111
Breeze _____	114
Motto _____	117
Palladium _____	120
Zeta _____	123

EXTRUDE



## EXTRUDE

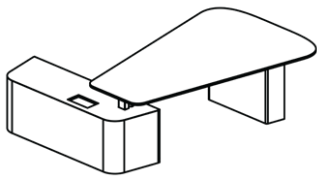
Experience the elegance of flexibility with Extrude—a height-adjustable executive desk designed to bring sophistication and adaptability to your workspace.

## DESIGNED BY MUSTAFA TIMUR

Each Marwood product family is shaped with mobility, flexibility and smart assembly in mind—crafted to fit the layered needs of architectural projects.



### DIMENSIONS



EXECUTIVE\_DESK\_Extrude\_MNCR210  
225x200x70-120

MAJOR



## MAJOR

The Major series is designed for executive offices with a modern, elegant, and minimalist balance.

Enriched by diverse materials and layered surfaces, it offers customization through colors and textures.

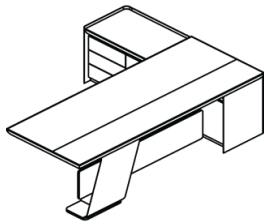
Featuring modular pieces like executive desks, coffee tables, and storage units, Major delivers a stylish and functional office layout.

# DESIGNED BY KLAN STUDIO

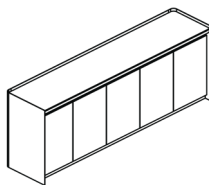
Each Marwood product family is shaped with mobility, flexibility and smart assembly in mind—crafted to fit the layered needs of architectural projects.



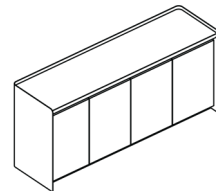
## DIMENSIONS



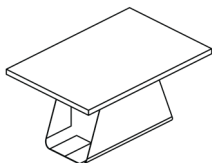
EXECUTIVE\_DESK\_Majör\_MNGR L/R  
257x196x76



EXECUTIVE\_STORAGE\_Majör\_CNSL225  
225x52x82



EXECUTIVE\_STORAGE\_Majör\_CNSL180  
180x52x82



EXECUTIVE\_COFFETABLE\_Major\_9060H45  
90x60x45

VALENS



## VALENS

Valens is a versatile and modern executive desk, highlighted by its distinctive diagonal metal front detail.

Enhanced with complementary back cabinet and side table options, it offers customization through a range of material and color choices.

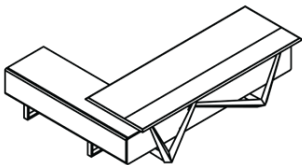
Combining aesthetics with functionality, VALENS is the ideal choice for sophisticated executive offices.

# DESIGNED BY ÇAĞLAR ŞAHİN

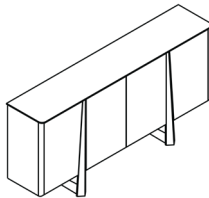
Each Marwood product family is shaped with mobility, flexibility and smart assembly in mind—crafted to fit the layered needs of architectural projects.



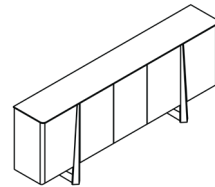
## DIMENSIONS



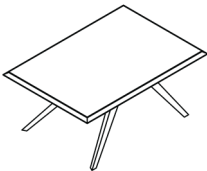
EXECUTIVE\_DESK\_Valens\_MNGR L/R  
278x215x75



EXECUTIVE\_STORAGE\_Valens\_CNSL189  
180x40x93



EXECUTIVE\_STORAGE\_Valens\_CNSL233  
233x39x91



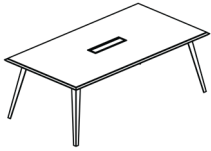
EXECUTIVE\_COFFETABLE\_Valens\_9564H43  
95x65x43

# DESIGNED BY ÇAĞLAR ŞAHİN


Each Marwood product family is shaped with mobility, flexibility and smart assembly in mind—crafted to fit the layered needs of architectural projects.




## DIMENSIONS



**DESK\_Valens\_T210110**  
210x110x75



**DESK\_Valens\_T240110**  
240x110x75



**DESK\_Valens\_T280120**  
280x110x75



SPACE



## SPACE

Marwood's best-selling design, Space, has been renewed with updated side cabinet options and dual-tone desktop details.

Serving as both a work desk and a meeting table, it brings a perfect balance of style and function to modern offices.


With flexible storage solutions, Space enhances workspace efficiency while delivering a sleek visual appeal.

# DESIGNED BY MW DESIGN TEAM

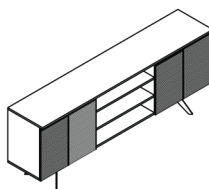
Each Marwood product family is shaped with mobility, flexibility and smart assembly in mind—crafted to fit the layered needs of architectural projects.



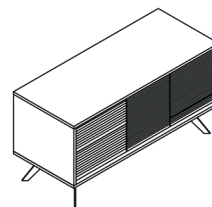
## DIMENSIONS



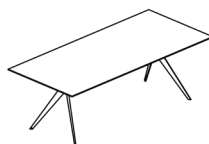
EXECUTIVE\_DESK\_Space\_MNGR220 L/R  
220x90x75



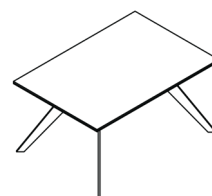
EXECUTIVE\_STORAGE\_Space\_CNSL220  
220x45x85



EXECUTIVE\_DESK\_Space\_ETGR120  
120x50x65



DESK\_Space\_T180100  
180x100x75



EXECUTIVE\_COFFETABLE\_Space\_8055H41  
80x55x41

FLY



FLY

The Fly collection brings dynamism and elegance to executive offices through masterful use of materials. Its sculptural design makes a bold and impressive statement.

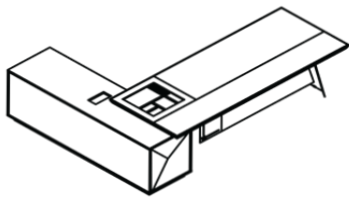
Combining modern aesthetics with functionality, Fly creates a prestigious atmosphere in any space.

# DESIGNED BY KLAN STUDIO

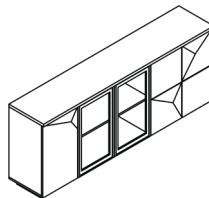
Each Marwood product family is shaped with mobility, flexibility and smart assembly in mind—crafted to fit the layered needs of architectural projects.



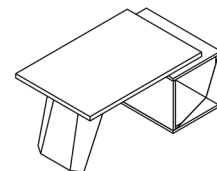
## DIMENSIONS



EXECUTIVE\_DESK\_Fly\_MNGR L/R  
263X215X75



EXECUTIVE\_STORAGE\_Fly\_CNSL220  
220X45X90



EXECUTIVE\_COFFE TABLE\_Fly\_10560H45  
105X60X45

EVA



EVA

The Eva Collection combines bold form with refined metal detailing, offering a balanced and elegant solution for modern executive offices.

Its geometric structure adds both visual lightness and architectural depth.

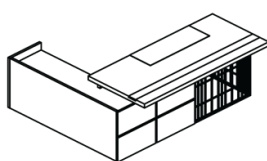
With a functional and contemporary design, Eva enhances productivity while elevating office aesthetics.

# DESIGNED BY MW DESIGN TEAM

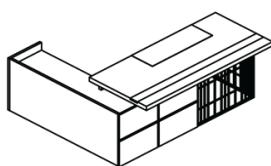
Each Marwood product family is shaped with mobility, flexibility and smart assembly in mind—crafted to fit the layered needs of architectural projects.



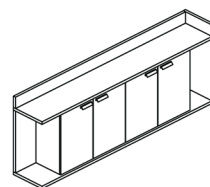
## DIMENSIONS



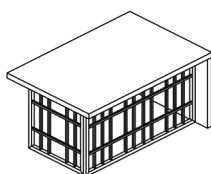
EXECUTIVE\_DESK\_Eva\_MNGR240 L/R  
240x200x75



EXECUTIVE\_DESK\_Eva\_MNGR270 L/R  
270x200x75



EXECUTIVE\_STORAGE\_Eva\_CNSL240  
240x45x90



EXECUTIVE\_COFFE TABLE\_Eva\_9060H45  
90x60x45

LOFT



## LOFT

Loft features a meticulously crafted metal structure inspired by Japanese origami, blending elegance with technical precision. It masterfully combines creativity and durability while emphasizing functionality.

With refined craftsmanship and innovative design, Loft adds a sophisticated touch to executive offices.

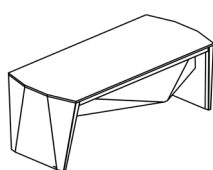


# DESIGNED BY MW DESIGN TEAM

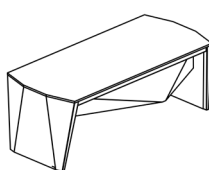
Each Marwood product family is shaped with mobility, flexibility and smart assembly in mind—crafted to fit the layered needs of architectural projects.



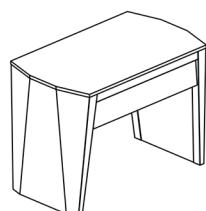
## DIMENSIONS



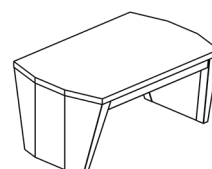
EXECUTIVE\_DESK\_Loft\_MNGR200 L/R  
200x90x75



EXECUTIVE\_DESK\_Loft\_MNGR220 L/R  
220x90x75



EXECUTIVE\_DESK\_Loft\_ETGR100  
100x60x75



EXECUTIVE\_COFFE TABLE\_Loft\_9060H41  
90x60x41

B R E E Z E



## BREEZE

Breeze is a modern executive desk that brings sculptural elegance to offices with its layered and refined form. Blending metal, panel, and faux leather details, it adapts seamlessly to various interiors.

Inspired by Zen and nature, Breeze offers a calm, sophisticated workspace with a distinct sense of tranquility.

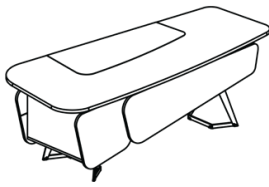


# DESIGNED BY ÇAĞLAR ŞAHİN

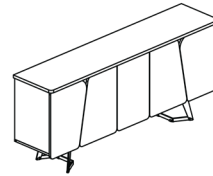
Each Marwood product family is shaped with mobility, flexibility and smart assembly in mind—crafted to fit the layered needs of architectural projects.



## DIMENSIONS



EXECUTIVE\_DESK\_Breeze\_MNGR220 L/R  
220x100x75



EXECUTIVE\_STORAGE\_Breeze\_CNSL200  
50x30x50

MOTTO



## MOTTO

Motto brings refined dynamism to executive spaces with its modern form and striking diagonal metal accents.

Balancing aesthetics and functionality, it optimizes space while maintaining visual impact.

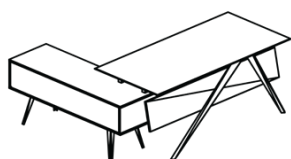
Ideal for compact offices, Motto delivers a bold statement tailored for the evolving needs of contemporary workspaces.

## DESIGNED BY MW DESIGN TEAM

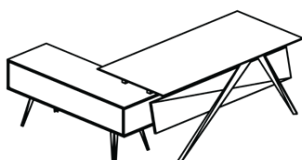
Each Marwood product family is shaped with mobility, flexibility and smart assembly in mind—crafted to fit the layered needs of architectural projects.



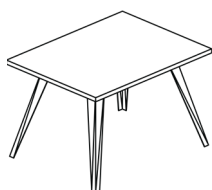
### DIMENSIONS



EXECUTIVE\_DESK\_Motto\_MNGR180 L/R  
205x175x75



EXECUTIVE\_DESK\_Motto\_MNGR200 L/R  
225x175x75



EXECUTIVE\_COFFETABLE\_Motto\_8650H43  
65x50x43



PALLADIUM



## PALLADIUM

Designed for executive workspaces, Palladium combines elegance with modern minimalism. Its melamine and membrane surfaces offer a perfect blend of durability and style.

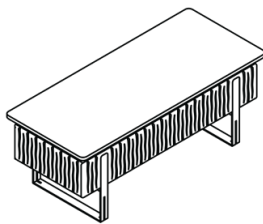
The electrostatically painted metal legs add strength and a sophisticated stance to the overall design.

# DESIGNED BY MW DESIGN TEAM

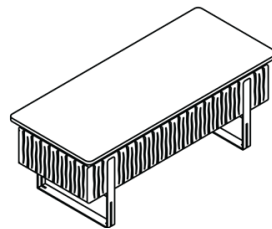
Each Marwood product family is shaped with mobility, flexibility and smart assembly in mind—crafted to fit the layered needs of architectural projects.



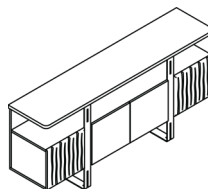
## DIMENSIONS



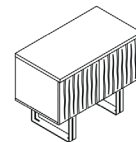
EXECUTIVE\_DESK\_Paladium\_MNGR200 L/R  
200x85x75



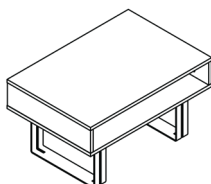
EXECUTIVE\_DESK\_Paladium\_MNGR220 L/R  
220x85x75



EXECUTIVE\_STORAGE\_Paladium\_CNSL200  
200x45x89



EXECUTIVE\_DESK\_Paladium\_ETGR90  
90x50x71



EXECUTIVE\_COFFETABLE\_Paladium\_8055H43  
80x55x43



ZETA



## ZETA

Zeta stands out with its bold geometric lines and refined form, making it a standout choice for modern offices.

Its minimalist design offers a clean yet powerful presence, complemented by functional sideboards and credenzas.

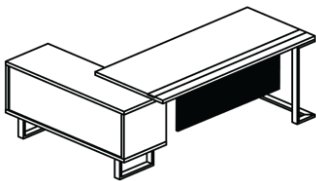
With new surface options, Zeta easily adapts to diverse styles and also includes square and rectangular meeting tables for broader applications.

# DESIGNED BY MW DESIGN TEAM

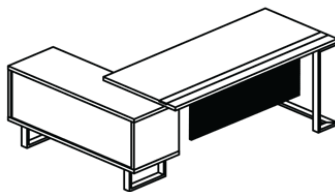
Each Marwood product family is shaped with mobility, flexibility and smart assembly in mind—crafted to fit the layered needs of architectural projects.



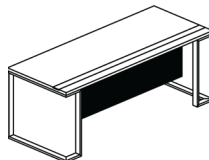
## DIMENSIONS



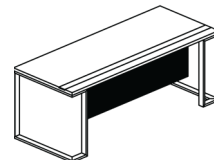
EXECUTIVE\_DESK\_Zeta\_MNGR180\_ETGR L/R  
208x158x75



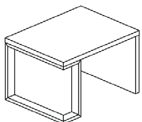
EXECUTIVE\_DESK\_Zeta\_MNGR200\_ETGR L/R  
228x168x75



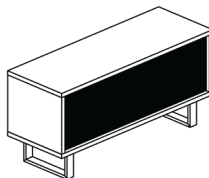
EXECUTIVE\_DESK\_Zeta\_MNGR180  
180x80x75



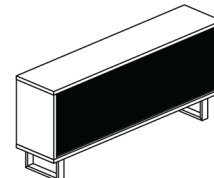
EXECUTIVE\_DESK\_Zeta\_MNGR200  
200x90x75



EXECUTIVE\_COFFETABLE\_Zeta\_6550H42  
65x50x42



EXECUTIVE\_DESK\_Zeta\_ETGR140  
140x50x67



EXECUTIVE\_STORAGE\_Zeta\_CNLI180  
180x40x80



## MEETING TABLES





## MEETING TABLES

Actor	128
Denis	131
Informatic	135
Loft	138
Sail	141
Planet R	144
Planet	147
Cage	150
Geo	153
Steel	157
Slide	160
Polo	164
Evol	167

ACTOR



ACTOR

Welcome to a new era of modern office furniture, where design meets functionality.

We create innovative solutions that elevate workspaces with timeless elegance.


Discover our latest collections, crafted to transform your office into a dynamic and inspiring environment.

# DESIGNED BY MUSTAFA TIMUR


Each Marwood product family is shaped with mobility, flexibility and smart assembly in mind—crafted to fit the layered needs of architectural projects.



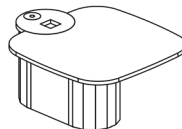
## DIMENSIONS



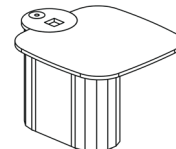
**Desk\_ACTOR\_M155130H75WTV**  
155X130X75




**Desk\_ACTOR\_M155130H105WTV**  
155X130X105




**Desk\_ACTOR\_M155130H75**  
155X130X75



**Desk\_ACTOR\_M155130H105**  
155X130X105



**Desk\_ACTOR\_M24090H75H105**  
240X90X75-105



**Desk\_ACTOR\_340130H75H105**  
340X130X75-105

DENIS



## DENIS

Designed with the dynamics of modern work culture in mind, Denis offers innovative meeting solutions for diverse settings—from corporate offices to creative workspaces.

Its iconic conical legs and polygonal base, crafted with advanced metal bending techniques, create a stylish and functional workspace.

Featuring intelligent cable management and available in bistro, bar, and standard sizes, Denis adds a sculptural touch to meeting and break areas.

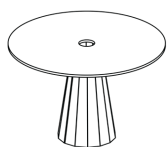
Beyond offices, it adapts seamlessly to cafés, hotels, educational institutions, and exhibition spaces.

# DESIGNED BY MUSTAFA TIMUR

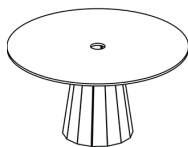
Each Marwood product family is shaped with mobility, flexibility and smart assembly in mind—crafted to fit the layered needs of architectural projects.



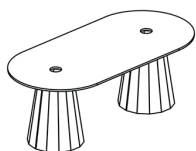
## DIMENSIONS



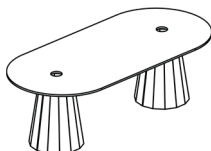
DESK\_Denis\_RT110  
Ø:110 H:75



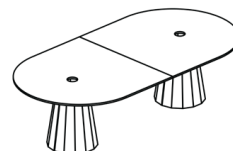
DESK\_Denis\_RT140  
Ø:140 H:75



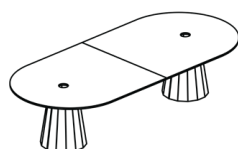
DESK\_Denis\_RT210100  
210x100x75



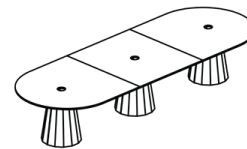
DESK\_Denis\_RT240110  
240x110x75



DESK\_Denis\_RT280140  
280x140x75



DESK\_Denis\_RT320140  
320x140x75



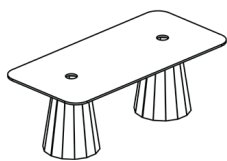
DESK\_Denis\_RT400140  
400x140x75

# DESIGNED BY MUSTAFA TIMUR

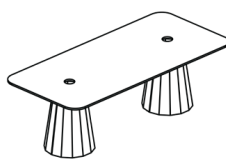
Each Marwood product family is shaped with mobility, flexibility and smart assembly in mind—crafted to fit the layered needs of architectural projects.



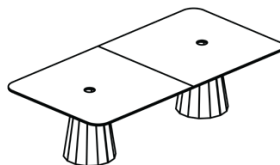
## DIMENSIONS



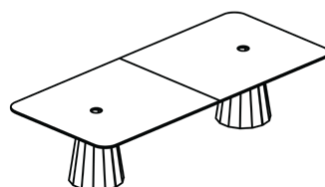
DESK\_Denis\_MT210100  
210x100x75




DESK\_Denis\_MT240110  
240x110x75



DESK\_Denis\_MT280140  
280x110x75



DESK\_Denis\_MT320140  
320x140x75



DESK\_Denis\_MT400140  
400x140x75

INFORMATIC



## INFORMATIC

Informatic is a sculptural conference table distinguished by its square prismatic totem columns.

Its solid central structure—reaching up to 2×2 meters—supports collaborative work for larger teams, while its rich variety of colors and materials allows for tailored configurations.


Ideal for shared spaces, libraries, and modern offices, Informatic is versatile, essential, and bold.

# DESIGNED BY MUSTAFA TIMUR

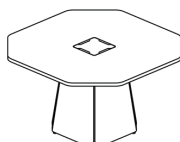
Each Marwood product family is shaped with mobility, flexibility and smart assembly in mind—crafted to fit the layered needs of architectural projects.



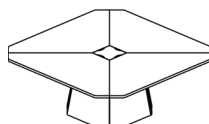
## DIMENSIONS



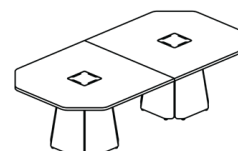
Desk\_INFORMATIC\_Meeting\_R140  
Q:140 H:75




Desk\_INFORMATIC\_Meeting\_135x135  
135x135x75



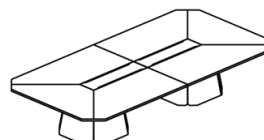
Desk\_INFORMATIC\_Meeting\_200x200  
200x200x75



Desk\_INFORMATIC\_Meeting\_270x135  
270x135x75



Desk\_INFORMATIC\_Meeting\_320x135  
320x135x75



Desk\_INFORMATIC\_Meeting\_400x200  
400x200x75

LOFT



LOFT

Inspired by Japanese origami, Loft combines aesthetic beauty with technical excellence through its metal structure. Every meticulously designed detail offers functionality and durability.

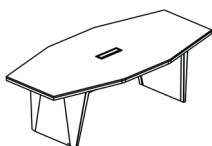
Blending creativity and quality, Loft is the perfect solution for executive offices. This design, crafted with artistic precision, adds prestige and strength to your workspace.

# DESIGNED BY MW DESIGN TEAM

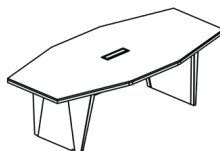
Each Marwood product family is shaped with mobility, flexibility and smart assembly in mind—crafted to fit the layered needs of architectural projects.



## DIMENSIONS




DESK\_Loft\_T220120  
220x120x77




DESK\_Loft\_T240120  
240x120x77




DESK\_Loft\_T280120  
280x120x77



DESK\_Loft\_T320150  
320x150x77



DESK\_Loft\_T340150  
340x150x77



DESK\_Loft\_T420150  
420x150x77

SAIL



## SAIL

The Sail Meeting Table is designed for the dynamic and collaborative structure of modern offices. Its signature boat-shaped aluminum edge offers a light visual touch, while sleek profile lines add a sophisticated atmosphere.

Customizable in materials, colors, and sizes, Sail adapts to everything from intimate meetings to large team gatherings.

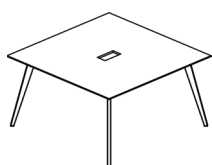
Blending aesthetics and functionality, Sail ensures long-term durability with its cast iron legs and robust aluminum frame. Its compatibility with matching sofas, bar-height tables, and partitions allows for a cohesive and refined office environment.

# DESIGNED BY MW DESIGN TEAM

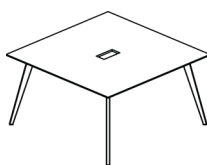
Each Marwood product family is shaped with mobility, flexibility and smart assembly in mind—crafted to fit the layered needs of architectural projects.




## DIMENSIONS




**DESK\_Sail\_T140140**  
140x140x75




**DESK\_Sail\_T160160**  
160x160x75




**DESK\_Sail\_T180110**  
180x110x75




**DESK\_Sail\_T200110**  
200x110x75




**DESK\_Sail\_T220110**  
220x110x75



**DESK\_Sail\_T240110**  
240x110x75



**DESK\_Sail\_T280120**  
280x120x75



**DESK\_Sail\_T320120**  
320x120x75

PLANET R



## PLANET R

The Planet R Meeting Table combines a welcoming aesthetic with long-lasting durability, thanks to its smooth rounded corners and R10 radius design.

Ideal for collaborative spaces, it enhances safety and comfort during meetings.

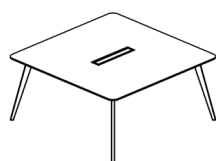
With eco-conscious materials and sustainable production, Planet R offers a refined and responsible choice for modern meeting areas.

# DESIGNED BY MW DESIGN TEAM

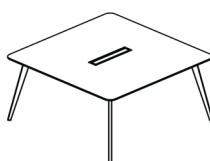
Each Marwood product family is shaped with mobility, flexibility and smart assembly in mind—crafted to fit the layered needs of architectural projects.




## DIMENSIONS




DESK\_Planet\_R\_T140140  
140x140x75




DESK\_Planet\_R\_T160160  
160x160x75




DESK\_Planet\_R\_T180110  
180x110x75




DESK\_Planet\_R\_T200110  
200x110x75




DESK\_Planet\_R\_T220110  
220x110x75



DESK\_Planet\_R\_T240110  
240x110x75



DESK\_Planet\_R\_T280120  
280x120x75



DESK\_Planet\_R\_T320120  
320x120x75

PLANET



PLANET

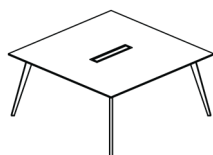
Planet Meeting Table is a modular system that combines flexibility, functionality, and durability with its sturdy aluminum frame. It perfectly adapts to the needs of modern meeting spaces, offering both practicality and elegance.

# DESIGNED BY MW DESIGN TEAM

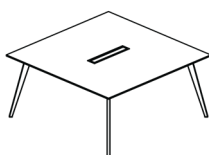
Each Marwood product family is shaped with mobility, flexibility and smart assembly in mind—crafted to fit the layered needs of architectural projects.




## DIMENSIONS




DESK\_Planet\_T140140  
140x140x75




DESK\_Planet\_T160160  
160x160x75




DESK\_Planet\_T180110  
180x110x75




DESK\_Planet\_T200110  
200x110x75




DESK\_Planet\_T220110  
220x110x75



DESK\_Planet\_T240110  
240x110x75



DESK\_Planet\_T280120  
280x120x75



DESK\_Planet\_T320120  
320x120x75

C A G E



## CAGE

The Cage meeting table offers flexible solutions for modern workspaces with its modular structure and clean design. Available in various sizes with integrated shelving options, it creates a functional setting ideal for teamwork.

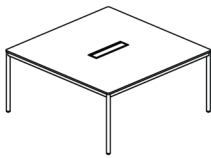
With 13 different metal color choices, it brings visual dynamism to any space. Cage transforms meeting areas with simplicity and efficiency.

# DESIGNED BY MUSTAFA TIMUR

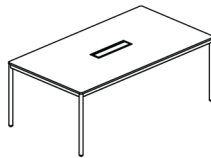
Each Marwood product family is shaped with mobility, flexibility and smart assembly in mind—crafted to fit the layered needs of architectural projects.




## DIMENSIONS



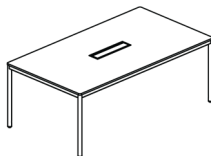
**Desk\_Cage\_T140140**  
140x140x75




**Desk\_Cage\_T180110**  
180x110x75




**Desk\_Cage\_T200110**  
200x110x75




**Desk\_Cage\_T220110**  
220x110x75



**Desk\_Cage\_T240110**  
240x110x75



**Desk\_Cage\_T280120**  
280x120x75



**Desk\_Cage\_T320120**  
320x120x75

G E O



Geo is a modern, stylish meeting table with a flexible modular system that adapts to various meeting scenarios. It offers a versatile solution ideal for different team sizes.

# DESIGNED BY MW DESIGN TEAM

Each Marwood product family is shaped with mobility, flexibility and smart assembly in mind—crafted to fit the layered needs of architectural projects.



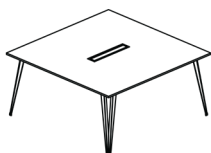
## DIMENSIONS



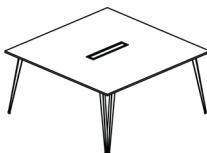
DESK\_Geo\_T100  
Q:100 H:75



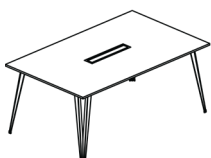
DESK\_Geo\_T130  
Q:130 H:75



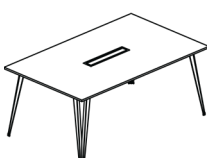
DESK\_Geo\_T140140  
140x140x75



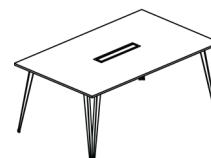
DESK\_Geo\_T160160  
160x160x75



DESK\_Geo\_T180110  
180x110x75



DESK\_Geo\_T200110  
200x110x75



DESK\_Geo\_T220110  
220x110x75

## DESIGNED BY MW DESIGN TEAM


Each Marwood product family is shaped with mobility, flexibility and smart assembly in mind—crafted to fit the layered needs of architectural projects.




### DIMENSIONS



**DESK\_Geo\_T240110**  
240x110x75



**DESK\_Geo\_T280120**  
280x120x75



**DESK\_Geo\_T320120**  
320x120x75

STEEL



## STEEL

Steel meeting table offers an innovative solution for open, collaborative meeting spaces with its integrated support system.

Its modular design adapts to various team sizes, creating an ideal setting for productive meetings.


With its sturdy build and flexible configurations, it perfectly suits dynamic meeting rooms.

# DESIGNED BY MW DESIGN TEAM


Each Marwood product family is shaped with mobility, flexibility and smart assembly in mind—crafted to fit the layered needs of architectural projects.




## DIMENSIONS




DESK\_Steel\_T140140  
140x140x75




DESK\_Steel\_T160160  
160x160x75




DESK\_Steel\_T180110  
180x110x75




DESK\_Steel\_T200110  
200x110x75




DESK\_Steel\_T220110  
220x110x75



DESK\_Steel\_T240110  
240x110x75



DESK\_Steel\_T280120  
280x120x75



DESK\_Steel\_T320120  
320x120x75

SLIDE



## SLIDE

The Slide Meeting Table is designed to elevate your meeting areas with a perfect blend of modern lines and practical solutions.

With its minimalist aesthetic, elegant surface details, and robust structure, Slide provides a refined setting that fosters collaboration.

Its integrated cable management system ensures a clutter-free tabletop, enhancing focus and ease of use with tech devices. Available in various sizes and finishes, Slide adapts effortlessly to different meeting spaces, delivering a clean and professional appearance.

Redefine your meeting areas with Slide – where design meets function.

# DESIGNED BY MW DESIGN TEAM

Each Marwood product family is shaped with mobility, flexibility and smart assembly in mind—crafted to fit the layered needs of architectural projects.



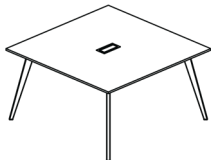
## DIMENSIONS



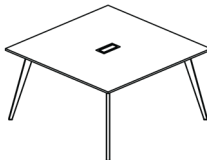
**DESK\_Slide\_T100**  
Q:100 H:75




**DESK\_Slide\_T130**  
Q:130 H:75




**DESK\_Slide\_T140140**  
140x140x75




**DESK\_Slide\_T160160**  
160x160x75



**DESK\_Slide\_T180110**  
180x110x75



**DESK\_Slide\_T200110**  
200x110x75




**DESK\_Slide\_T220110**  
220x110x75

## DESIGNED BY MW DESIGN TEAM


Each Marwood product family is shaped with mobility, flexibility and smart assembly in mind—crafted to fit the layered needs of architectural projects.




### DIMENSIONS



**DESK\_Slide\_T240110**  
240x110x75



**DESK\_Slide\_T280120**  
280x120x75



**DESK\_Slide\_T320120**  
320x120x75

P O L O



## POLO

Polo meeting table enhances meeting spaces with its modern and elegant design, blending aesthetics with functionality.

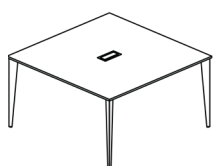
Designed to meet dynamic business needs, Polo offers a seamless integration of form and function. With a wide range of finishes and materials, it can be tailored to reflect your corporate identity.

## DESIGNED BY MW DESIGN TEAM

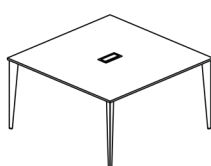
Each Marwood product family is shaped with mobility, flexibility  
and smart assembly in mind—crafted to fit the layered needs  
of  
architectural projects.




### DIMENSIONS




**DESK\_Polo\_T140140**  
140x140x75



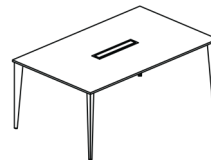
**DESK\_Polo\_T160160**  
160x160x75




**DESK\_Polo\_T180110**  
180x110x75




**DESK\_Polo\_T200110**  
200x110x75




**DESK\_Polo\_T220110**  
220x110x75



**DESK\_Polo\_T240110**  
240x110x75



**DESK\_Polo\_T280120**  
280x120x75



**DESK\_Polo\_T320120**  
320x120x75

EVOL



EVOL

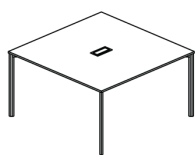
Evol meeting table combines minimalist design with flexibility. Eco-friendly and economical, it is the perfect choice for modern meeting spaces, offering versatile solutions with an environmentally conscious approach.

# DESIGNED BY MW DESIGN TEAM

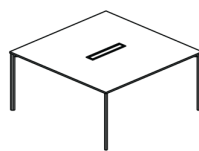
Each Marwood product family is shaped with mobility, flexibility and smart assembly in mind—crafted to fit the layered needs of architectural projects.



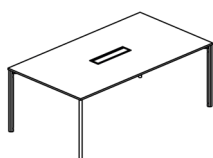
## DIMENSIONS



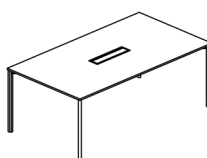
DESK\_EvoI\_T140140  
140x140x75



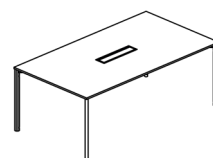
DESK\_EvoI\_T160160  
160x160x75




DESK\_EvoI\_T180110  
180x110x75




DESK\_EvoI\_T200110  
200x110x75




DESK\_EvoI\_T220110  
220x110x75



DESK\_EvoI\_T240110  
240 x 110 x75



DESK\_EvoI\_T280120  
280x120x75



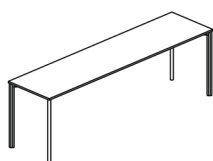
DESK\_EvoI\_T320120  
320x120x75

# DESIGNED BY MW DESIGN TEAM

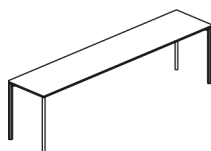
Each Marwood product family is shaped with mobility, flexibility and smart assembly in mind—crafted to fit the layered needs of architectural projects.



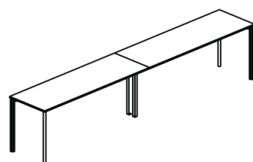
## DIMENSIONS



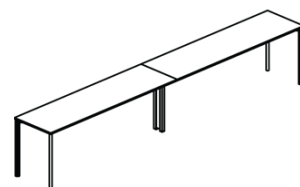
DESK\_EvoL\_SMR24060  
240x60x75



DESK\_EvoL\_SMR28060  
280x60x75



DESK\_EvoL\_SMR36060  
360x60x75



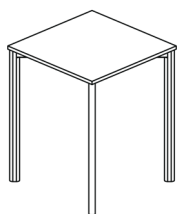
DESK\_EvoL\_SMR42060  
420x60x75

## DESIGNED BY MW DESIGN TEAM

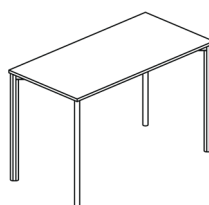
Each Marwood product family is shaped with mobility, flexibility and smart assembly in mind—crafted to fit the layered needs of architectural projects.



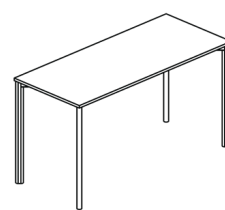
### DIMENSIONS



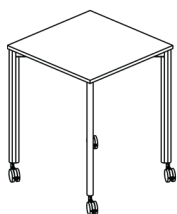
DESK\_Evo\_DCF6060  
60x60x75



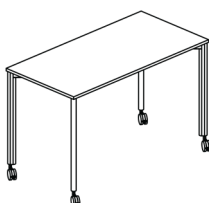
DESK\_Evo\_DCF12060  
120x60x75



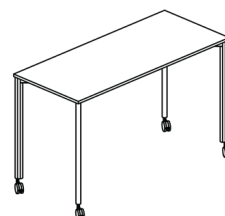
DESK\_Evo\_DCF14060  
140x60x75



DESK\_Evo\_DCM6060  
60x60x75



DESK\_Evo\_DCM12060  
120x60x75



DESK\_Evo\_DCM14060  
140x60x75



STORAGE SYSTEMS





## STORAGE SYSTEMS

Silver	174
Layer	182
Timy	203
Tin	212

SILVER



## SILVER

Silver emphasizes simplicity at its core, adding an elegant touch to modern offices. Featuring a semi-open, semiclosed shelving system and optional glass doors, it combines stylish design with functional storage solutions.

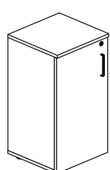
With ample storage space and practical details, Silver keeps your workspace organized and efficient. Available in various sizes, it offers flexible options tailored to your needs, making it an ideal choice for open offices and dynamic work environments.

# DESIGNED BY MW DESIGN TEAM

Each Marwood product family is shaped with mobility, flexibility and smart assembly in mind—crafted to fit the layered needs of architectural projects.




## DIMENSIONS



Storage\_SLV\_CAB4038H75  
40x38x75



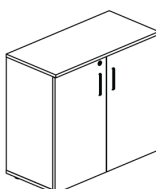
Storage\_SLV\_CAB4038H116  
40x38x116



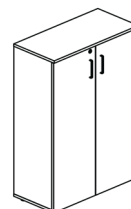
Storage\_SLV\_CAB4038H150  
40x38x150



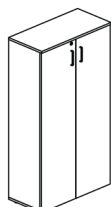
Storage\_SLV\_CAB4038H186  
40x38x186



Storage\_SLV\_CAB8038H75  
80x38x75



Storage\_SLV\_CAB8038H116  
80x38x116



Storage\_SLV\_CAB8038H150  
80x38x150



Storage\_SLV\_CAB8038H186  
80x38x186



Storage\_SLV\_CAB8038H186\_4C  
80x38x186

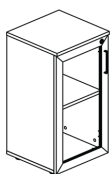


# DESIGNED BY MW DESIGN TEAM

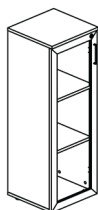
Each Marwood product family is shaped with mobility, flexibility and smart assembly in mind—crafted to fit the layered needs of architectural projects.



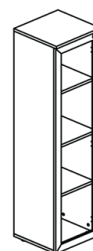
## DIMENSIONS



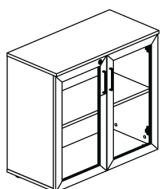
**Storage\_SLV\_CAG4038H75**  
40x38x75



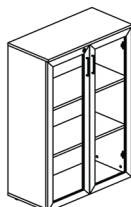
**Storage\_SLV\_CAG4038H116**  
40x38x116



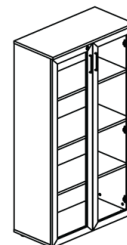
**Storage\_SLV\_CAG4038H150**  
40x38x150



**Storage\_SLV\_CAG8038H75**  
80x38x75



**Storage\_SLV\_CAG4038H116**  
80x38x116



**Storage\_SLV\_CAG4038H150**  
80x38x150

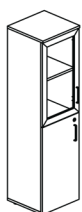


# DESIGNED BY MW DESIGN TEAM

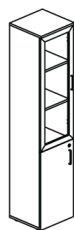
Each Marwood product family is shaped with mobility, flexibility and smart assembly in mind—crafted to fit the layered needs of architectural projects.



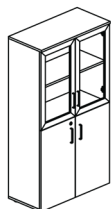
## DIMENSIONS



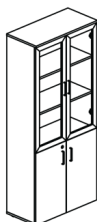
**Storage\_SLV\_CGS4038H150**  
40x38x150



**Storage\_SLV\_CGS4038H186**  
40x38x186



**Storage\_SLV\_CGS8038H150**  
80x38x150



**Storage\_SLV\_CGS8038H186**  
80x38x186

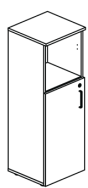


# DESIGNED BY MW DESIGN TEAM

Each Marwood product family is shaped with mobility, flexibility and smart assembly in mind—crafted to fit the layered needs of architectural projects.



## DIMENSIONS



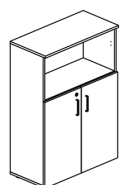
**Storage\_SLV\_CAS4038H116**  
40x38x116



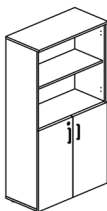
**Storage\_SLV\_CAS4038H150**  
40x38x150



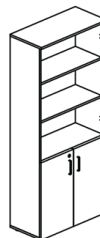
**Storage\_SLV\_CAS4038H186**  
40x38x186



**Storage\_SLV\_CAS8038H116**  
80x38x116



**Storage\_SLV\_CAS8038H150**  
80x38x150



**Storage\_SLV\_CAS8038H186**  
80x38x186

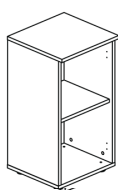


# DESIGNED BY MW DESIGN TEAM

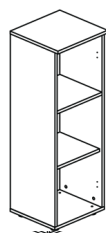
Each Marwood product family is shaped with mobility, flexibility and smart assembly in mind—crafted to fit the layered needs of architectural projects.



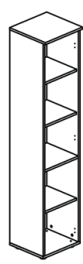
## DIMENSIONS



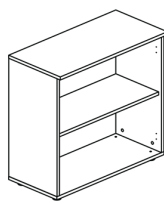
**Storage\_SLV\_CAF4038H75**  
40x38x75



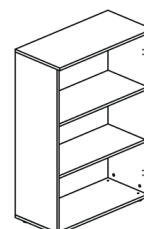
**Storage\_SLV\_CAF4038H116**  
40x38x116



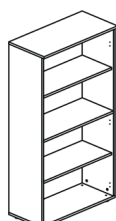
**Storage\_SLV\_CAF4038H186**  
40x38x186



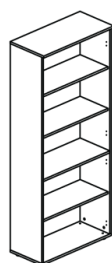
**Storage\_SLV\_CAF8038H75**  
80x38x75



**Storage\_SLV\_CAF8038H116**  
80x38x116



**Storage\_SLV\_CAF8038H150**  
80x38x150



**Storage\_SLV\_CAF8038H186**  
80x38x186



# DESIGNED BY MW DESIGN TEAM

Each Marwood product family is shaped with mobility, flexibility and smart assembly in mind—crafted to fit the layered needs of architectural projects.



## DIMENSIONS



**Storage\_SLV\_WD5047H187**  
50x47x187



**Storage\_SLV\_WD8047H187**  
80x47x187



Storages

181

LAYER



## LAYER

The Layer modular cabinet system combines functionality with minimal aesthetics, adapting seamlessly to various usage needs.

Whether used as a wardrobe, mail locker, or water dispenser cabinet, it offers an organized and elegant solution for offices and shared spaces.

With multiple size options, it can be easily customized to fit any environment.

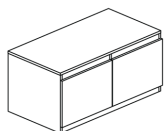


# DESIGNED BY MW DESIGN TEAM

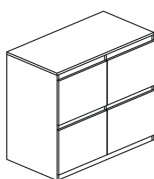
Each Marwood product family is shaped with mobility, flexibility and smart assembly in mind—crafted to fit the layered needs of architectural projects.



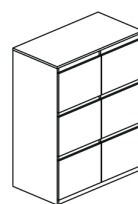
## DIMENSIONS



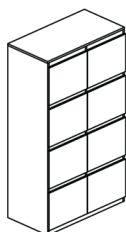
**Storage\_LAYER\_100H47\_OC**  
100x54x47



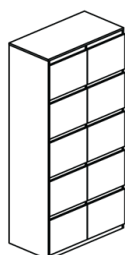
**Storage\_LAYER\_100H87\_OC**  
100x54x87



**Storage\_LAYER\_100H127\_OC**  
100x54x127



**Storage\_LAYER\_100H167\_OC**  
100x54x167



**Storage\_LAYER\_100H207\_OC\_10C**  
100x54x207



**Storage\_LAYER\_100H245\_OC\_12C**  
100x54x245

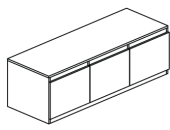


# DESIGNED BY MW DESIGN TEAM

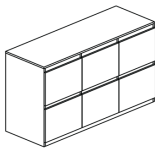
Each Marwood product family is shaped with mobility, flexibility and smart assembly in mind—crafted to fit the layered needs of architectural projects.



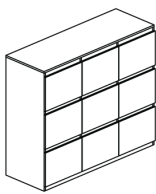
## DIMENSIONS



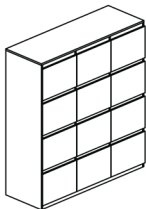
Storage\_LAYER\_150H47\_OC  
150x54x47



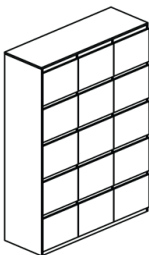
Storage\_LAYER\_150H87\_OC  
150x54x87



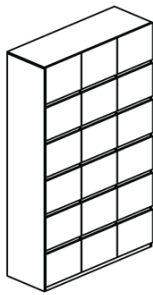
Storage\_LAYER\_150H127\_OC  
150x54x127



Storage\_LAYER\_150H167\_OC  
150x54x167



Storage\_LAYER\_150H207\_OC\_15C  
150x54x207



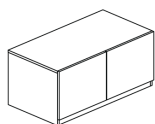
Storage\_LAYER\_150H245\_OC\_18C  
150x54x245

# DESIGNED BY MW DESIGN TEAM

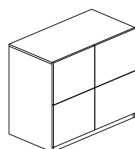
Each Marwood product family is shaped with mobility, flexibility and smart assembly in mind—crafted to fit the layered needs of architectural projects.



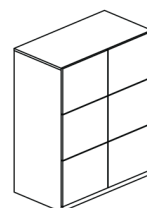
## DIMENSIONS



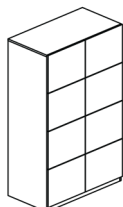
**Storage\_LAYER\_100H45**  
100x54x45



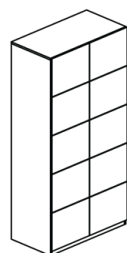
**Storage\_LAYER\_100H85**  
100x54x85



**Storage\_LAYER\_100H125**  
100x54x125



**Storage\_LAYER\_100H165**  
100x54x165



**Storage\_LAYER\_100H205\_10C**  
100x54x205



**Storage\_LAYER\_100H245\_12C**  
100x54x245



Storages

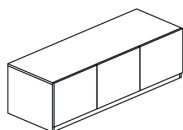
186

# DESIGNED BY MW DESIGN TEAM

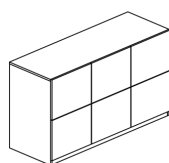
Each Marwood product family is shaped with mobility, flexibility and smart assembly in mind—crafted to fit the layered needs of architectural projects.



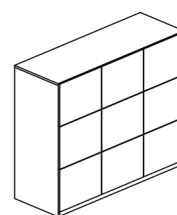
## DIMENSIONS



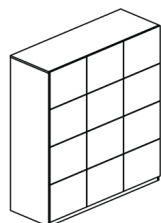
**Storage\_LAYER\_150H45**  
150x54x45



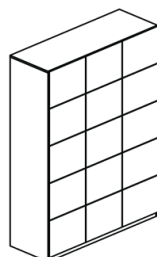
**Storage\_LAYER\_150H85**  
150x54x85



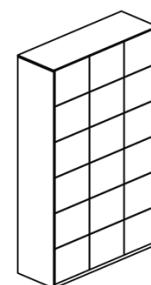
**Storage\_LAYER\_150H125**  
150x54x125



**Storage\_LAYER\_150H165**  
150x54x165



**Storage\_LAYER\_150H205\_15C**  
150x54x205



**Storage\_LAYER\_150H245\_18C**  
150x54x245

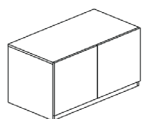


# DESIGNED BY MW DESIGN TEAM

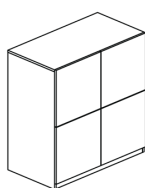
Each Marwood product family is shaped with mobility, flexibility and smart assembly in mind—crafted to fit the layered needs of architectural projects.



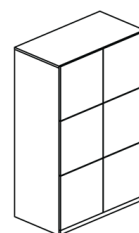
## DIMENSIONS



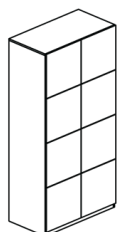
**Storage\_LAYER\_100H55**  
100x54x55



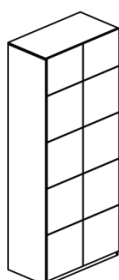
**Storage\_LAYER\_100H105**  
100x54x105



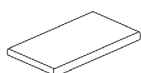
**Storage\_LAYER\_100H155**  
100x54x155



**Storage\_LAYER\_100H205\_8C**  
100x54x205



**Storage\_LAYER\_100H245\_10C**  
100x54x245



**Storage\_LAYER\_100\_PILLOW**  
100x55x7

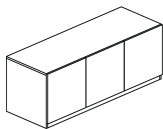


# DESIGNED BY MW DESIGN TEAM

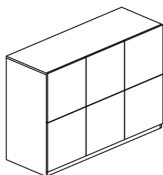
Each Marwood product family is shaped with mobility, flexibility and smart assembly in mind—crafted to fit the layered needs of architectural projects.



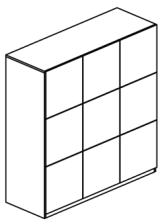
## DIMENSIONS



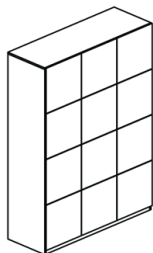
**Storage\_LAYER\_150H55**  
150x54x55



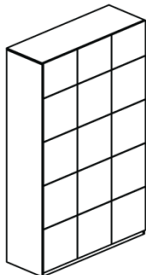
**Storage\_LAYER\_150H105**  
150x54x105



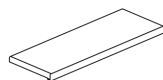
**Storage\_LAYER\_150H155**  
150x54x155



**Storage\_LAYER\_150H205\_12C**  
150x54x205



**Storage\_LAYER\_150H245\_15C**  
150x54x245



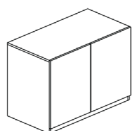
**Storage\_LAYER\_150\_PILLOW**  
150x55x7

# DESIGNED BY MW DESIGN TEAM

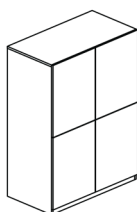
Each Marwood product family is shaped with mobility, flexibility and smart assembly in mind—crafted to fit the layered needs of architectural projects.



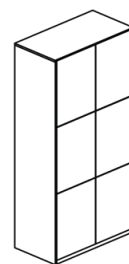
## DIMENSIONS



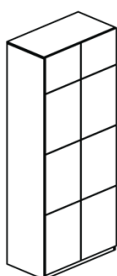
**Stroge\_LAYER\_100H71**  
100x54x71



**Stroge\_LAYER\_100H138**  
100x54x138



**Stroge\_LAYER\_100H205\_6C**  
100x54x205



**Stroge\_LAYER\_100H245\_8C**  
100x54x245



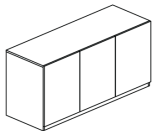
Storages (190)

# DESIGNED BY MW DESIGN TEAM

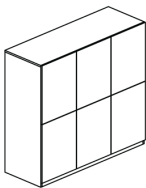
Each Marwood product family is shaped with mobility, flexibility and smart assembly in mind—crafted to fit the layered needs of architectural projects.



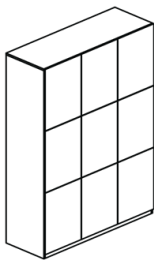
## DIMENSIONS



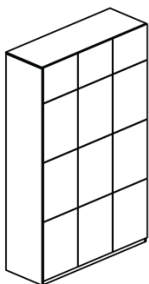
**Storage\_LAYER\_150H71**  
150x54x71



**Storage\_LAYER\_150H138**  
150x54x138



**Storage\_LAYER\_150H205\_9C**  
150x54x205



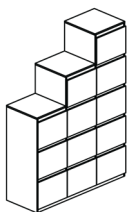
**Storage\_LAYER\_150H245\_12C**  
150x54x245

# DESIGNED BY MW DESIGN TEAM

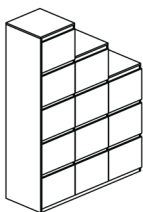
Each Marwood product family is shaped with mobility, flexibility and smart assembly in mind—crafted to fit the layered needs of architectural projects.



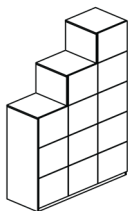
## DIMENSIONS



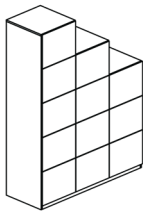
Storage\_LAYER\_150H207\_OC\_ZigZag\_L  
150x54x207



Storage\_LAYER\_150H207\_OC\_ZigZag\_R  
150x54x207



Storage\_LAYER\_150H205\_ZigZag\_L  
150x54x205



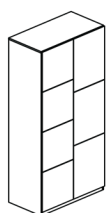
Storage\_LAYER\_150H205\_ZigZag\_R  
150x54x205

# DESIGNED BY MW DESIGN TEAM

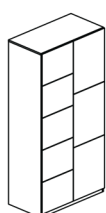
Each Marwood product family is shaped with mobility, flexibility and smart assembly in mind—crafted to fit the layered needs of architectural projects.



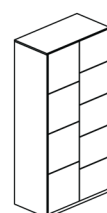
## DIMENSIONS



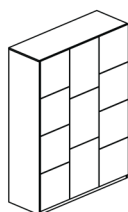
**Storage\_LAYER\_100H205\_MIX\_7C**  
100x54x205



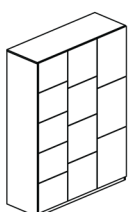
**Storage\_LAYER\_100H205\_MIX\_8C**  
100x54x205



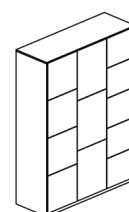
**Storage\_LAYER\_100H205\_MIX\_9C**  
100x54x205



**Storage\_LAYER\_150H205\_MIX\_11C**  
150x54x205



**Storage\_LAYER\_150H205\_MIX\_12C**  
150x54x205



**Storage\_LAYER\_150H205\_MIX\_12C1**  
150x54x205

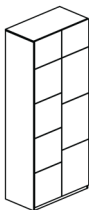


DESIGNED BY MW DESIGN TEAM

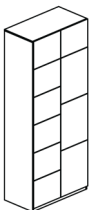
Each Marwood product family is shaped with mobility, flexibility and smart assembly in mind—crafted to fit the layered needs of architectural projects.



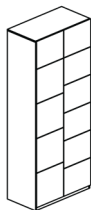
DIMENSIONS



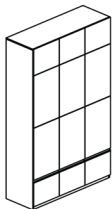
Storage\_LAYER\_100H245\_MIX\_9C  
100x54x245



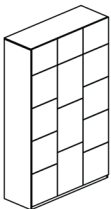
Storage\_LAYER\_100H245\_MIX\_10C  
100x54x245



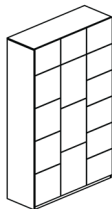
Storage\_LAYER\_100H245\_MIX\_11C  
100x54x245



Storage\_LAYER\_150H245\_MIX\_9C3D  
150x54x245



Storage\_LAYER\_150H245\_MIX\_14C  
150x54x245



Storage\_LAYER\_150H245\_MIX\_15C1  
150x54x245

# DESIGNED BY MW DESIGN TEAM

Each Marwood product family is shaped with mobility, flexibility and smart assembly in mind—crafted to fit the layered needs of architectural projects.



## DIMENSIONS



**Storage\_LAYER\_100H205\_LIB**  
100x54x205



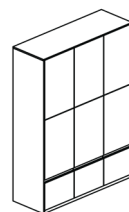
**Storage\_LAYER\_100H205\_LIB\_4D**  
100x54x205



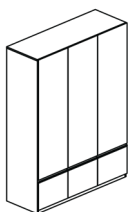
**Storage\_LAYER\_100H205\_LIB\_6D**  
100x54x205



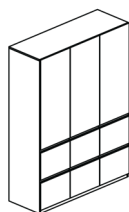
**Storage\_LAYER\_100H205\_MIX\_4C2D**  
100x54x205



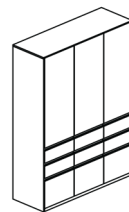
**Storage\_LAYER\_150H205\_MIX\_6C3D**  
150x54x205



**Storage\_LAYER\_150H205\_LIB\_3D**  
150x54x205



**Storage\_LAYER\_150H205\_LIB\_6D**  
150x54x205



**Storage\_LAYER\_150H205\_LIB\_9D**  
150x54x205

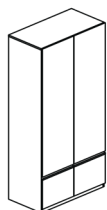


# DESIGNED BY MW DESIGN TEAM

Each Marwood product family is shaped with mobility, flexibility and smart assembly in mind—crafted to fit the layered needs of architectural projects.



## DIMENSIONS



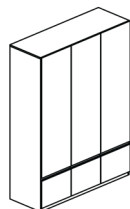
**Storage\_LAYER\_100H205\_VES**  
100x54x205



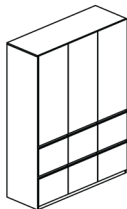
**Storage\_LAYER\_100H205\_VES\_4D**  
100x54x205



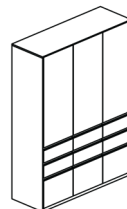
**Storage\_LAYER\_100H205\_VES\_6D**  
100x54x205



**Storage\_LAYER\_150H205\_VES\_3D**  
150x54x205



**Storage\_LAYER\_150H205\_VES\_6D**  
150x54x205



**Storage\_LAYER\_150H205\_VES\_9D**  
150x54x205



Storages

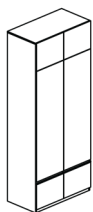
196

# DESIGNED BY MW DESIGN TEAM

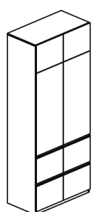
Each Marwood product family is shaped with mobility, flexibility and smart assembly in mind—crafted to fit the layered needs of architectural projects.



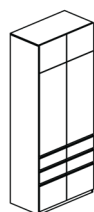
## DIMENSIONS



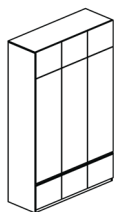
Storage\_LAYER\_100H245\_LIB  
100x54x245



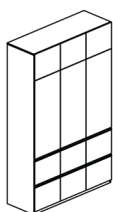
Storage\_LAYER\_100H245\_LIB\_4D  
100x54x245



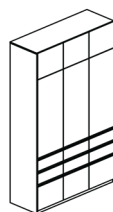
Storage\_LAYER\_100H245\_LIB\_6D  
100x54x245



Storage\_LAYER\_150H245\_LIB\_3D  
150x54x245



Storage\_LAYER\_150H245\_LIB\_6D  
150x54x245



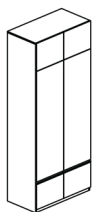
Storage\_LAYER\_150H245\_LIB\_9D  
150x54x245

# DESIGNED BY MW DESIGN TEAM

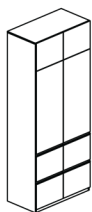
Each Marwood product family is shaped with mobility, flexibility and smart assembly in mind—crafted to fit the layered needs of architectural projects.



## DIMENSIONS



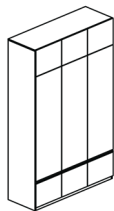
Storage\_LAYER\_100H245\_VES  
100x54x245



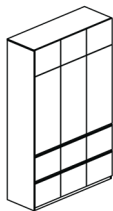
Storage\_LAYER\_100H245\_VES\_4D  
100x54x245



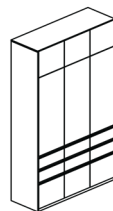
Storage\_LAYER\_100H245\_VES\_6D  
100x54x245



Storage\_LAYER\_150H245\_VES\_3D  
150x54x245



Storage\_LAYER\_150H245\_VES\_6D  
150x54x245



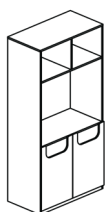
Storage\_LAYER\_150H245\_VES\_9D  
150x54x245

# DESIGNED BY MW DESIGN TEAM

Each Marwood product family is shaped with mobility, flexibility and smart assembly in mind—crafted to fit the layered needs of architectural projects.



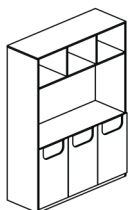
## DIMENSIONS



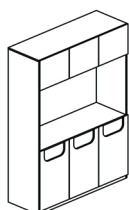
**Storage\_LAYER\_100H205\_T\_SO**  
100x54x205



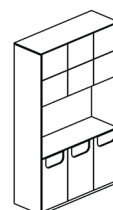
**Storage\_LAYER\_100H205\_T**  
100x54x205



**Storage\_LAYER\_150H205\_T\_SO**  
150x54x205



**Storage\_LAYER\_150H205\_T**  
150x54x205



**Storage\_LAYER\_150H245\_T**  
150x54x245

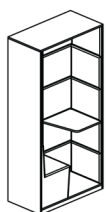


# DESIGNED BY MW DESIGN TEAM

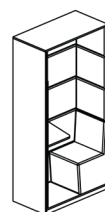
Each Marwood product family is shaped with mobility, flexibility and smart assembly in mind—crafted to fit the layered needs of architectural projects.



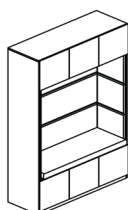
## DIMENSIONS



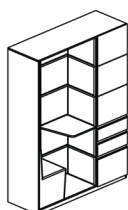
Storage\_LAYER\_100H205\_BTH\_R  
100x52x205



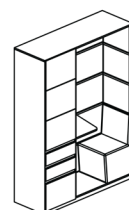
Storage\_LAYER\_100H205\_BTH\_L  
100x52x205



Storage\_LAYER\_150H205\_S  
150x57x205



Storage\_LAYER\_150H205\_BTH\_R  
150x54x205



Storage\_LAYER\_150H205\_BTH\_L  
150x54x205



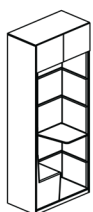
Storages (200)

# DESIGNED BY MW DESIGN TEAM

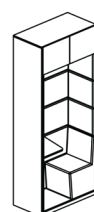
Each Marwood product family is shaped with mobility, flexibility and smart assembly in mind—crafted to fit the layered needs of architectural projects.



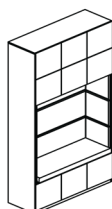
## DIMENSIONS



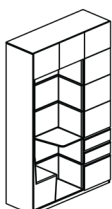
**Storage\_LAYER\_100H245\_BTH\_R**  
100x54x245



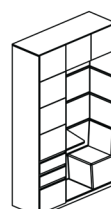
**Storage\_LAYER\_100H245\_BTH\_L**  
100x54x245



**Storage\_LAYER\_150H245\_S**  
150x57x245



**Storage\_LAYER\_150H245\_BTH\_R**  
150x54x245



**Storage\_LAYER\_150H245\_BTH\_L**  
150x54x245

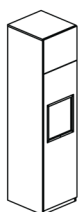


# DESIGNED BY MW DESIGN TEAM

Each Marwood product family is shaped with mobility, flexibility and smart assembly in mind—crafted to fit the layered needs of architectural projects.



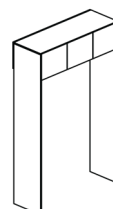
## DIMENSIONS



**Storage\_LAYER\_50H205\_WD**  
50x54x205



**Storage\_LAYER\_50H245\_WD**  
50x54x245



**Storage\_LAYER\_150H245\_G**  
150x56x245



TIMY



TIMY

Timy's functional design seamlessly adapts to any environment, making it an ideal decorative storage solution for offices, executive rooms, coworking spaces, and offices.

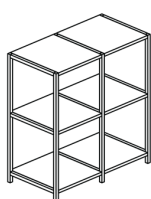
Its versatile style also suits hospitality areas, receptions, lobbies, and cafeterias, combining practicality with refined aesthetics.

# DESIGNED BY MUSTAFA TIMUR

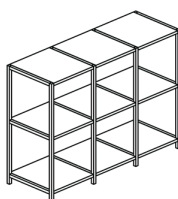
Each Marwood product family is shaped with mobility, flexibility and smart assembly in mind—crafted to fit the layered needs of architectural projects.



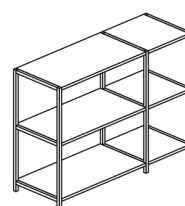
## DIMENSIONS



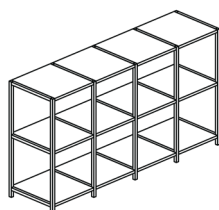
Timy\_Configuration\_1  
78X40X83



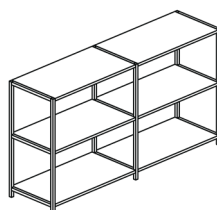
Timy\_Configuration\_2  
116X40X83



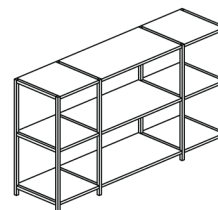
Timy\_Configuration\_3  
118X40X83



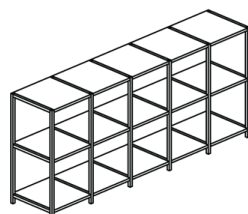
Timy\_Configuration\_4  
154X40X83



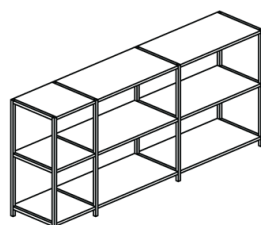
Timy\_Configuration\_5  
154X40X83



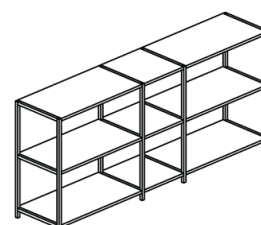
Timy\_Configuration\_6  
156X40X83



Timy\_Configuration\_7  
192X40X83



Timy\_Configuration\_8  
194X40X83



Timy\_Configuration\_9  
194X40X83

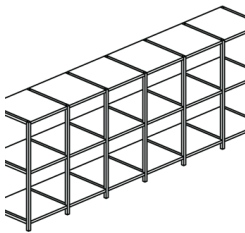


# DESIGNED BY MUSTAFA TIMUR

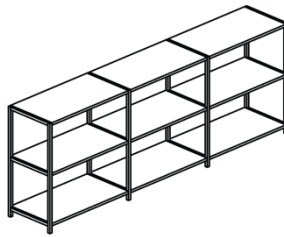
Each Marwood product family is shaped with mobility, flexibility and smart assembly in mind—crafted to fit the layered needs of architectural projects.



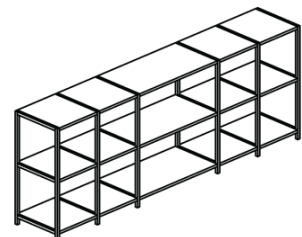
## DIMENSIONS



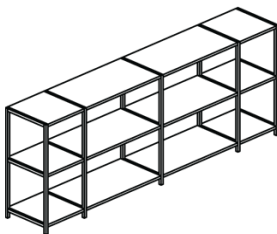
Timy\_Configuration\_10  
230X40X83



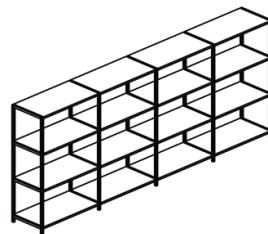
Timy\_Configuration\_11  
230X40X83



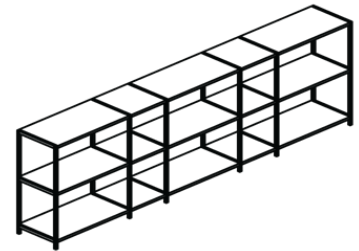
Timy\_Configuration\_12  
232X40X83



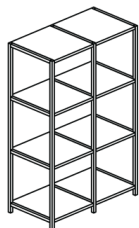
Timy\_Configuration\_14  
234X40X83



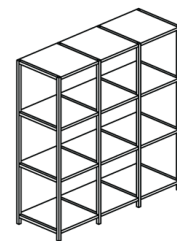
Timy\_Configuration\_15  
306X40X83



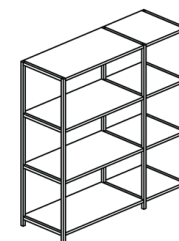
Timy\_Configuration\_16  
306X40X83



Timy\_Configuration\_17  
78X40X120



Timy\_Configuration\_18  
116X40X120



Timy\_Configuration\_19  
118X40X120

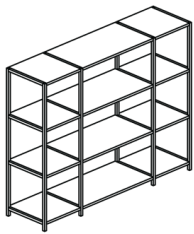


# DESIGNED BY MUSTAFA TIMUR

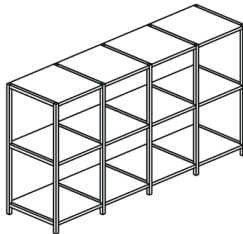
Each Marwood product family is shaped with mobility, flexibility and smart assembly in mind—crafted to fit the layered needs of architectural projects.



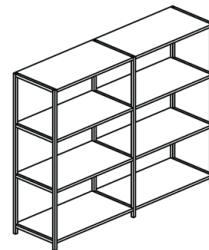
## DIMENSIONS



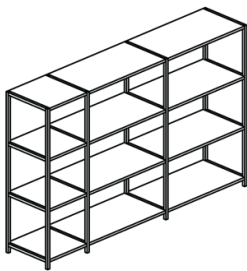
Timy\_Configuration\_20  
118X40X120



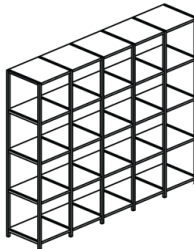
Timy\_Configuration\_21  
154X40X120



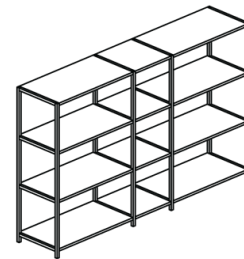
Timy\_Configuration\_22  
154X40X120



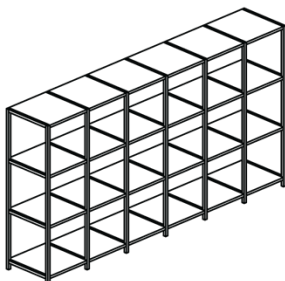
Timy\_Configuration\_23  
156X40X120



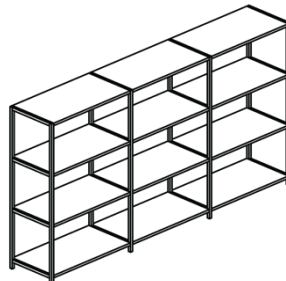
Timy\_Configuration\_24  
192X40X120



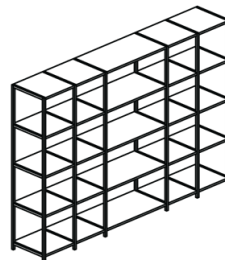
Timy\_Configuration\_25  
194X40X120



Timy\_Configuration\_26  
230X40X120



Timy\_Configuration\_27  
230X40X120



Timy\_Configuration\_28  
232X40X120

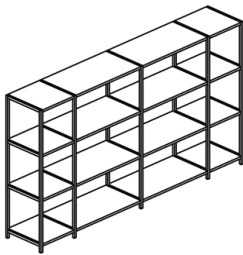


# DESIGNED BY MUSTAFA TIMUR

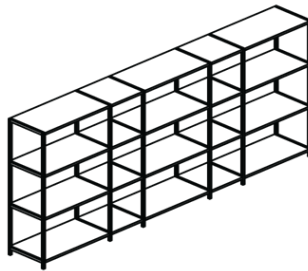
Each Marwood product family is shaped with mobility, flexibility and smart assembly in mind—crafted to fit the layered needs of architectural projects.



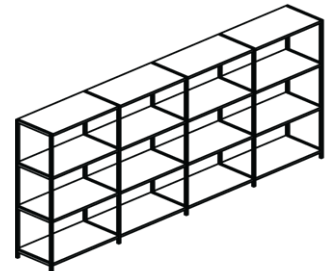
## DIMENSIONS



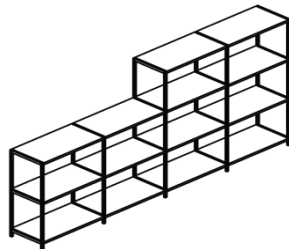
Timy\_Configuration\_29  
234X40X120



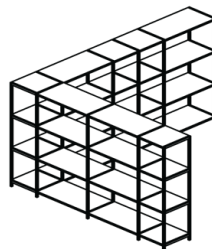
Timy\_Configuration\_31  
310X40X120



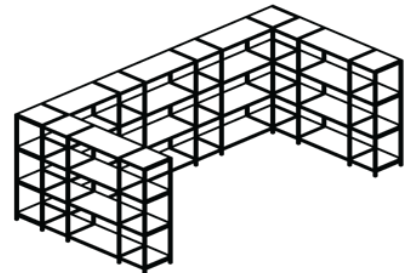
Timy\_Configuration\_32  
312X40X120



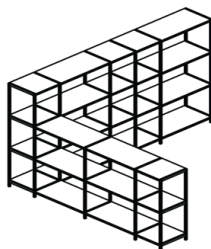
Timy\_Configuration\_33  
312X40X120



Timy\_Configuration\_34  
276X236X120



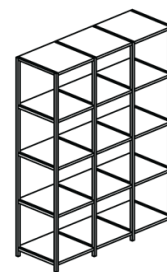
Timy\_Configuration\_35  
394X198X120



Timy\_Configuration\_36  
276X236X120



Timy\_Configuration\_38  
78X40X160



Timy\_Configuration\_39  
116X40X160

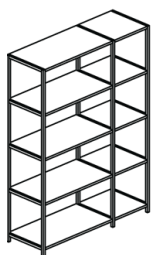


# DESIGNED BY MUSTAFA TIMUR

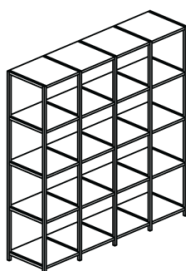
Each Marwood product family is shaped with mobility, flexibility and smart assembly in mind—crafted to fit the layered needs of architectural projects.



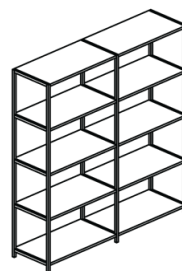
## DIMENSIONS



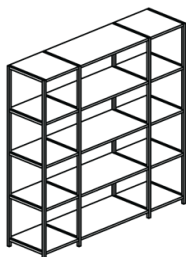
Timy\_Configuration\_40  
118X40X160



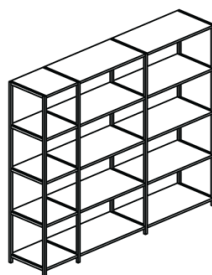
Timy\_Configuration\_41  
154X40X160



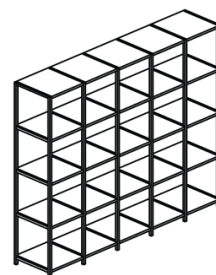
Timy\_Configuration\_42  
154X40X160



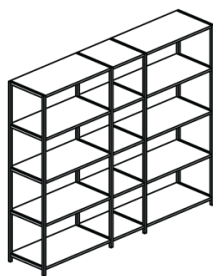
Timy\_Configuration\_43  
156X40X160



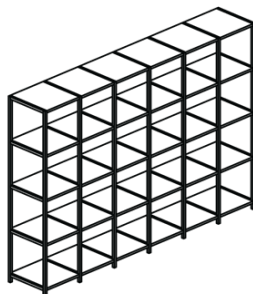
Timy\_Configuration\_44  
156X40X160



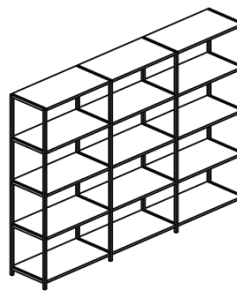
Timy\_Configuration\_45  
192X40X160



Timy\_Configuration\_46  
194X40X160



Timy\_Configuration\_49  
230X40X160



Timy\_Configuration\_50  
230X40X160

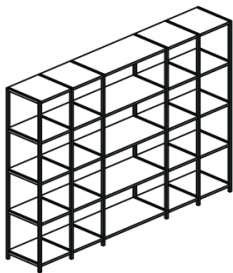


# DESIGNED BY MUSTAFA TIMUR

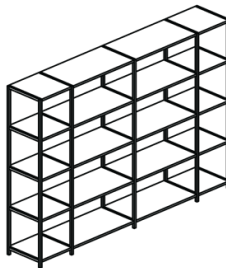
Each Marwood product family is shaped with mobility, flexibility and smart assembly in mind—crafted to fit the layered needs of architectural projects.



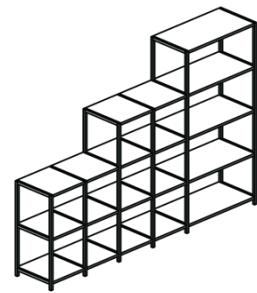
## DIMENSIONS



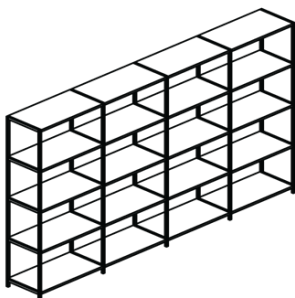
Timy\_Configuration\_51  
232X40X160



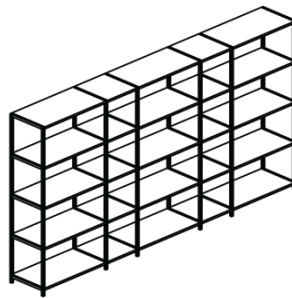
Timy\_Configuration\_52  
234X40X160



Timy\_Configuration\_53  
238X40X160




Timy\_Configuration\_54  
306X40X160



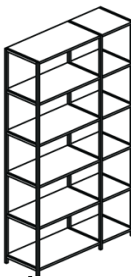
Timy\_Configuration\_55  
310X40X160




Timy\_Configuration\_56  
78X40X197



Timy\_Configuration\_57  
116X40X197



Timy\_Configuration\_58  
118X40X197



Timy\_Configuration\_59  
154X40X197



Storages

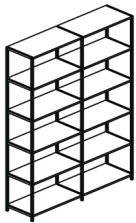
210

# DESIGNED BY MUSTAFA TIMUR

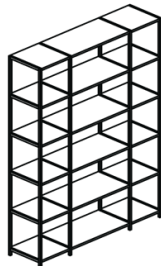
Each Marwood product family is shaped with mobility, flexibility and smart assembly in mind—crafted to fit the layered needs of architectural projects.



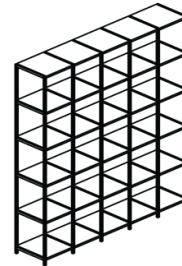
## DIMENSIONS



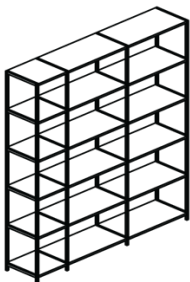
Timy\_Configuration\_60  
154X40X197



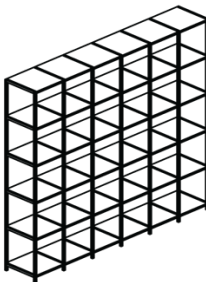
Timy\_Configuration\_61  
156X40X197



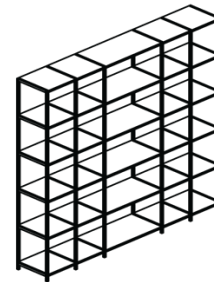
Timy\_Configuration\_62  
192X40X197



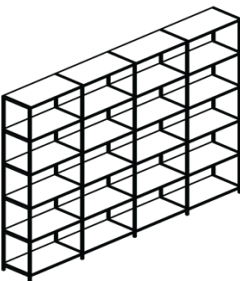
Timy\_Configuration\_64  
196X40X197



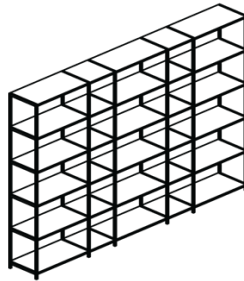
Timy\_Configuration\_66  
230X40X197



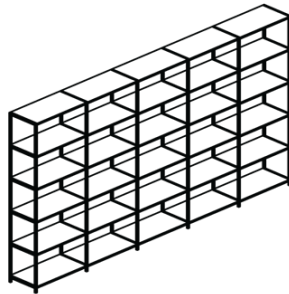
Timy\_Configuration\_68  
232X40X197



Timy\_Configuration\_68  
306X40X197



Timy\_Configuration\_71  
310X40X197



Timy\_Configuration\_73  
390X40X197



Storages

211

TIN



TIN

Tin offers a functional storage solution with its minimalist design and modular structure, making it ideal for offices, open-plan areas, or living spaces.

Easily customizable with different shelving options and block configurations, Tin allows the creation of both open and closed storage areas for flexible use.



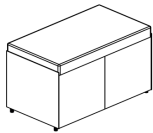
Storages (213)

# DESIGNED BY MUSTAFA TIMUR

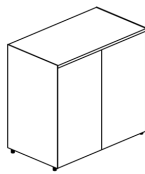
Each Marwood product family is shaped with mobility, flexibility and smart assembly in mind—crafted to fit the layered needs of architectural projects.



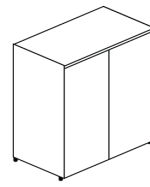
## DIMENSIONS



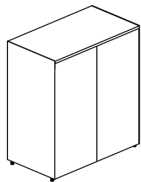
**Storage\_TIN\_BNC8045H45**  
80X45X45



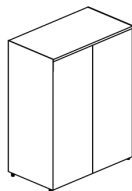
**Storage\_TIN\_CAB8045H75**  
80X45X75



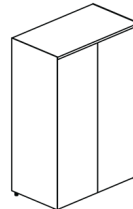
**Storage\_TIN\_CAB8045H80**  
80X45X80



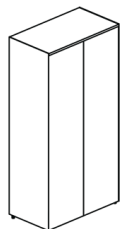
**Storage\_TIN\_CAB8045H90**  
80X45X90



**Storage\_TIN\_CAB8045H105**  
80X45X105



**Storage\_TIN\_CAB8045H120**  
80X45X120



**Storage\_TIN\_CAB8045H160**  
80X45X160



**Storage\_TIN\_CAB8045H200**  
80X45X200



Storages

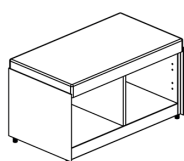
214

# DESIGNED BY MUSTAFA TIMUR

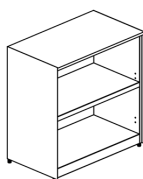
Each Marwood product family is shaped with mobility, flexibility and smart assembly in mind—crafted to fit the layered needs of architectural projects.



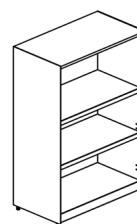
## DIMENSIONS



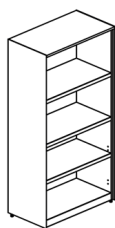
**Storage\_TIN\_BNO8045H45**  
80X45X45



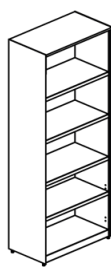
**Storage\_TIN\_CAF8045H80**  
80X45X80



**Storage\_TIN\_CAF8045H120**  
80X45X120



**Storage\_TIN\_CAF8045H160**  
80X45X160



**Storage\_TIN\_CAF8045H200**  
80X45X200

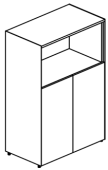


# DESIGNED BY MUSTAFA TIMUR

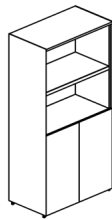
Each Marwood product family is shaped with mobility, flexibility and smart assembly in mind—crafted to fit the layered needs of architectural projects.



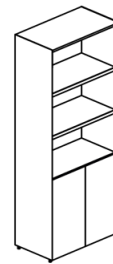
## DIMENSIONS



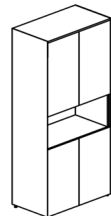
**Storage\_TIN\_CAS8045H120**  
80X45X120



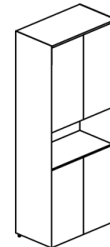
**Storage\_TIN\_CAS8045H160**  
80X45X160



**Storage\_TIN\_CAS8045H200**  
80X45X200



**Storage\_TIN\_CAM8045H160**  
80X45X160



**Storage\_TIN\_CAM8045H200**  
80X45X200

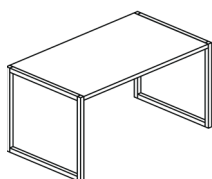


# DESIGNED BY MUSTAFA TIMUR

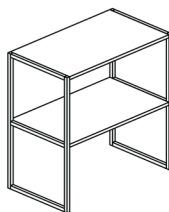
Each Marwood product family is shaped with mobility, flexibility and smart assembly in mind—crafted to fit the layered needs of architectural projects.



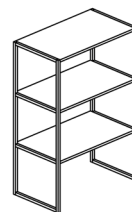
## DIMENSIONS



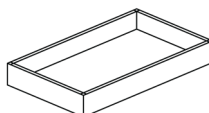
**Storage\_TIN\_ACS8045H40**  
80X45X40



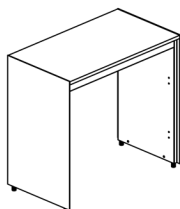
**Storage\_TIN\_ACS8045H80**  
80X45X80



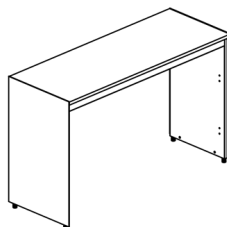
**Storage\_TIN\_ACS8045H120**  
80X45X120



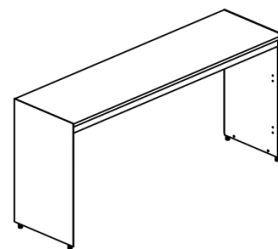
**Storage\_TIN\_ACP7645H10**  
76X45X10



**Storage\_TIN\_CAT8045H75**  
80X45X75



**Storage\_TIN\_CAT12045H75**  
120X45X75



**Storage\_TIN\_CAT16045H75**  
160X45X75



Storages

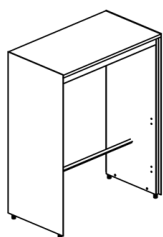
217

## DESIGNED BY MUSTAFA TIMUR

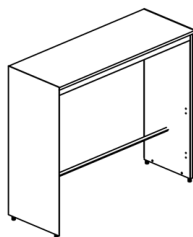
Each Marwood product family is shaped with mobility, flexibility and smart assembly in mind—crafted to fit the layered needs of architectural projects.



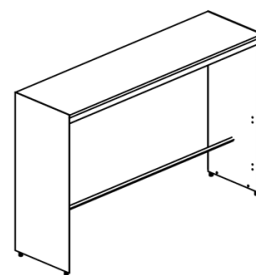
### DIMENSIONS



Storage\_TIN\_CAT8045H105  
80X45X105



Storage\_TIN\_CAT12045H105  
120X45X105



Storage\_TIN\_CAT16045H105  
160X45X105

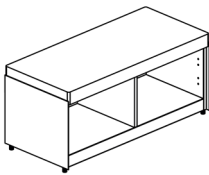


# DESIGNED BY MUSTAFA TIMUR

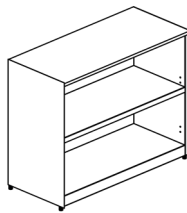
Each Marwood product family is shaped with mobility, flexibility and smart assembly in mind—crafted to fit the layered needs of architectural projects.



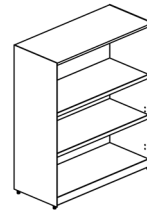
## DIMENSIONS



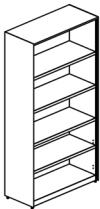
**Storage\_TIN\_BNO10045H45**  
100X45X45



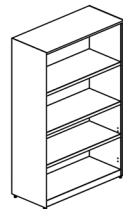
**Storage\_TIN\_CAF10045H80**  
100X45X80



**Storage\_TIN\_CAF10045H120**  
100X45X120



**Storage\_TIN\_CAF10045H200**  
100X45X200



**Storage\_TIN\_CAF10045H160**  
100X45X160

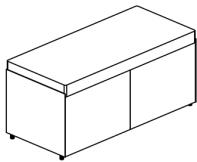


# DESIGNED BY MUSTAFA TIMUR

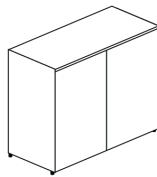
Each Marwood product family is shaped with mobility, flexibility and smart assembly in mind—crafted to fit the layered needs of architectural projects.



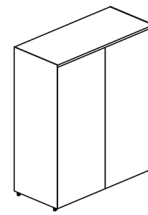
## DIMENSIONS



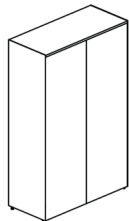
**Storage\_TIN\_BNC10045H45**  
100X45X45




**Storage\_TIN\_CAB10045H80**  
100X45X80



**Storage\_TIN\_CAB10045H120**  
100X45X120



**Storage\_TIN\_CAB10045H160**  
100X45X160



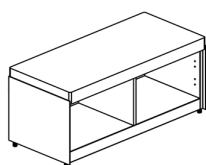
**Storage\_TIN\_CAB10045H200**  
100X45X200

# DESIGNED BY MUSTAFA TIMUR

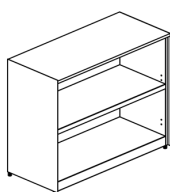
Each Marwood product family is shaped with mobility, flexibility and smart assembly in mind—crafted to fit the layered needs of architectural projects.



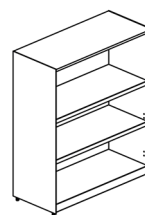
## DIMENSIONS



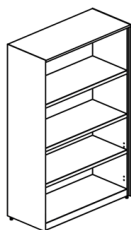
**Storage\_TIN\_BNO10045H45**  
100X45X45



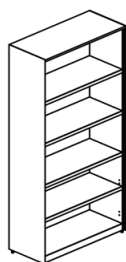
**Storage\_TIN\_CAF10045H80**  
100X45X80



**Storage\_TIN\_CAF10045H120**  
100X45X120



**Storage\_TIN\_CAF10045H160**  
100X45X160



**Storage\_TIN\_CAF10045H200**  
100X45X200



Storages

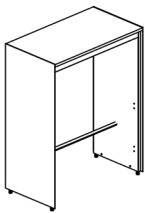
221

# DESIGNED BY MUSTAFA TIMUR

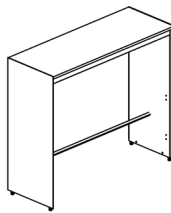
Each Marwood product family is shaped with mobility, flexibility and smart assembly in mind—crafted to fit the layered needs of architectural projects.



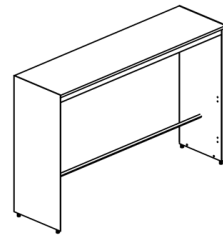
## DIMENSIONS



**Storage\_TIN\_CAT8045H105**  
80X45X105



**Storage\_TIN\_CAT12045H105**  
120X45X105



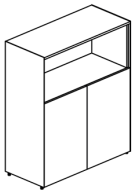
**Storage\_TIN\_CAT16045H105**  
160X45X105

# DESIGNED BY MUSTAFA TIMUR

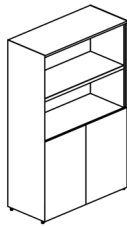
Each Marwood product family is shaped with mobility, flexibility and smart assembly in mind—crafted to fit the layered needs of architectural projects.



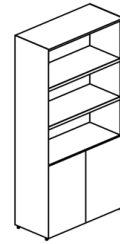
## DIMENSIONS



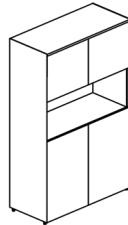
**Storage\_TIN\_CAS10045H120**  
100X45X120



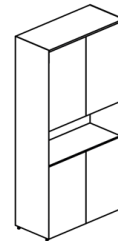
**Storage\_TIN\_CAS10045H160**  
100X45X160



**Storage\_TIN\_CAS10045H200**  
100X45X200



**Storage\_TIN\_CAM10045H160**  
100X45X160



**Storage\_TIN\_CAM10045H200**  
100X45X200



Storages

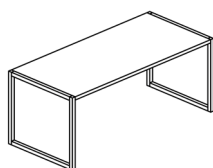
223

# DESIGNED BY MUSTAFA TIMUR

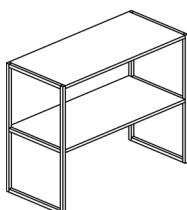
Each Marwood product family is shaped with mobility, flexibility and smart assembly in mind—crafted to fit the layered needs of architectural projects.



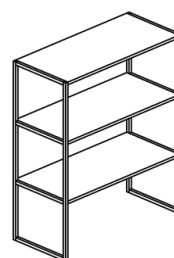
## DIMENSIONS



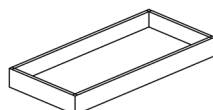
**Storage\_TIN\_ACS10045H40**  
100X45X40



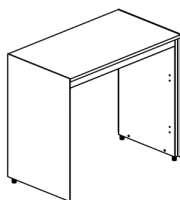
**Storage\_TIN\_ACS10045H80**  
100X45X80



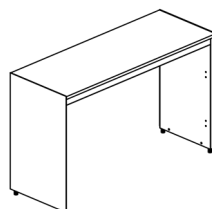
**Storage\_TIN\_ACS10045H120**  
100X45X80



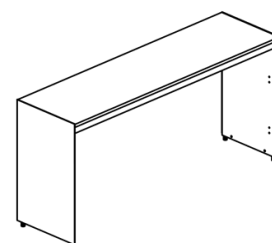
**Storage\_TIN\_ACP9545H10**  
96X45X10



**Storage\_TIN\_CAT8045H75**  
80X45X75



**Storage\_TIN\_CAT12045H75**  
120X45X75



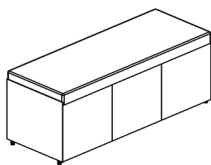
**Storage\_TIN\_CAT16045H75**  
160X45X75

# DESIGNED BY MUSTAFA TIMUR

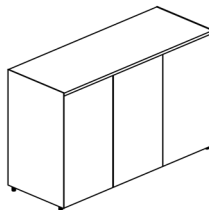
Each Marwood product family is shaped with mobility, flexibility and smart assembly in mind—crafted to fit the layered needs of architectural projects.



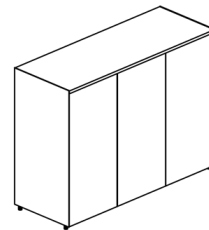
## DIMENSIONS



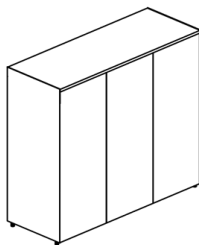
**Storage\_TIN\_BNC12045H45**  
120X45X45



**Storage\_TIN\_CAB12045H75**  
120X45X75



**Storage\_TIN\_CAB12045H90**  
120X45X90



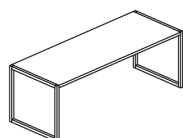
**Storage\_TIN\_CAB12045H105**  
120X45X105

# DESIGNED BY MUSTAFA TIMUR

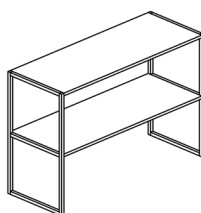
Each Marwood product family is shaped with mobility, flexibility and smart assembly in mind—crafted to fit the layered needs of architectural projects.



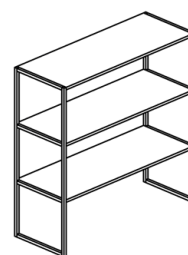
## DIMENSIONS



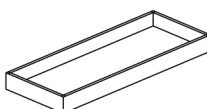
**Storage\_TIN\_ACS12045H40**  
120X45X40



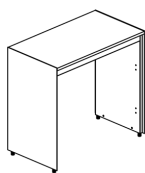
**Storage\_TIN\_ACS12045H80**  
120X45X80



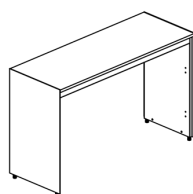
**Storage\_TIN\_ACS12045H120**  
120X45X120



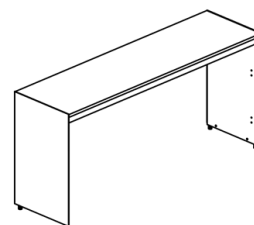
**Storage\_TIN\_ACP11545H10**  
115X45X10



**Storage\_TIN\_CAT8045H75**  
80X45X75



**Storage\_TIN\_CAT12045H75**  
120X45X75



**Storage\_TIN\_CAT16045H75**  
160X45X75

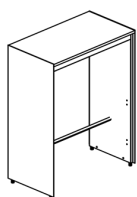


## DESIGNED BY MUSTAFA TIMUR

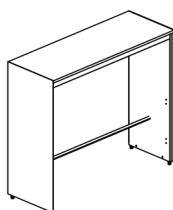
Each Marwood product family is shaped with mobility, flexibility and smart assembly in mind—crafted to fit the layered needs of architectural projects.



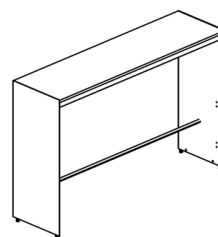
### DIMENSIONS



**Storage\_TIN\_CAT8045H105**  
80X45X105



**Storage\_TIN\_CAT12045H105**  
120X45X105



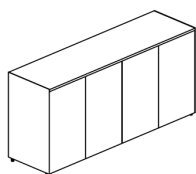
**Storage\_TIN\_CAT16045H105**  
160X45X105

# DESIGNED BY MUSTAFA TIMUR

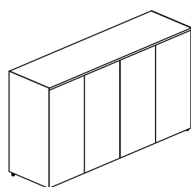
Each Marwood product family is shaped with mobility, flexibility and smart assembly in mind—crafted to fit the layered needs of architectural projects.



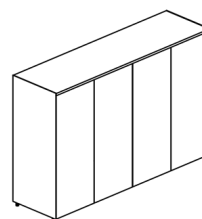
## DIMENSIONS



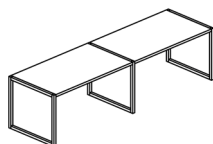
**Storage\_TIN\_CAB16045H75**  
160X45X75



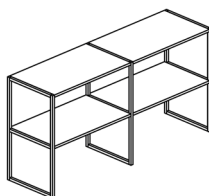
**Storage\_TIN\_CAB16045H90**  
160X45X90



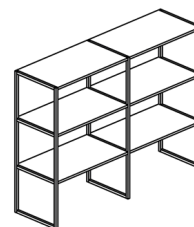
**Storage\_TIN\_CAB16045H105**  
160X45X105



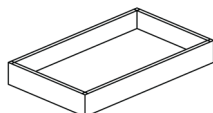
**Storage\_TIN\_ACS16045H40**  
160X45X40



**Storage\_TIN\_ACS16045H80**  
160X45X80



**Storage\_TIN\_ACS16045H120**  
160X45X120



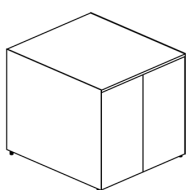
**Storage\_TIN\_ACP7545H10**  
77X45X10

# DESIGNED BY MUSTAFA TIMUR

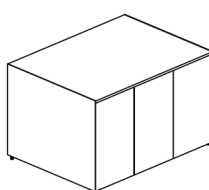
Each Marwood product family is shaped with mobility, flexibility and smart assembly in mind—crafted to fit the layered needs of architectural projects.



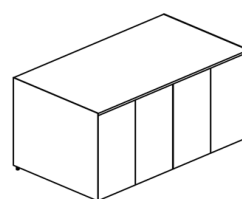
## DIMENSIONS



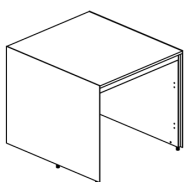
**Storage\_TIN\_CAB8090H75**  
80X90X75



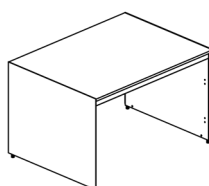
**Storage\_TIN\_CAB12090H75**  
120X90X75



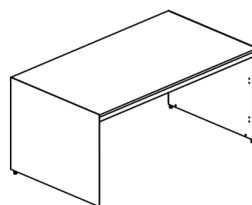
**Storage\_TIN\_CAB16090H75**  
160X90X75



**Storage\_TIN\_CAT8090H75**  
80X90X75



**Storage\_TIN\_CAT12090H75**  
120X90X75



**Storage\_TIN\_CAT16090H75**  
160X90X75

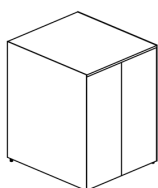


# DESIGNED BY MUSTAFA TIMUR

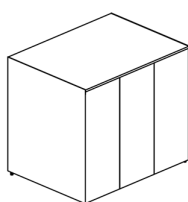
Each Marwood product family is shaped with mobility, flexibility and smart assembly in mind—crafted to fit the layered needs of architectural projects.



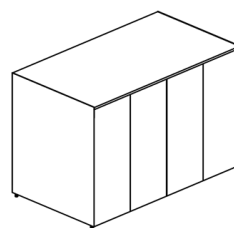
## DIMENSIONS



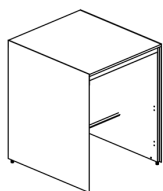
**Storage\_TIN\_CAB8090H105**  
80X90X105



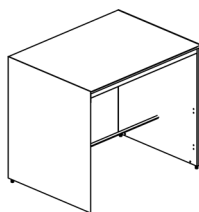
**Storage\_TIN\_CAB12090H105**  
120X90X105



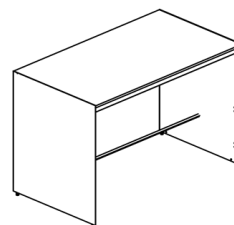
**Storage\_TIN\_CAB16090H105**  
160X90X105



**Storage\_TIN\_CAT8090H105**  
80X90X105



**Storage\_TIN\_CAT12090H105**  
120X90X105



**Storage\_TIN\_CAT16090H105**  
160X90X105

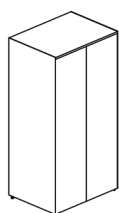


# DESIGNED BY MUSTAFA TIMUR

Each Marwood product family is shaped with mobility, flexibility and smart assembly in mind—crafted to fit the layered needs of architectural projects.



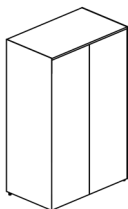
## DIMENSIONS



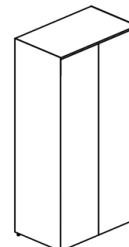
**Storage\_TIN\_VES8060H160**  
80X60X160



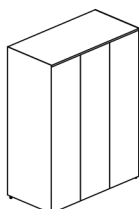
**Storage\_TIN\_VES8060H200**  
80X60X200



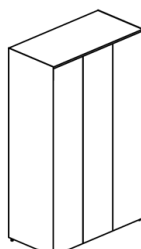
**Storage\_TIN\_VES10060H160**  
100X60X160



**Storage\_TIN\_VES10060H200**  
100X60X200



**Storage\_TIN\_VES12060H160**  
120X60X160



**Storage\_TIN\_VES12060H200**  
120X60X200



Storages

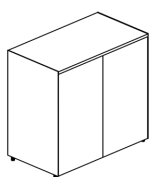
231

# DESIGNED BY MUSTAFA TIMUR

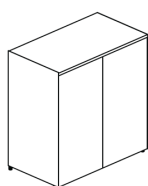
Each Marwood product family is shaped with mobility, flexibility and smart assembly in mind—crafted to fit the layered needs of architectural projects.



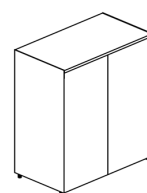
## DIMENSIONS



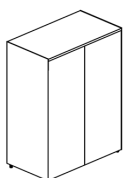
**Storage\_TIN\_CAB8045H75**  
80X45X75



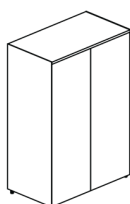
**Storage\_TIN\_CAB8045H80**  
80X45X80



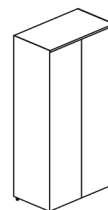
**Storage\_TIN\_CAB8045H90**  
80X45X90



**Storage\_TIN\_CAB8045H105**  
80X45X105



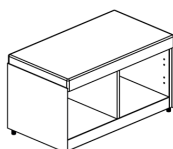
**Storage\_TIN\_CAB8045H120**  
80X45X120



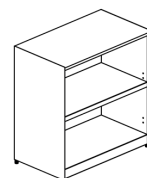
**Storage\_TIN\_CAB8045H160**  
80X45X160



**Storage\_TIN\_CAB8045H200**  
80X45X200



**Storage\_TIN\_BNO8045H45**  
80X45X45



**Storage\_TIN\_CAF8045H80**  
80X45X80

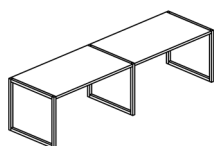


# DESIGNED BY MUSTAFA TIMUR

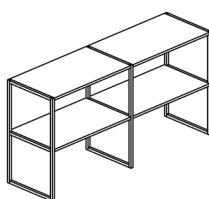
Each Marwood product family is shaped with mobility, flexibility and smart assembly in mind—crafted to fit the layered needs of architectural projects.



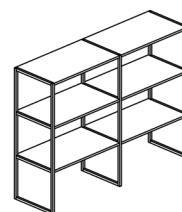
## DIMENSIONS



Storage\_TIN\_ACS16045H40  
160X45X40



Storage\_TIN\_ACS16045H80  
160X45X80



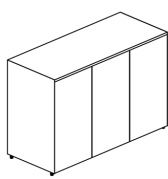
Storage\_TIN\_ACS16045H120  
160X45X120

# DESIGNED BY MUSTAFA TIMUR

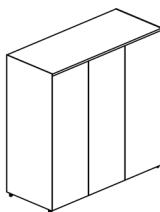
Each Marwood product family is shaped with mobility, flexibility and smart assembly in mind—crafted to fit the layered needs of architectural projects.



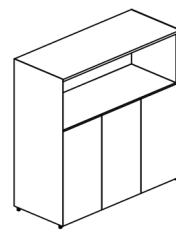
## DIMENSIONS



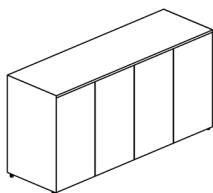
**Storage\_TIN\_CNS12050H80**  
120X50X80



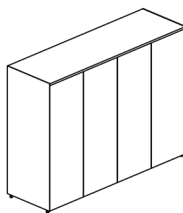
**Storage\_TIN\_CNS12050H120**  
120X50X120



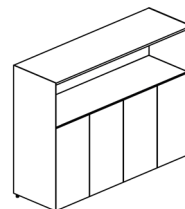
**Storage\_TIN\_CNO12050H120**  
120X50X120



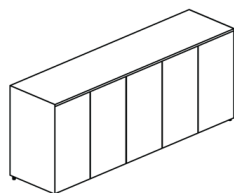
**Storage\_TIN\_CNS16050H80**  
160X50X80



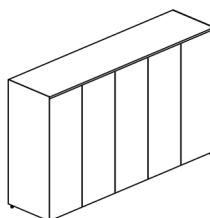
**Storage\_TIN\_CNS16050H120**  
160X50X120



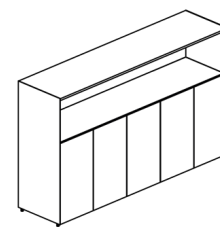
**Storage\_TIN\_CNO16050H120**  
160X50X120



**Storage\_TIN\_CNS20050H80**  
200X50X80



**Storage\_TIN\_CNS20050H120**  
200X50X120



**Storage\_TIN\_CNO20050H120**  
200X50X120

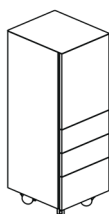


# DESIGNED BY MUSTAFA TIMUR

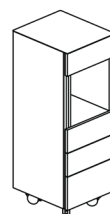
Each Marwood product family is shaped with mobility, flexibility and smart assembly in mind—crafted to fit the layered needs of architectural projects.



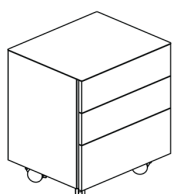
## DIMENSIONS



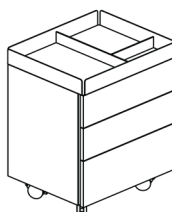
**Storage\_TIN\_CON4045H110**  
40x45x110



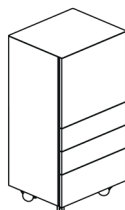
**Storage\_TIN\_COS4045H110**  
40x45x110



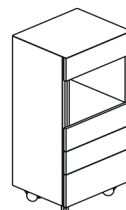
**Storage\_TIN\_CON5545H61**  
55x45x61



**Storage\_TIN\_COT5545H68**  
55x45x68



**Storage\_TIN\_CON5545H110**  
55x45x110



**Storage\_TIN\_COS5545H110**  
55x45x110

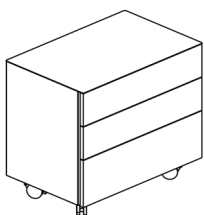


# DESIGNED BY MUSTAFA TIMUR

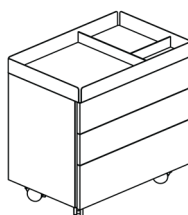
Each Marwood product family is shaped with mobility, flexibility and smart assembly in mind—crafted to fit the layered needs of architectural projects.



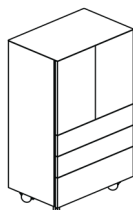
## DIMENSIONS



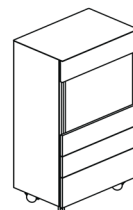
**Storage\_TIN\_CON7045H61**  
70x45x61



**Storage\_TIN\_COT7045H68**  
70x45x68



**Storage\_TIN\_CON7045H110**  
70x45x110



**Storage\_TIN\_COS7045H110**  
70x45x110





 PEDESTALS



## PEDESTALS

Cage	239
Silver	242
Tin	245
Sydney	248

C A G E



## CAGE

Cage Storage offers endless possibilities for organizing your living or office space. Its modular frame creates both vertical and horizontal layers, providing flexible storage solutions that evolve with your needs.

Available in 13 metal colors, you can mix and match panels and finishes to suit your style. Whether you're looking for a shelving system for your home or a functional storage solution for your office, Cage Storage has you covered.

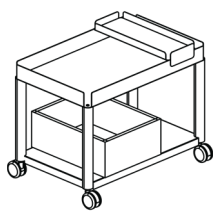


## DESIGNED BY MUSTAFA TIMUR

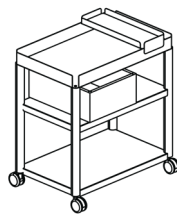
Each Marwood product family is shaped with mobility, flexibility and smart assembly in mind—crafted to fit the layered needs of architectural projects.



### DIMENSIONS



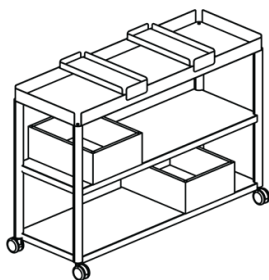
Storage\_Cage\_TRL6440H48  
64x40x48



Storage\_Cage\_TRL6440H69  
64x40x69



Storage\_Cage\_TRL6440H79  
64x40x79



Storage\_Cage\_TRL11540H79  
115x40x79



SILVER



## SILVER

Silver Pedestal combines simplicity at its core with elegance and functionality for modern offices.

Available in various sizes, it offers flexible solutions to fit your workspace and enhances office organization.



# DESIGNED BY MW DESIGN TEAM

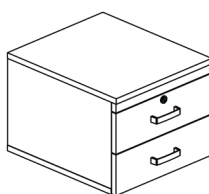
Each Marwood product family is shaped with mobility, flexibility and smart assembly in mind—crafted to fit the layered needs of architectural projects.



## DIMENSIONS



**Pedestal\_SLV\_4045H58**  
40x45x58



**Pedestal\_SLV\_4045H32**  
40x45x32



TIN



TIN

The Tin pedestal brings organization to workspaces with its compact form and refined design.

Offering a practical storage solution for documents and personal items through its drawer module, it is also easy to move thanks to its mobile castor base.

Tin pedestal meets both the functional and aesthetic needs of modern offices.



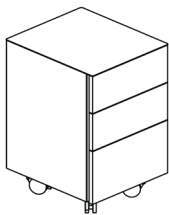
Pedestals (246)

# DESIGNED BY MUSTAFA TIMUR

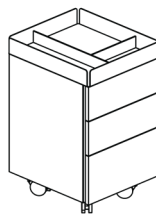
Each Marwood product family is shaped with mobility, flexibility and smart assembly in mind—crafted to fit the layered needs of architectural projects.



## DIMENSIONS



Storage\_TIN\_CON4045H61  
40X45X61



Storage\_TIN\_COT4045H68  
40X45X68



SYDNEY



## SYDNEY

The Sydney drawer pedestal offers a practical solution for office organization with its compact design.

The cushioned version doubles as a seating unit, combining comfort and functionality.

Equipped with wheels, it can be easily moved and integrated into various settings.

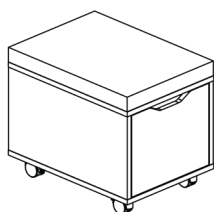


# DESIGNED BY MW DESIGN TEAM

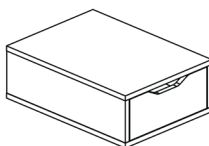
Each Marwood product family is shaped with mobility, flexibility and smart assembly in mind—crafted to fit the layered needs of architectural projects.



## DIMENSIONS



**Pedestal\_SDY\_4055H44**  
44x55x44



**Pedestal\_SDY\_4555H19**  
45x55x19





## SIDEBOARDS



## SIDEBOARDS

Tin	253
Planet	256
Geo	259
Silver	262
Work	265

TIN



## TIN

The Tin console is a complementary element of modern offices with its clean lines and compact form.

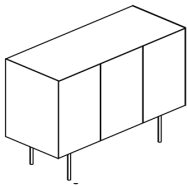
With its functional design, it stands out as a decorative storage solution across various environments, from executive rooms to shared workspaces.

## DESIGNED BY MUSTAFA TİMUR

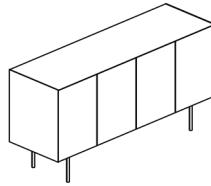
Each Marwood product family is shaped with mobility, flexibility and smart assembly in mind—crafted to fit the layered needs of architectural projects.



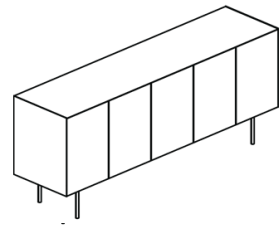
### DIMENSIONS



**Storage\_TIN\_CNL12050H80**  
120X50X80



**Storage\_TIN\_CNL16050H80**  
160X50X80



**Storage\_TIN\_CNL20050H80**  
200X50X80



PLANET



## PLANET

Planet consoles offer modular solutions that combine functionality and aesthetics in workspaces.

Featuring durable aluminum frames and easy assembly, they adapt perfectly to the needs of modern offices.

With a wide range of colors and materials, they integrate seamlessly into any design.

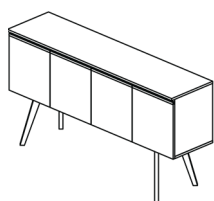


## DESIGNED BY MW DESIGN TEAM

Each Marwood product family is shaped with mobility, flexibility and smart assembly in mind—crafted to fit the layered needs of architectural projects.



### DIMENSIONS



EXECUTIVE\_STORAGE\_Planet\_CNSL180  
180x45x95



G E O



G E O

The Geo console is a stylish and functional complement for modern offices. Its modular design allows easy adaptation to various workspaces and needs.

With its elegant design, it adds both aesthetics and practicality to your workspace, providing efficient storage and organization solutions.



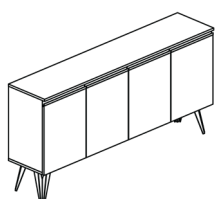
Sideboards (260)

## DESIGNED BY MW DESIGN TEAM

Each Marwood product family is shaped with mobility, flexibility and smart assembly in mind—crafted to fit the layered needs of architectural projects.



### DIMENSIONS



EXECUTIVE\_STORAGE\_Geo\_CNSL180  
180x39x90



SILVER




## SILVER

Silver console adds an elegant touch to modern office spaces with its clean and balanced design. Prioritizing functionality with its spacious storage capacity,

Silver offers an aesthetic and practical solution for executive offices and shared workspaces alike.

Its minimal lines create visual harmony while different size options allow flexibility for various needs.

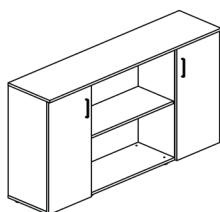


## DESIGNED BY MW DESIGN TEAM

Each Marwood product family is shaped with mobility, flexibility and smart assembly in mind—crafted to fit the layered needs of architectural projects.



### DIMENSIONS



Storage\_SLV\_CAS16040H87  
160x40x87



W O R K



## WORK

Discover the Work Cabinet from our Basic Cabinet Collection, where simplicity meets functionality.

This elegantly designed cabinet offers optimized dimensions to fulfill your essential workspace needs while enhancing the overall aesthetic of your environment.

Personalize your selection with a selection of wood panel finishes from the Marwood collection for a tailored touch.

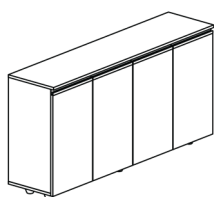


## DESIGNED BY MW DESIGN TEAM

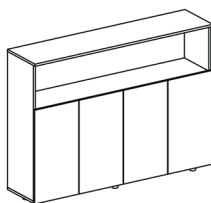
Each Marwood product family is shaped with mobility, flexibility and smart assembly in mind—crafted to fit the layered needs of architectural projects.



### DIMENSIONS



EXECUTIVE\_STORAGE\_WorkFullcover\_CNSU160  
160x39x78



EXECUTIVE\_STORAGE\_WorkSemicover\_CNSU160  
160x39x116





## CAFE & BAR TABLES



## CAFE & BAR TABLES

Cage	270
Pipe	274
Denis	278
Sail	282
Planet R	285
Planet	288
Slide	291
Steel	294

C A G E



## CAGE

Cage café and bar tables blend industrial elegance with modern simplicity, adding a dynamic character to any space.

With high and low table options, they offer flexible solutions for everything from casual gatherings to individual use.

The modular design adapts easily to various seating layouts, while customizable leg styles and tabletop finishes complement the overall atmosphere.



# DESIGNED BY MUSTAFA TİMUR

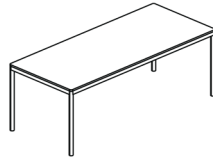
Each Marwood product family is shaped with mobility, flexibility and smart assembly in mind—crafted to fit the layered needs of architectural projects.



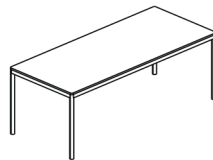
## DIMENSIONS



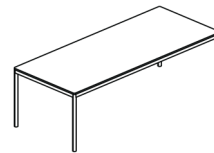
**Desk\_Cage\_C120100**  
120x100x75



**Desk\_Cage\_C140100**  
140x100x75



**Desk\_Cage\_C160100**  
160x100x75



**Desk\_Cage\_C180100**  
180x100x75

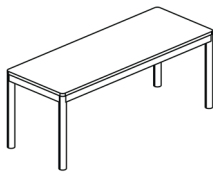


# DESIGNED BY MUSTAFA TİMUR

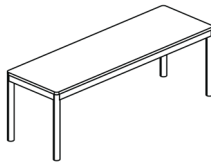
Each Marwood product family is shaped with mobility, flexibility and smart assembly in mind—crafted to fit the layered needs of architectural projects.



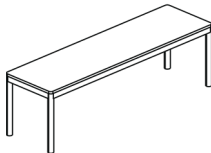
## DIMENSIONS



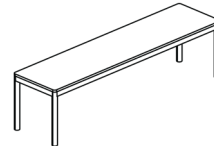
**Seating\_Cage\_BNC12045H47**  
120x45x47



**Seating\_Cage\_BNC14045H47**  
140x45x47



**Seating\_Cage\_BNC16045H47**  
160x45x47



**Seating\_Cage\_BNC18045H47**  
180x45x47



PIPE



## PIPE

Introducing the Pipe Table Collection: where sleek minimalism meets versatility.

Offered in multiple shapes and heights, this collection enhances any modern space while allowing for custom finishes that reflect your unique style.

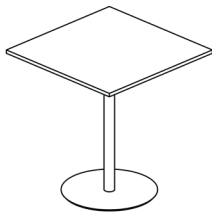


# DESIGNED BY MUSTAFA TIMUR

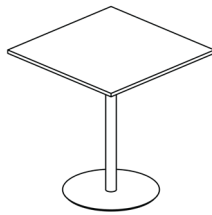
Each Marwood product family is shaped with mobility, flexibility and smart assembly in mind—crafted to fit the layered needs of architectural projects.



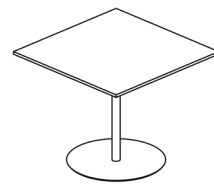
## DIMENSIONS




Cafe Table\_Pipe\_6060H75  
60x60x75



Cafe Table\_Pipe\_8080H75  
80x80x75




Cafe Table\_Pipe\_100100H75  
100x100x75




Cafe Table\_Pipe\_Ø60H75  
Ø:60 H:75



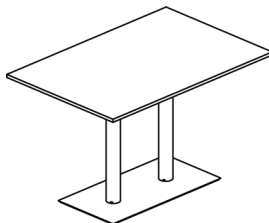
Cafe Table\_Pipe\_Ø80H75  
Ø:80 H:75



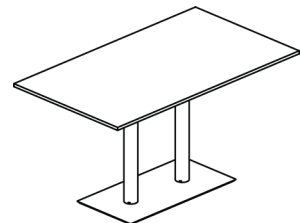
Cafe Table\_Pipe\_Ø100H75  
Ø:100 H:75



Cafe Table\_Pipe\_Ø120H75  
Ø:120 H:75



Cafe Table\_Pipe\_12080H75  
120x80x75



Cafe Table\_Pipe\_14080H75  
140x80x75




## DESIGNED BY MUSTAFA TİMUR


Each Marwood product family is shaped with mobility, flexibility and smart assembly in mind—crafted to fit the layered needs of architectural projects.



### DIMENSIONS



Cafe Table\_Pipe\_Ellipse\_14080H75  
140x80x75



Cafe Table\_Pipe\_Ellipse\_180110H75  
160x80x75



DENIS



## DENIS

Designed with the dynamics of modern work culture in mind, Denis offers innovative meeting solutions for diverse settings—from corporate offices to creative workspaces.

Its iconic conical legs and polygonal base, crafted with advanced metal bending techniques, create a stylish and functional workspace.

Featuring intelligent cable management and available in bistro, bar, and standard sizes, Denis adds a sculptural touch to meeting and break areas.

Beyond offices, it adapts seamlessly to cafés, hotels, educational institutions, and exhibition spaces.

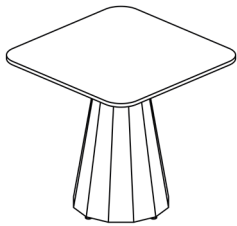


# DESIGNED BY MUSTAFA TİMUR

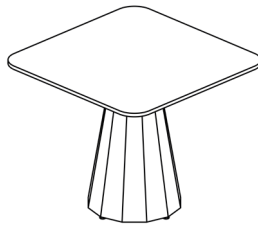
Each Marwood product family is shaped with mobility, flexibility and smart assembly in mind—crafted to fit the layered needs of architectural projects.




## DIMENSIONS




DESK\_Denis\_CT8080  
80x80x75



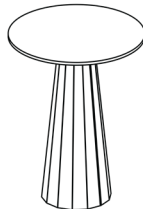
DESK\_Denis\_CT9090  
90x90x75




DESK\_Denis\_CT80  
Ø:80 H:75



DESK\_Denis\_CT90  
Ø:90 H:75



DESK\_Denis\_RHT80  
Ø:80 H:105



DESK\_Denis\_RHT110  
Ø:110 H:105



# DESIGNED BY MUSTAFA TİMUR


Each Marwood product family is shaped with mobility, flexibility and smart assembly in mind—crafted to fit the layered needs of architectural projects.




## DIMENSIONS



**DESK\_Denis\_RHT18080**  
180x80x105




**DESK\_Denis\_RHT24080**  
240x80x105




**DESK\_Denis\_RHT24080**  
240x110x105



**DESK\_Denis\_MHT18080**  
180x80x105



**DESK\_Denis\_MHT24080**  
240x80x105



**DESK\_Denis\_MHT240110**  
240x110x105



Cafe & Bar Tables

281

SAIL



## SAIL

Sail cafe bar table brings sleek, modern design to social and collaborative spaces.

Featuring ship-bow-style aluminum edges and an elevated surface, it creates a light and stylish atmosphere.

With flexible configurations and practical storage options, Sail adapts perfectly to vibrant café and bar environments.



## DESIGNED BY MW DESIGN TEAM

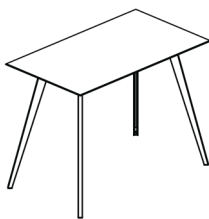
Each Marwood product family is shaped with mobility, flexibility and smart assembly in mind—crafted to fit the layered needs of architectural projects.




### DIMENSIONS



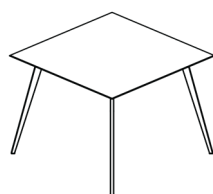
**DESK\_Sail\_HD14080**  
140x80x105



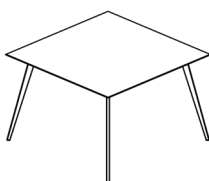
**DESK\_Sail\_HD16080**  
160x80x105



**DESK\_Sail\_HD18080**  
180x80x105



**DESK\_Sail\_HD140140**  
140x140x105



**DESK\_Sail\_HD160160**  
160x160x105



PLANET R



## PLANET R

Planet R cafe bar table offers a smooth, rounded design inspired by organic forms, creating a welcoming and ergonomic space for socializing.

Its sturdy aluminum frame and customizable finishes bring both durability and style to café and bar environments, perfectly blending function with modern aesthetics.



## DESIGNED BY MW DESIGN TEAM


Each Marwood product family is shaped with mobility, flexibility and smart assembly in mind—crafted to fit the layered needs of architectural projects.




### DIMENSIONS



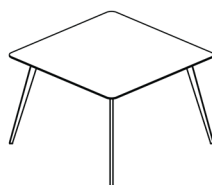
**DESK\_PlanetR\_HD14080**  
140x80x105



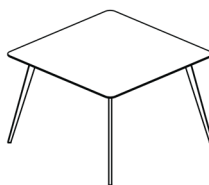
**DESK\_PlanetR\_HD16080**  
160x80x105



**DESK\_PlanetR\_HD18080**  
180x80x105



**DESK\_PlanetR\_HD140140**  
140x140x105



**DESK\_PlanetR\_HD160160**  
160x160x105



PLANET



## PLANET

Planet cafe bar table combines sleek, rounded edges with a sturdy aluminum frame, offering a comfortable and stylish spot for casual meetings and social gatherings.

Its customizable finishes and ergonomic design make it ideal for dynamic café and bar environments.




## DESIGNED BY MW DESIGN TEAM

Each Marwood product family is shaped with mobility, flexibility and smart assembly in mind—crafted to fit the layered needs of architectural projects.



### DIMENSIONS



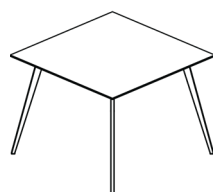
**DESK\_Planet\_HD14080**  
140x80x105



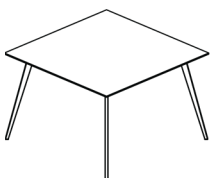
**DESK\_Planet\_HD16080**  
160x80x105



**DESK\_Planet\_HD18080**  
180x80x105



**DESK\_Planet\_HD140140**  
140x140x105



**DESK\_Planet\_HD160160**  
160x160x105



SLIDE



## SLIDE

Slide cafe and bar tables are sleek and durable solutions designed for modern cafes and bars.

Its innovative cable management system ensures a neat and functional experience.

The compact design offers practicality and style in social settings, while maintaining a modern aesthetic.



## DESIGNED BY MW DESIGN TEAM

Each Marwood product family is shaped with mobility, flexibility and smart assembly in mind—crafted to fit the layered needs of architectural projects.



### DIMENSIONS



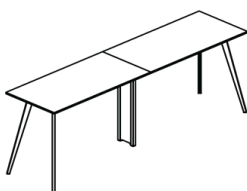
**DESK\_Slide\_HD14080**  
140x80x105




**DESK\_Slide\_HD16080**  
160x80x105



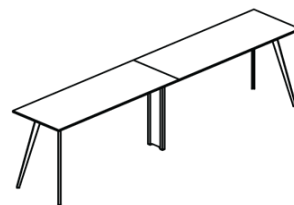
**DESK\_Slide\_HD18080**  
180x80x105



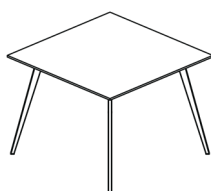
**DESK\_Slide\_HD32080**  
320x80x105



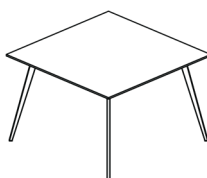
**DESK\_Slide\_HD36080**  
360x80x105



**DESK\_Slide\_HD42080**  
420x80x105



**DESK\_Slide\_HD140140**  
140x140x105



**DESK\_Slide\_HD160160**  
160x160x105



STEEL



## STEEL

Steel is an ideal table for modern café and bar spaces, featuring a sturdy structure and integrated support system.

Its modular design allows versatile configurations, offering a durable and stylish solution.

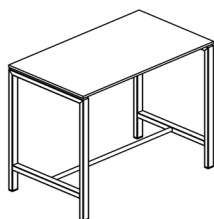


## DESIGNED BY MW DESIGN TEAM

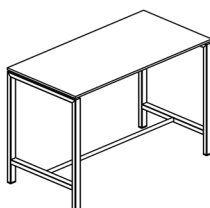
Each Marwood product family is shaped with mobility, flexibility and smart assembly in mind—crafted to fit the layered needs of architectural projects.



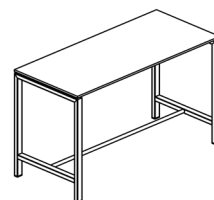
### DIMENSIONS



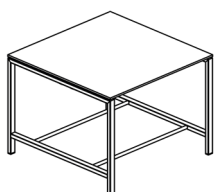
**DESK\_Steel\_HD14080**  
140x80x105



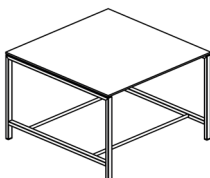
**DESK\_Steel\_HD16080**  
160x80x105



**DESK\_Steel\_HD18080**  
180x80x105



**DESK\_Steel\_HD140140**  
140x140x105



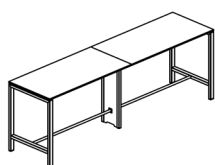
**DESK\_Steel\_HD160160**  
160x160x105

## DESIGNED BY MW DESIGN TEAM

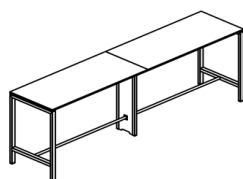
Each Marwood product family is shaped with mobility, flexibility and smart assembly in mind—crafted to fit the layered needs of architectural projects.



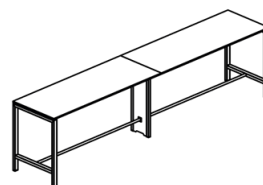
### DIMENSIONS



DESK\_Steel\_HD32080  
320x80x105



DESK\_Steel\_HD36080  
360x80x105



DESK\_Steel\_HD42080  
420x80x105





## COFFEE TABLES






## COFFEE TABLES

Origo	3 0 1
Stone	3 0 3
Pipe	3 0 6
Slide	3 1 0
Prime	3 1 3
Deluxe	3 1 6
Dublex	3 1 9
Motto	3 2 2
Portfoy	3 2 5

ORIGO



ORIGO

Origo is a flexible and modern collection, ideal for offices and waiting areas. Its modular design and various poufs, benches, and tables fit seamlessly into any space.

With a wide range of fabric and color options, it adds elegance and warmth to interiors.

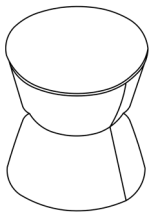
Origo creates inviting and functional shared environments.

# DESIGNED BY MUSTAFA TİMUR

Each Marwood product family is shaped with mobility, flexibility and smart assembly in mind—crafted to fit the layered needs of architectural projects.




## DIMENSIONS



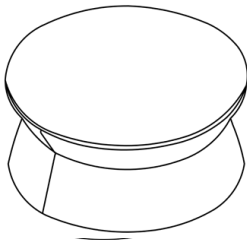
COFFEETABLE\_ORIGO\_R42H46  
Ø: 42 H:46



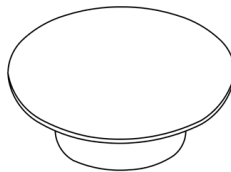
COFFEETABLE\_ORIGO\_R45H37  
Ø: 42 H:37



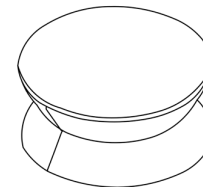
COFFEETABLE\_ORIGO\_R60H37  
Ø: 60 H:37



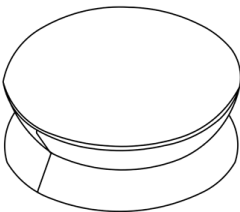
COFFEETABLE\_ORIGO\_R80H37  
Ø: 80 H:37



COFFEETABLE\_ORIGO\_R70H25  
Ø: 70 H:37



COFFEETABLE\_ORIGO\_R60H28  
Ø: 60 H:28



COFFEETABLE\_ORIGO\_R80H28  
Ø: 80 H:28



STONE



STONE

Introducing the Stone Coffee Table Collection: where artistic design meets functionality.

With sculptural tabletops and a robust base, this collection enhances any space while offering customizable finishes to reflect your unique style.

# DESIGNED BY MUSTAFA TİMUR

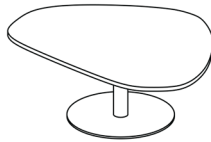
Each Marwood product family is shaped with mobility, flexibility and smart assembly in mind—crafted to fit the layered needs of architectural projects.



## DIMENSIONS



COFFE TABLE\_Stone\_7055H45  
70x55x45



COFFE TABLE\_Stone\_9570H35  
95x70x35



PIPE



## PIPE

The Pipe Coffee Table Collection offers an elegant design that fits seamlessly into any space with its round base and clean lines.

Available in two heights and various tabletop shapes, Pipe blends functionality with aesthetics. Customizable with a range of static paint color options.

# DESIGNED BY MUSTAFA TİMUR


Each Marwood product family is shaped with mobility, flexibility and smart assembly in mind—crafted to fit the layered needs of architectural projects.




## DIMENSIONS




COFFEE TABLE\_Pipe\_4040H48  
40x40x48




COFFEE TABLE\_Pipe\_5232H60  
52x32x60



COFFEE TABLE\_Pipe\_Ø40H40  
Ø:40 H:40



COFFEE TABLE\_Pipe\_Ø40H48  
Ø:40 H:48



COFFEE TABLE\_Pipe\_Ø50H45  
Ø:50 H:45



COFFEE TABLE\_Pipe\_Ø50H55  
Ø:50 H:55



COFFEE TABLE\_Pipe\_Ø60H45  
Ø:60 H:45



## DESIGNED BY MUSTAFA TİMUR

Each Marwood product family is shaped with mobility, flexibility and smart assembly in mind—crafted to fit the layered needs of architectural projects.




### DIMENSIONS



COFFEE TABLE\_PipeMetal\_4040H48  
40x40x48



COFFEE TABLE\_PipeMetal\_Ø40H40  
Ø:40 H:40



COFFEE TABLE\_PipeMetal\_Ø40H48  
Ø:40 H:48



SLIDE



## SLIDE

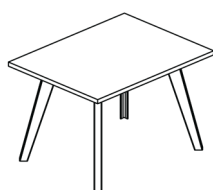
Slide is a sleek and durable side table designed for modern offices. Its innovative cable management system keeps your workspace tidy and efficient.

## DESIGNED BY MW DESIGN TEAM

Each Marwood product family is shaped with mobility, flexibility and smart assembly in mind—crafted to fit the layered needs of architectural projects.



### DIMENSIONS



COFFEE TABLE\_Slide\_6550H45  
60x50x45



COFFEE TABLE\_Slide\_Ø50H45  
Ø:50 H:45

PRIME



PRIME

Discover the Prime Coffee Table, with its elegant design and versatile metal cage structure.


Available in various heights and styles, Prime seamlessly integrates into any lounge or seating area, offering both practicality and style.

# DESIGNED BY MUSTAFA TIMUR

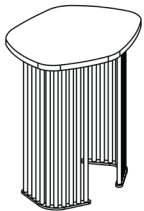
Each Marwood product family is shaped with mobility, flexibility and smart assembly in mind—crafted to fit the layered needs of architectural projects.



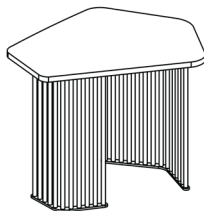
## DIMENSIONS



COFFE TABLE\_Prime1\_4535H50  
45x35x50



COFFE TABLE\_Prime2\_4535H50  
45x35x50



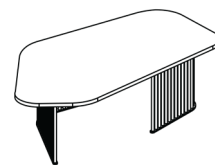
COFFE TABLE\_Prime3\_6050H50  
60x50x50



COFFE TABLE\_Prime4\_6050H50  
60x50x50



COFFE TABLE\_Prime6\_6050H35  
60x50x35



COFFE TABLE\_Prime5\_12065H35  
120x65x35



DELUXE



## DELUXE

Discover the Deluxe Coffee Table Collection, where refined round geometry meets functional elegance. Designed for versatility, this collection accommodates both high and low level use while ensuring a cohesive look in any setting.


With multiple color options and stylish panel choices, the Deluxe collection is perfect for those with discerning tastes.

# DESIGNED BY MW DESIGN TEAM

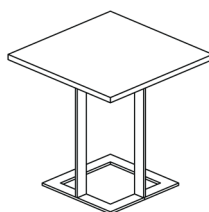
Each Marwood product family is shaped with mobility, flexibility and smart assembly in mind—crafted to fit the layered needs of architectural projects.




## DIMENSIONS




COFFE TABLE\_Deluxe\_O45 H45  
O:45 H:45



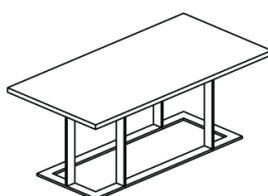
COFFE TABLE\_Deluxe\_4545H45  
45x45x45



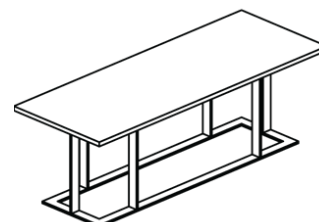
COFFE TABLE\_Deluxe\_Ø60 H40  
Ø:60 H:40



COFFE TABLE\_Deluxe\_Ø90H35  
Ø:90 H:35



COFFE TABLE\_Deluxe\_9045H35  
90x45x35



COFFE TABLE\_Deluxe\_12045H40  
120x45x40

D U B L E X



## DUBLEX

Explore the Dublex Coffee Table Collection, a versatile range of occasional tables inspired by the beauty of basic trays.

With their unique two-level design, these tables allow for creative displays and functional use in any setting.

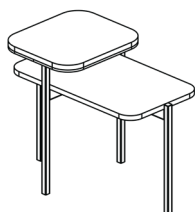
Customize your pieces with various finishes and colors to create a personalized touch that enhances your space.

# DESIGNED BY MW DESIGN TEAM

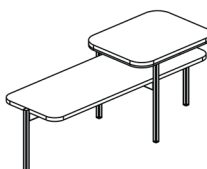
Each Marwood product family is shaped with mobility, flexibility and smart assembly in mind—crafted to fit the layered needs of architectural projects.



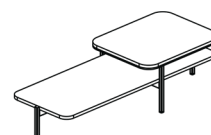
## DIMENSIONS



COFFEE TABLE\_Dublex\_6338H51  
63x38x51



COFFEE TABLE\_Dublex\_10338H41  
103x38x41



COFFEE TABLE\_Dublex\_12348H30  
123x48x30

MOTTO



MOTTO

Motto represents the pinnacle of contemporary office furniture, designed specifically for executive spaces with modern functionality.

Its front features two diagonal metal details, adding an avant-garde aesthetic to the environment. Compact dimensions optimize space usage in small offices without compromising elegance.

Motto is a sophisticated and versatile solution that meets the dynamic needs of modern workplaces.

## DESIGNED BY MW DESIGN TEAM

Each Marwood product family is shaped with mobility, flexibility and smart assembly in mind—crafted to fit the layered needs of architectural projects.



### DIMENSIONS



COFFE TABLE\_Motto\_5030H50  
50x30x50

PORTFOY



PORTFOY

Discover the Portfoy Coffee Table Collection: where lightness meets elegance.

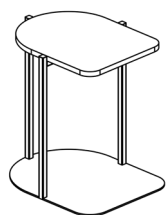
With a floating tabletop design and a range of vibrant colors, this collection adapts seamlessly to any environment, adding a touch of sophistication to your space.

## DESIGNED BY MW DESIGN TEAM

Each Marwood product family is shaped with mobility, flexibility and smart assembly in mind—crafted to fit the layered needs of architectural projects.



### DIMENSIONS



COFFE TABLE\_Portfoy\_4840H50  
48x40x50



## RECEPTION DESKS





## RECEPTION DESKS

Daisy \_\_\_\_\_ 330

Golf \_\_\_\_\_ 333

Riva \_\_\_\_\_ 336

DAISY



## DAISY

The Daisy Reception Desk combines a modern design aesthetic with personalized functionality.

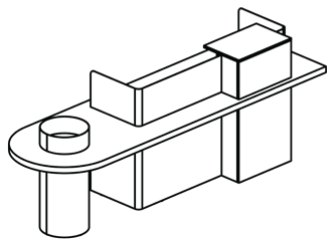
Its asymmetric form and hidden greenery compartment create a welcoming, cozy atmosphere for any space.

## DESIGNED BY MW DESIGN TEAM

Each Marwood product family is shaped with mobility, flexibility and smart assembly in mind—crafted to fit the layered needs of architectural projects.



### DIMENSIONS



Daisy\_Bank300  
300x90x110



GOLF



## GOLF

Golf offers a refined touch to modern reception areas with its simple and functional design.

Its melamine-coated surfaces provide both durability and an elegant appearance.

Designed in various sizes and forms, Golf presents a stylish solution that adapts seamlessly to different workspaces.

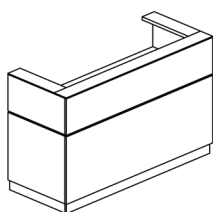


## DESIGNED BY MW DESIGN TEAM

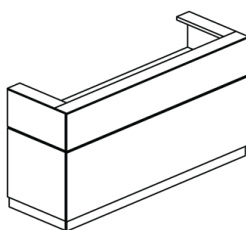
Each Marwood product family is shaped with mobility, flexibility and smart assembly in mind—crafted to fit the layered needs of architectural projects.



### DIMENSIONS



**Golf\_Bank180**  
180x72x105



**Golf\_Bank220**  
220x72x105



RIVA



## RIVA

Riva adds character to modern reception areas with its distinctive front panel detail. Its minimal form and subtle color options create an elegant unity.

The melamine-coated surface ensures durability, while the striking panel design introduces a strong focal point to the space.

Riva is a refined reception solution that blends aesthetics with functionality.

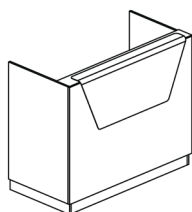


## DESIGNED BY MW DESIGN TEAM

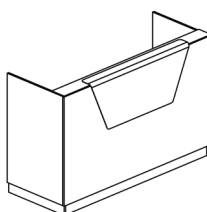
Each Marwood product family is shaped with mobility, flexibility and smart assembly in mind—crafted to fit the layered needs of architectural projects.



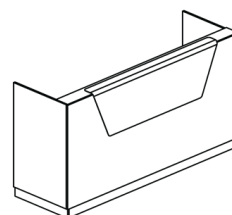
### DIMENSIONS



**Riva\_Bank140**  
140x70x105



**Riva\_Bank180**  
180x70x105



**Riva\_Bank220**  
220x70x105



## TASK CHAIRS





## TASK CHAIRS

Glory	3 4 1
Axel	3 4 4
Vive	3 4 7
Theo	3 5 0
Jun	3 5 3
Clone	3 5 7
Boost	3 6 0
Avensis	3 6 3
Concorde	3 6 6
Odissea	3 6 9
Set	3 7 2
Jully	3 7 5
Silver	3 7 8

GLORY



GLORY

Meet Glory, the task chair designed for those who seek the perfect balance between comfort and design.

With its ergonomic features and elegant curves, Glory is where productivity meets relaxation.



Task Chairs (342)

# DESIGNED BY MW DESIGN TEAM

Each Marwood product family is shaped with mobility, flexibility and smart assembly in mind—crafted to fit the layered needs of architectural projects.



## DIMENSIONS



**GLORY\_MNG(Black)**  
75x72x120



**GLORY\_MNG**  
75x72x120



**GLORY\_OPR(Black)**  
61x59x93



**GLORY\_OPR(Grey)**  
61x59x93



AXEL



## AXEL

The Axel task chair combines modern design with ergonomic functionality, offering a refined seating experience for today's workspaces.

With adjustable lumbar support and a 2D headrest, it prioritizes personalized comfort. Its 3D armrest system and 75 mm upholstered seat in black fabric provide optimal support during long hours of work.

The synchronous mechanism, reinforced with a die-cast aluminum frame, ensures smooth and balanced motion for an elevated seating experience.

Available in black and white options, Axel is a stylish and durable choice for both corporate offices and home workspaces



## DESIGNED BY MW DESIGN TEAM

Each Marwood product family is shaped with mobility, flexibility and smart assembly in mind—crafted to fit the layered needs of architectural projects.



### DIMENSIONS



AXEL\_MNG(Black)  
68x60x120



AXEL\_MNG(White)  
68x60x120



AXEL\_OPR(Black)  
68x60x107



AXEL\_OPR(White)  
68x60x107

VIVE



VIVE

Discover the Vive Task Chair, designed to provide maximum flexibility and comfort.

With its breathable mesh backrest and 3D motion mechanism, Vive adapts to every movement, ensuring ergonomic support for all-day comfort.

Perfect for modern office and home environments.



Task Chairs (348)

# DESIGNED BY MW DESIGN TEAM

Each Marwood product family is shaped with mobility, flexibility and smart assembly in mind—crafted to fit the layered needs of architectural projects.



## DIMENSIONS



**Vive\_MNG\_Black**  
68x62x120 SH:47



**Vive\_MNG\_Grey**  
68x62x120 SH:47



**Vive\_OPR\_Black**  
68x62x105 SH:47



**Vive\_OPR\_Grey**  
68x62x105 SH:47



THEO



THEO

Meet Theo, the office task chair that seamlessly blends comfort and style, designed to enhance any workspace with its innovative design and vibrant color options.



Task Chairs (351)

## DESIGNED BY ALEGRE DESIGN

Each Marwood product family is shaped with mobility, flexibility and smart assembly in mind—crafted to fit the layered needs of architectural projects.



### DIMENSIONS



Theo\_MNG(black)

70x67x102-116



Theo\_MNG(Green)

70x67x102-116



Theo\_MNG(Orange)

70x67x102-116



Theo\_OPR(black)

70x67x102-116



Theo\_OPR(Green)

70x67x102-116



Theo\_OPR(Orange)

70x67x102-116



JUN



J U N

The Jun Chair combines sleek design and ergonomic comfort, seamlessly fitting into offices, meeting rooms, and even social environments.

Its minimalist approach enhances productivity while maintaining a refined, modern aesthetic.



Task Chairs (354)

# DESIGNED BY MW DESIGN TEAM

Each Marwood product family is shaped with mobility, flexibility and smart assembly in mind—crafted to fit the layered needs of architectural projects.



## DIMENSIONS



**JUN\_MEETING(black)**

61x59x93



**JUN\_MEETING(white)**

61x59x93



**JUN\_SEMINAR(black)**

61x59x93



**JUN\_SEMINAR(white)**

61x59x93



**JUN\_SEMINAR\_WT(black)**

61x59x93



**JUN\_SEMINAR\_WT(white)**

61x59x93



# DESIGNED BY MW DESIGN TEAM

Each Marwood product family is shaped with mobility, flexibility and smart assembly in mind—crafted to fit the layered needs of architectural projects.



## DIMENSIONS



Seating\_JUN\_SEMINAR\_4BA (white)  
61x59x93



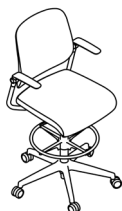
Seating\_JUN\_SEMINAR\_4BA (black)  
61x59x93



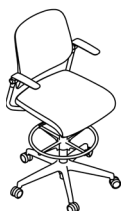
Seating\_JUN\_SEMINAR\_4BA\_WT (white)  
61x59x93



Seating\_JUN\_SEMINAR\_4BA\_WT (black)  
61x59x93



JUN\_DRAFTING (black)  
66x68x115



JUN\_DRAFTING (white)  
66x68x115



CLONE



## CLONE

Clone combines sleek design with ultimate adaptability, making it an ideal choice for modern workspaces.

With its various base options and customizable features, it effortlessly fits into both corporate environments and more casual settings.

Discover how Clone transforms office seating with style and comfort.



# DESIGNED BY MUSTAFA TIMUR

Each Marwood product family is shaped with mobility, flexibility and smart assembly in mind—crafted to fit the layered needs of architectural projects.



## DIMENSIONS



Seating\_CLONE\_OPR  
75x72x80



Seating\_CLONE\_VSTS  
62x57x84



Seating\_CLONE\_VST4L  
62x57x84



Seating\_CLONE\_VSTE  
62x57x84



BOOST



## BOOST

Boost is a modern and minimalist chair collection by Marwood, designed for a wide range of spaces—from offices to social areas.

With various shell and base options, it adapts effortlessly to dynamic interiors like meeting rooms, lounges, and cafeterias.

Its refined stitching detail adds depth to the clean silhouette, while the durable polyurethane shell ensures long-lasting comfort.

Offering models from task chairs to bar stools, Boost combines timeless simplicity with functional versatility.



# DESIGNED BY MUSTAFA TIMUR

Each Marwood product family is shaped with mobility, flexibility and smart assembly in mind—crafted to fit the layered needs of architectural projects.



## DIMENSIONS



**Boost\_OPR\_WOA**  
75x72x80



**Boost\_OPR**  
75x72x80



**Boost\_MNG**  
75x72x98



**Boost\_VSTS**  
45x52x84



**Boost\_VST4L**  
48x55x84



**Boost\_VSTE\_WA**  
67x67x84



**Boost\_VSTE**  
67x67x84



AVENSIS



AVENSIS

Avensis strikes a perfect balance between classic and modern design, adapting seamlessly to diverse workspaces. Its timeless form, defined by gentle curves and elegant details, offers both visual appeal and ergonomic comfort.

Enhanced with refined stitching and high-quality craftsmanship, it brings a sensory experience to every setting. With versatile base and mechanism options, Avensis ensures superior comfort across executive offices, meeting rooms, waiting areas, and more.



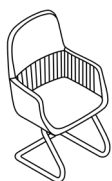
Task Chairs 364

# DESIGNED BY MW DESIGN TEAM

Each Marwood product family is shaped with mobility, flexibility and smart assembly in mind—crafted to fit the layered needs of architectural projects.



## DIMENSIONS



**Avensis\_VSTU**  
65x60x102



**Avensis\_VSTD5**  
75x72x125



**Avensis\_OPR**  
75x72x102



**Avensis\_MNG**  
75x72x125



Task Chairs (365)

CONCORDE



CONCORDE

Introducing the Concorde Task Chair, a perfect blend of style and comfort designed for the modern professional.

Available in high back, low back, and visitor options, the Concorde family elevates your workspace with elegance and sophistication.

Experience exceptional support with its innovative features, including height adjustability and a “Synchron” oscillation mechanism, designed to adapt to your body’s movements for unparalleled comfort throughout the day.



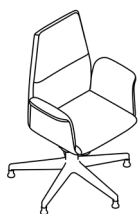
Task Chairs (367)

# DESIGNED BY MW DESIGN TEAM

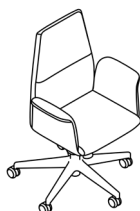
Each Marwood product family is shaped with mobility, flexibility and smart assembly in mind—crafted to fit the layered needs of architectural projects.



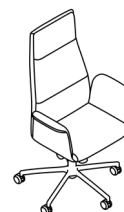
## DIMENSIONS



**Concorde\_VST**  
75x72x101



**Concorde\_OPR**  
75x72x101



**Concorde\_MNG**  
75x72x122



ODISSEA



## ODISSEA

With its soft form and refined design, the Odissea chair brings comfort to modern work and lounge spaces.

Available in fabric or faux leather, the upholstered body is complemented by electrostatically painted metal legs.

Offered with either fixed or swivel bases, it easily adapts to various settings.



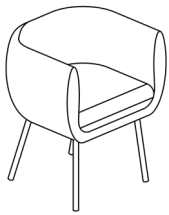
Task Chairs (370)

# DESIGNED BY MUSTAFA TIMUR

Each Marwood product family is shaped with mobility, flexibility and smart assembly in mind—crafted to fit the layered needs of architectural projects.



## DIMENSIONS




Seating\_ODISSEA\_Chair\_4leg  
65x70x77



Seating\_ODISSEA\_Chair\_Rotate  
65x70x77



SET



## SET

The Set series offer a calm and balanced seating experience with their simple and confident design.

Suitable for a wide range of spaces—from offices and restaurants to hotels and hospitals—these chairs allow creative combinations through various upholstery and metal leg color options.

Their timeless design makes them ideal for enduring projects.



# DESIGNED BY MUSTAFA TIMUR


Each Marwood product family is shaped with mobility, flexibility and smart assembly in mind—crafted to fit the layered needs of architectural projects.



## DIMENSIONS



**Seating\_SET\_Chair**  
58x50x73



**SeatinSET\_Chair\_RT**  
50x50x73



JULY



JULY

The July Task Chair Series offers an ergonomic and stylish solution for modern office needs.

Upholstered in fabric or faux leather with electrostatically painted base options, it blends durability with elegance.

With its tilt mechanism and multiple base configurations, it ensures maximum comfort during long working hours.



Task Chairs (376)

# DESIGNED BY MW DESIGN TEAM

Each Marwood product family is shaped with mobility, flexibility and smart assembly in mind—crafted to fit the layered needs of architectural projects.



## DIMENSIONS



**July\_VSTU**  
72x66x110



**July\_VSTD5**  
75x72x110



**July\_OPR**  
75x72x110



**July\_MNG**  
75x72x135



SILVER




## SILVER

With its sleek lines and refined details, the Silver chair brings a modern touch to workspaces.

Upholstered in fabric or faux leather for comfort, and supported by electrostatically painted metal legs for durability and style.

Available in sled base or tilt-mechanism task chair options, it adapts to various professional settings.



# DESIGNED BY MW DESIGN TEAM

Each Marwood product family is shaped with mobility, flexibility and smart assembly in mind—crafted to fit the layered needs of architectural projects.



## DIMENSIONS



Silver\_VST  
55x65x100



Silver\_OPR  
75x72x110



Task Chairs (380)



 BAR CHAIRS



## BAR CHAIRS

Jun	383
Boost	386
Cartello	389
Champignon	392
Rota	395
Lucky	398

J U N



JUN

The Jun Chair combines sleek design and ergonomic comfort, seamlessly fitting into offices, meeting rooms, and even social environments.

Its minimalist approach enhances productivity while maintaining a refined, modern aesthetic.



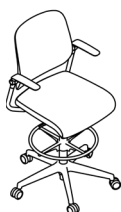
Bar Stools (384)

## DESIGNED BY MW DESIGN TEAM

Each Marwood product family is shaped with mobility, flexibility and smart assembly in mind—crafted to fit the layered needs of architectural projects.



### DIMENSIONS



**JUN\_DRAFTING**  
61x59x93



**JUN\_DRAFTING(black)**  
61x59x93



Bar Stools (385)

BOOST



## BOOST

Boost is a modern and minimalist chair collection by Marwood, designed for a wide range of spaces—from offices to social areas.

With various shell and base options, it adapts effortlessly to dynamic interiors like meeting rooms, lounges, and cafeterias.

Its refined stitching detail adds depth to the clean silhouette, while the durable polyurethane shell ensures long-lasting comfort.

Offering models from task chairs to bar stools, Boost combines timeless simplicity with functional versatility.



Bar Stools (387)

# DESIGNED BY MUSTAFA TİMUR

Each Marwood product family is shaped with mobility, flexibility and smart assembly in mind—crafted to fit the layered needs of architectural projects.



## DIMENSIONS



**Boost\_Bar\_S**  
49x52x100



**Boost\_Bar\_X**  
47x49x100



**Boost\_Bar\_Gaslift**  
44x45x100



CARTELLO



CARTELLO

Cartello is a perfect choice for modern waiting rooms and break areas with its captivating color range.

Its sleek design and functionality add elegance to the office atmosphere.

Offering both comfortable seating and an aesthetic appearance, Cartello helps your employees and guests enjoy their time.




Bar Stools (390)

## DESIGNED BY S.I. DESIGN

Each Marwood product family is shaped with mobility, flexibility and smart assembly in mind—crafted to fit the layered needs of architectural projects.

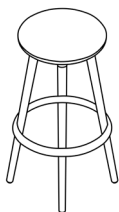


### DIMENSIONS



**Cartello\_Bar (Red)**

Ø: 40 H: 77



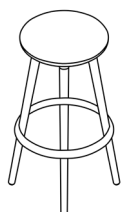
**Cartello\_Bar (Dark Grey)**

Ø: 40 H: 77



**Cartello\_Bar (Yellow)**

Ø: 40 H: 77



**Cartello\_Bar (Green)**

Ø: 40 H: 77



Bar Stools

391

CHAMPINON



CHAMPINON

Champinon is an innovative wobble stool designed to enhance ergonomics while adding color and dynamism to any space.

Featuring 360-degree rotation and balanced tilt in all directions, it promotes active sitting. Its flexible semi-dome base encourages natural, healthy posture and engages core muscles.

Height-adjustable to fit standard desks and bar tables, Champinon offers vibrant, playful customization options to enliven your workspace.




Bar Stools (393)

## DESIGNED BY S.I.DESIGN

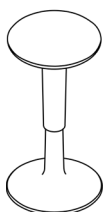
Each Marwood product family is shaped with mobility, flexibility and smart assembly in mind—crafted to fit the layered needs of architectural projects.




### DIMENSIONS




**Champinon\_Bar (Brick Red )**  
Ø: 35 H: 62-74




**Champinon\_Bar (Dark Grey )**  
Ø: 35 H: 62-74



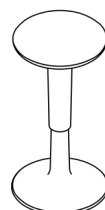
**Champinon\_Bar (yellow)**  
Ø: 35 H: 62-74



**Champinon\_Bar (green)**  
Ø: 35 H: 62-74



**Champinon\_Bar (White)**  
Ø: 35 H: 62-74



**Champinon\_Bar (Blue)**  
Ø: 35 H: 62-74



Bar Stools

394

ROTA



ROTA

Champion is an innovative wobble stool designed to enhance ergonomics while adding color and dynamism to any space.

Featuring 360-degree rotation and balanced tilt in all directions, it promotes active sitting. Its flexible semi-dome base encourages natural, healthy posture and engages core muscles.

Height-adjustable to fit standard desks and bar tables, Champion offers vibrant, playful customization options to enliven your workspace.



Bar Stools (396)

# DESIGNED BY MUSTAFA TİMUR

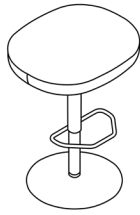
Each Marwood product family is shaped with mobility, flexibility and smart assembly in mind—crafted to fit the layered needs of architectural projects.



## DIMENSIONS



Seating\_ROTА\_BAR\_S\_W/O  
56x50x75



Seating\_ROTА\_BAR\_G\_W/O  
56x50x75



Seating\_ROTА\_BAR\_X\_W/O  
56x50x75



LUCKY



LUCKY

Discover the Lucky Bar Stool Collection: a perfect blend of elegance, comfort, and thoughtful design.

With its soft curves and versatile finishes, this collection elevates any space, making it ideal for both residential and commercial use.




Bar Stools (399)

# DESIGNED BY MUSTAFA TİMUR

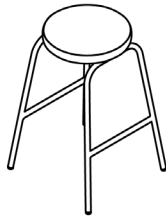
Each Marwood product family is shaped with mobility, flexibility and smart assembly in mind—crafted to fit the layered needs of architectural projects.



## DIMENSIONS



SEATING\_LUCKY\_BAR\_HIGH  
51x58x109




SEATING\_LUCKY\_BAR\_LOW  
52x53x78



Bar Stools (400)



## SOFAS & ARMCHAIRS





## SOFAS & ARMCHAIRS

M e d y	_____	4 0 3
S o l a r	_____	4 1 0
B o o s t	_____	4 1 7
C a g e	_____	4 2 0
R o t a	_____	4 2 7
J o k e r	_____	4 3 3
M o r n	_____	4 3 9
S h o w	_____	4 4 2
O d i s s e a	_____	4 4 5
S e t	_____	4 4 8
P u n t o	_____	4 5 1
B a r o n	_____	4 5 4
F l y	_____	4 6 0
S p a c e	_____	4 6 3

M E D Y



## M E D Y

Inspired by musical notation, the Medy series offers modular seating that reflects a space's rhythm, from dynamic communal areas to quiet corners.

Its oval, durable forms combine comfort and style, with integrated USB power for added functionality. Ideal for hotels, hospitals, and social spaces, Medy can also serve as a temporary workstation.

The Lounge sub-series allows flexible configurations, while the Medy Sofa reimagines the classic Chester with modern elegance.

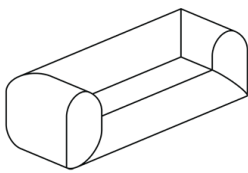


# DESIGNED BY MUSTAFA TİMUR

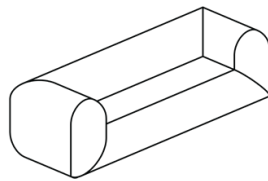
Each Marwood product family is shaped with mobility, flexibility and smart assembly in mind—crafted to fit the layered needs of architectural projects.



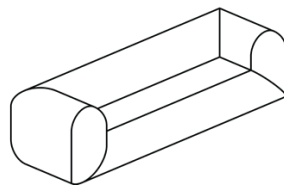
## DIMENSIONS



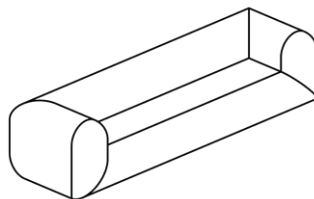
Seating\_MEDY\_SOF210



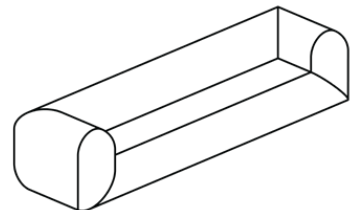
Seating\_MEDY\_SOF230  
230x90x70



Seating\_MEDY\_SOF250  
250x90x70



Seating\_MEDY\_SOF280  
280x90x70



Seating\_MEDY\_SOF300  
300x90x70

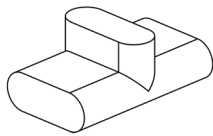


# DESIGNED BY MUSTAFA TIMUR

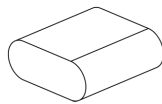
Each Marwood product family is shaped with mobility, flexibility and smart assembly in mind—crafted to fit the layered needs of architectural projects.



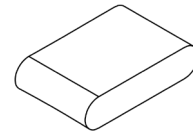
## DIMENSIONS



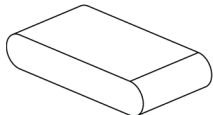
**Seating\_MEDY\_PFT15090**  
50x90x70



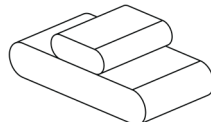
**Seating\_MEDY\_PFL9090**  
90x90x42



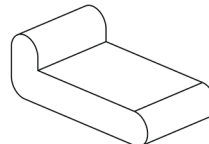
**Seating\_MEDY\_PFL90145**  
90x145x42



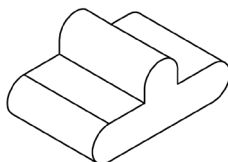
**Seating\_MEDY\_PFL90180**  
90x180x42



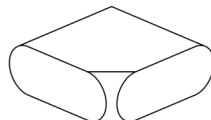
**Seating\_MEDY\_PFD90180**  
90x180x70



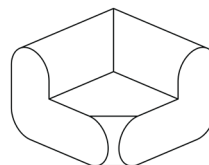
**Seating\_MEDY\_MDS90180**  
90x180x70



**Seating\_MEDY\_MDS90145D**  
90x145x70



**Seating\_MEDY\_PFC9595**  
95x95x42



**Seating\_MEDY\_MDC9595**  
95x95x70

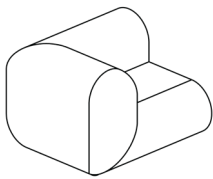


# DESIGNED BY MUSTAFA TIMUR

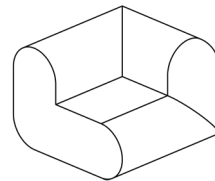
Each Marwood product family is shaped with mobility, flexibility and smart assembly in mind—crafted to fit the layered needs of architectural projects.




## DIMENSIONS



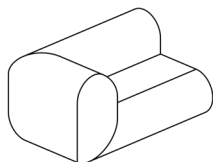
**Seating\_MEDY\_MDR9090**  
90x90x70



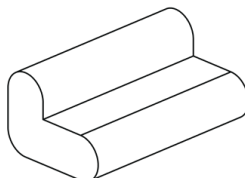
**Seating\_MEDY\_MDL9090**  
90x90x70




**Seating\_MEDY\_MDS9090**  
90x90x70



**Seating\_MEDY\_MDR12590**  
125x90x70



**Seating\_MEDY\_MDS15090**  
150x90x70



**Seating\_MEDY\_MDL12590**  
125x90x70

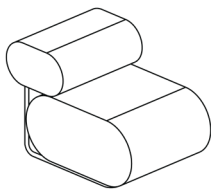


# DESIGNED BY MUSTAFA TİMUR

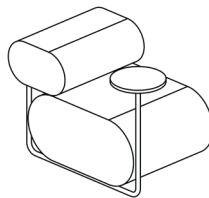
Each Marwood product family is shaped with mobility, flexibility and smart assembly in mind—crafted to fit the layered needs of architectural projects.



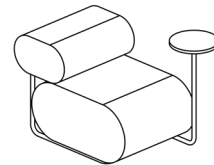
## DIMENSIONS



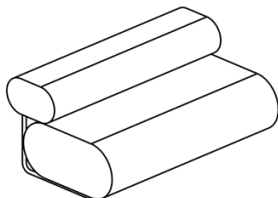
**Seating\_MEDY\_LNG6095**  
60x95x65



**Seating\_MEDY\_LCR6095**  
60x95x65



**Seating\_MEDY\_LCL6095**  
60x95x65



**Seating\_MEDY\_LNG15095**  
150x95x65

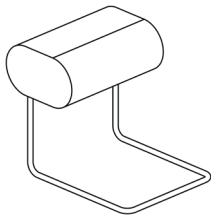


# DESIGNED BY MUSTAFA TIMUR

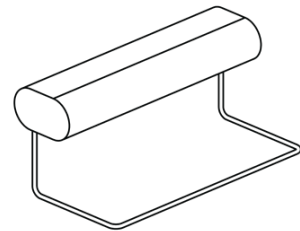
Each Marwood product family is shaped with mobility, flexibility and smart assembly in mind—crafted to fit the layered needs of architectural projects.



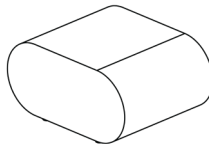
## DIMENSIONS



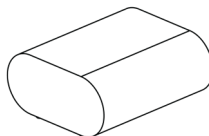
**Seating\_MEDY\_LBS60**  
60x78x65



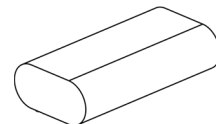
**Seating\_MEDY\_LBS150**  
150x78x65



**Seating\_MEDY\_LPF6080**  
60x80x42



**Seating\_MEDY\_LPF9080**  
90x80x42



**Seating\_MEDY\_LPF15080**  
150x80x42



S O L A R



## SOLAR

The modular Solar series combines flexible structure with timeless elegance, making it suitable for any space.

Its adaptable form allows for endless configurations, whether for work, relaxation, or socializing.

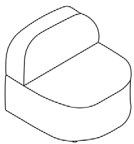


# DESIGNED BY MUSTAFA TİMUR

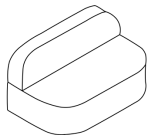
Each Marwood product family is shaped with mobility, flexibility and smart assembly in mind—crafted to fit the layered needs of architectural projects.



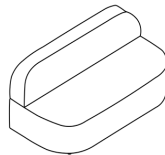
## DIMENSIONS



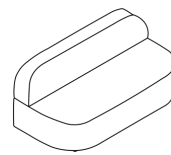
**Seating\_SOLAR\_LNG**  
90x90x80



**Seating\_SOLAR\_SOFA150**  
150x90x80



**Seating\_SOLAR\_SOFA180**  
180x90x80



**Seating\_SOLAR\_SOFA180**  
180x90x80

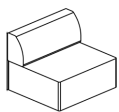


# DESIGNED BY MUSTAFA TİMUR

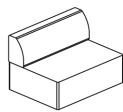
Each Marwood product family is shaped with mobility, flexibility and smart assembly in mind—crafted to fit the layered needs of architectural projects.



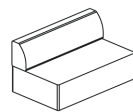
## DIMENSIONS



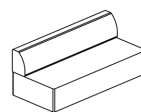
**Seating\_SOLAR\_LIN100**  
100x90x80



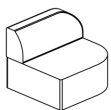
**Seating\_SOLAR\_LIN120**  
120x90x80



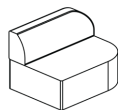
**Seating\_SOLAR\_LIN150**  
150x90x80



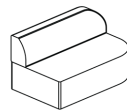
**Seating\_SOLAR\_LIN200**  
200x90x80



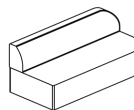
**Seating\_SOLAR\_HCL100**  
100x90x80



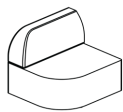
**Seating\_SOLAR\_HCL120**  
120x90x80



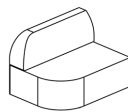
**Seating\_SOLAR\_HCL150**  
150x90x80



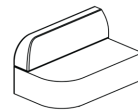
**Seating\_SOLAR\_HCL200**  
200x90x80



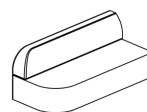
**Seating\_SOLAR\_HCR100**  
100x90x80



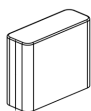
**Seating\_SOLAR\_HCR120**  
120x90x80



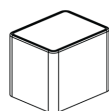
**Seating\_SOLAR\_HCR50**  
150x90x80



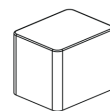
**Seating\_SOLAR\_HCR200**  
200x90x80



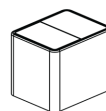
**Seating\_SOLAR\_ARM2568H55**  
25x68x55



**Seating\_SOLAR\_ARF5468H55**  
54x68x55



**Seating\_SOLAR\_ARM5468H55**  
54x68x55



**Seating\_SOLAR\_ARH5468H55**  
54x68x55

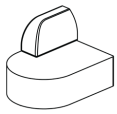


# DESIGNED BY MUSTAFA TIMUR

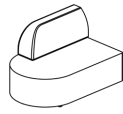
Each Marwood product family is shaped with mobility, flexibility and smart assembly in mind—crafted to fit the layered needs of architectural projects.



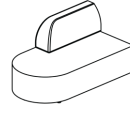
## DIMENSIONS



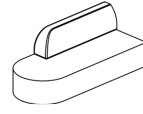
Seating\_SOLAR\_FCR120  
120x90x80



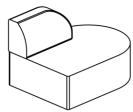
Seating\_SOLAR\_FCR140  
140x90x80



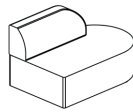
Seating\_SOLAR\_FCR170  
170x90x80



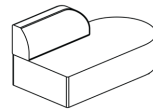
Seating\_SOLAR\_FCR220  
220x90x80



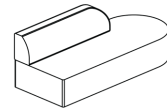
Seating\_SOLAR\_FCL120  
120x90x80



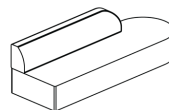
Seating\_SOLAR\_FCL140  
140x90x80



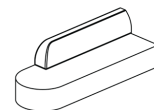
Seating\_SOLAR\_FCL170  
170x90x80



Seating\_SOLAR\_FCL220  
220x90x80



Seating\_SOLAR\_FCL270  
270x90x80



Seating\_SOLAR\_FCR270  
270x90x80



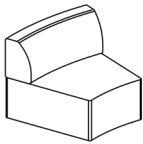
Sofas & Armchairs

# DESIGNED BY MUSTAFA TİMUR

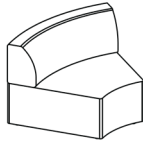
Each Marwood product family is shaped with mobility, flexibility and smart assembly in mind—crafted to fit the layered needs of architectural projects.




## DIMENSIONS



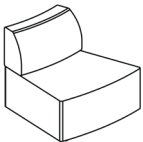
**Seating\_SOLAR\_CNV100**  
100x90x80



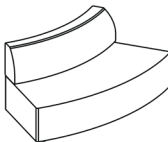
**Seating\_SOLAR\_CNV125**  
125x90x80



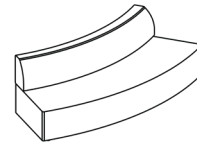
**Seating\_SOLAR\_CNV200**  
200x90x80



**Seating\_SOLAR\_CNX100**  
100x90x80



**Seating\_SOLAR\_CNX200**  
200x90x80



**Seating\_SOLAR\_CNX275**  
275x90x80

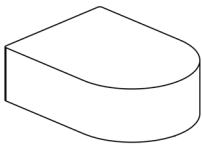


# DESIGNED BY MUSTAFA TİMUR

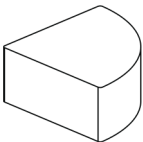
Each Marwood product family is shaped with mobility, flexibility and smart assembly in mind—crafted to fit the layered needs of architectural projects.



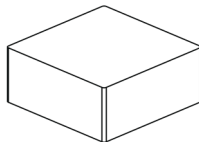
## DIMENSIONS



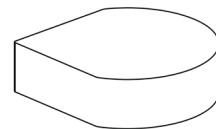
**Seating\_SOLAR\_PUF120**  
120x90x42



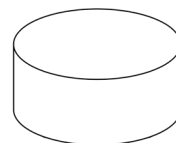
**Seating\_SOLAR\_PUF90R**  
90x90x42



**Seating\_SOLAR\_PUF9090**  
90x90x42



**Seating\_SOLAR\_PUF126**  
126x126x42



**Seating\_SOLAR\_PUF90**  
Q: 90 H: 42



**Sofas & Armchairs**

416

BOOST



## BOOST

The Boost family by Marwood is a modern, minimalist chair series designed to suit various spaces from offices to social areas.

It offers aesthetic and functional solutions with different leg and shell options.

Comfortable and durable, it is ideal for work, meeting, waiting, and bar areas.

The fine stitching detail adds an elegant depth to its simple design.



## DESIGNED BY MUSTAFA TİMUR

Each Marwood product family is shaped with mobility, flexibility and smart assembly in mind—crafted to fit the layered needs of architectural projects.



### DIMENSIONS



**Boost\_LNGU**  
63x67x84



**Boost\_LNG\_R**  
63x67x84



C A G E



## CAGE

Cage armchairs and sofas redefine comfort and flexibility in both social and professional environments. With deep, inviting seats and modular configurations, they adapt seamlessly to any space.

Available in high or low back options and fixed or mobile legs, Cage offers elegant and ergonomic solutions for everything from individual relaxation zones to collaborative lounge areas.

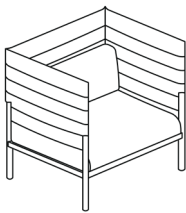


# DESIGNED BY MUSTAFA TIMUR

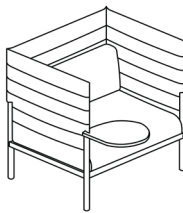
Each Marwood product family is shaped with mobility, flexibility and smart assembly in mind—crafted to fit the layered needs of architectural projects.



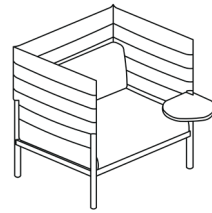
## DIMENSIONS



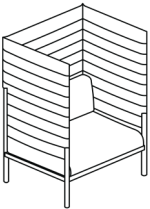
**Seating\_CageLounge\_LB\_93**  
93x75x93



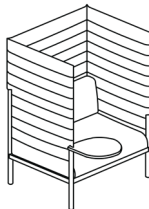
**Seating\_CageLounge\_LB\_93\_STL**  
93x75x94



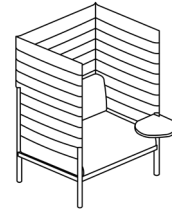
**Seating\_CageLounge\_LB\_93\_STR**  
93x75x93



**Seating\_CageLounge\_HB\_93**  
93x75x130



**Seating\_CageLounge\_HB\_93\_STL**  
93x75x130



**Seating\_CageLounge\_HB\_93\_STR**  
93x75x130

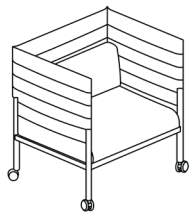


# DESIGNED BY MUSTAFA TIMUR

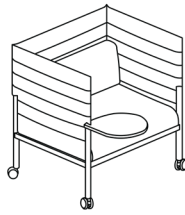
Each Marwood product family is shaped with mobility, flexibility and smart assembly in mind—crafted to fit the layered needs of architectural projects.



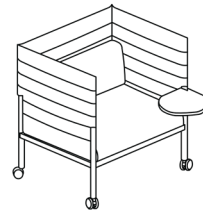
## DIMENSIONS



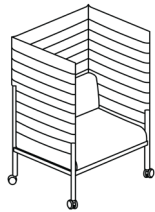
Seating\_CageLounge\_LB\_M\_93  
93x75x93



Seating\_CageLounge\_LB\_M\_93\_STL  
93x75x94



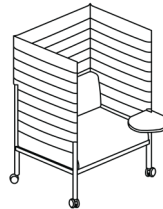
Seating\_CageLounge\_LB\_M\_93\_STR  
93x75x95



Seating\_CageLounge\_HB\_M\_93  
93x75x130



Seating\_CageLounge\_HB\_M\_93\_STL  
93x75x130



Seating\_CageLounge\_HB\_M\_93\_STR  
93x75x130



Sofas & Armchairs

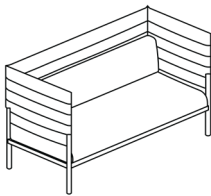
423

# DESIGNED BY MUSTAFA TIMUR

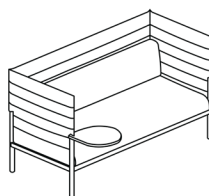
Each Marwood product family is shaped with mobility, flexibility and smart assembly in mind—crafted to fit the layered needs of architectural projects.



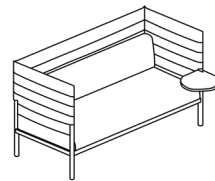
## DIMENSIONS



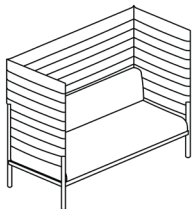
**Seating\_CageLounge\_LB\_161**  
161x75x93



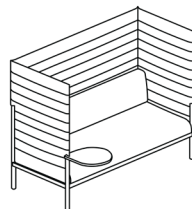
**Seating\_CageLounge\_LB\_161\_STL**  
161x75x93



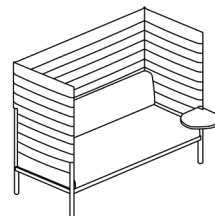
**Seating\_CageLounge\_LB\_161\_STR**  
161x75x93



**Seating\_CageLounge\_HB\_161**  
161x75x130



**Seating\_CageLounge\_HB\_161\_STL**  
161x75x130



**Seating\_CageLounge\_HB\_161\_STR**  
161x75x130

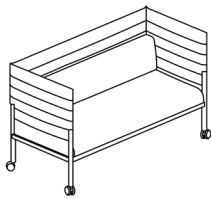


# DESIGNED BY MUSTAFA TIMUR

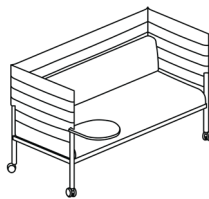
Each Marwood product family is shaped with mobility, flexibility and smart assembly in mind—crafted to fit the layered needs of architectural projects.



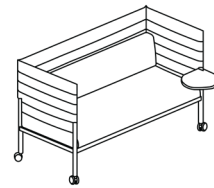
## DIMENSIONS



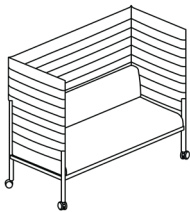
Seating\_CageLounge\_LB\_M\_161  
161x75x93



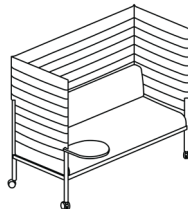
Seating\_CageLounge\_LB\_M\_161\_STL  
161x75x94



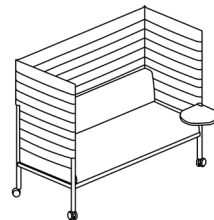
Seating\_CageLounge\_LB\_M\_161\_STR  
161x75x95



Seating\_CageLounge\_HB\_M\_161  
161x75x130



Seating\_CageLounge\_HB\_M\_161\_STL  
161x75x130



Seating\_CageLounge\_HB\_M\_161\_STR  
161x75x130

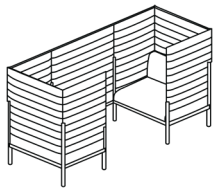


# DESIGNED BY MUSTAFA TİMUR

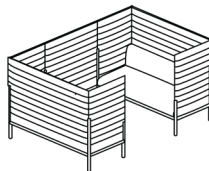
Each Marwood product family is shaped with mobility, flexibility and smart assembly in mind—crafted to fit the layered needs of architectural projects.



## DIMENSIONS



Seating\_CageLounge\_BTH\_25293  
252x93x130



Seating\_CageLounge\_BTH\_252161  
252x161x130



ROTA



## ROTA

Rota sofa brings a sculptural, modern touch to interiors with its oval and fluid form. Its curved lines and metal legs offer both elegance and balance.

Ideal for living spaces, hotel lobbies, and office lounges, Rota combines comfort with timeless style.



# DESIGNED BY MUSTAFA TİMUR


Each Marwood product family is shaped with mobility, flexibility and smart assembly in mind—crafted to fit the layered needs of architectural projects.




## DIMENSIONS



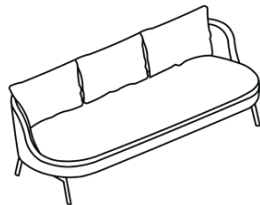
Seating\_ROTА\_LNG\_PLEG  
75x72x70



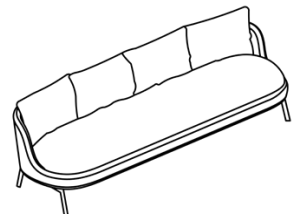
Seating\_ROTА\_LNG\_SLEG  
75x72x70



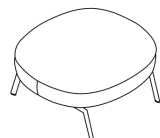
Seating\_ROTА\_SFL135  
135x72x75



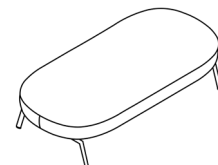
Seating\_ROTА\_SFL195  
195x72x75



Seating\_ROTА\_SFL235  
235x72x75



Seating\_ROTА\_POUF\_70  
70x65x35



Seating\_ROTА\_POUF\_130  
130x65x35



Sofas & Armchairs

429

# DESIGNED BY MUSTAFA TİMUR

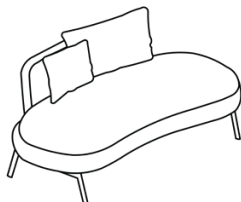
Each Marwood product family is shaped with mobility, flexibility and smart assembly in mind—crafted to fit the layered needs of architectural projects.




## DIMENSIONS




**Seating\_ROTAROT\_CRV160**  
160x72x75



**Seating\_ROTAROT\_CRM160**  
160x78x75



**Seating\_ROTAROT\_CRR160**  
160x78x75



**Seating\_ROTAROT\_CRL160**  
160x78x75

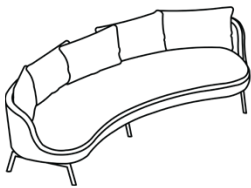


# DESIGNED BY MUSTAFA TIMUR

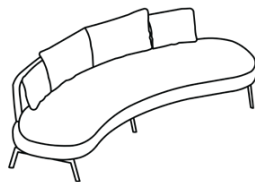
Each Marwood product family is shaped with mobility, flexibility and smart assembly in mind—crafted to fit the layered needs of architectural projects.



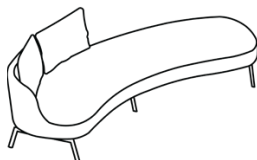
## DIMENSIONS



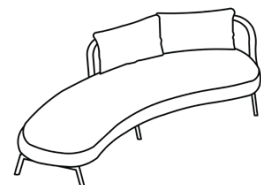
Seating\_ROTAROTV240  
240x95x75



Seating\_ROTACRM240  
240x95x75



Seating\_ROTACRR240  
240x95x75



Seating\_ROTACRL240  
240x95x75




# DESIGNED BY MUSTAFA TİMUR

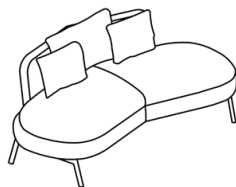
Each Marwood product family is shaped with mobility, flexibility and smart assembly in mind—crafted to fit the layered needs of architectural projects.



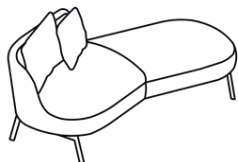
## DIMENSIONS




**Seating\_ROTANA\_ANGLE175**  
175x88x75



**Seating\_ROTANA\_ANGLE175**  
175x88x75



**Seating\_ROTANA\_ANGLE175**  
175x88x75



**Seating\_ROTANA\_ANGLE175**  
175x88x75



J O K E R



## J O K E R

The Joker sofa series adapts to diverse spatial dynamics with its modern design and modular structure.

Highlighting parallel lines in its aesthetic, it offers layered and stylish solutions through a rich variety of models and configurations.

Its timeless and simple design provides comfortable and flexible arrangements—from executive offices and waiting areas to large common spaces like hotel and hospital lobbies.

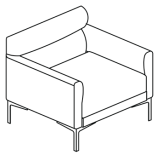


# DESIGNED BY MUSTAFA TİMUR

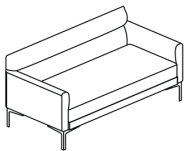
Each Marwood product family is shaped with mobility, flexibility and smart assembly in mind—crafted to fit the layered needs of architectural projects.



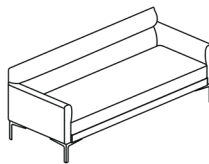
## DIMENSIONS



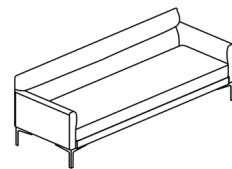
**Seating\_JOKER\_LNG**  
80x75x72



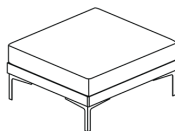
**Seating\_JOKER\_SOF\_150**  
150x73x68



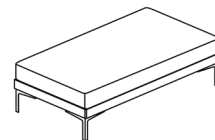
**Seating\_JOKER\_SOF\_180**  
180x73x68



**Seating\_JOKER\_SOF\_210**  
210x73x68



**Seating\_JOKER\_PUF80**  
80x75x38



**Seating\_JOKER\_PUF136**  
136x75x38



Sofas & Armchairs

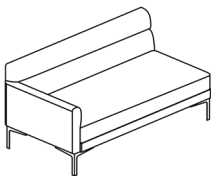
435

# DESIGNED BY MUSTAFA TIMUR

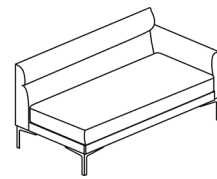
Each Marwood product family is shaped with mobility, flexibility and smart assembly in mind—crafted to fit the layered needs of architectural projects.



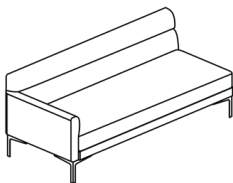
## DIMENSIONS



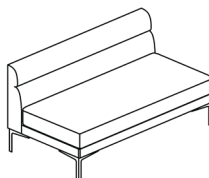
**Seating\_JOKER\_SFR\_143**  
143x73x68



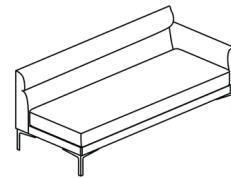
**Seating\_JOKER\_SFL\_143**  
143x73x68



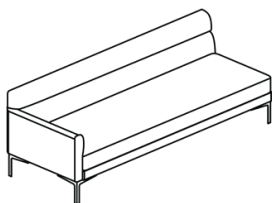
**Seating\_JOKER\_SFR\_173**  
173x73x68



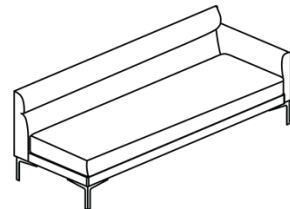
**Seating\_JOKER\_LIN\_136**  
136x73x68



**Seating\_JOKER\_SFL\_173**  
173x73x68



**Seating\_JOKER\_SFR\_203**  
203x73x68



**Seating\_JOKER\_SFL\_203**  
203x73x68

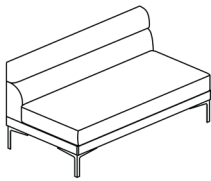


# DESIGNED BY MUSTAFA TIMUR

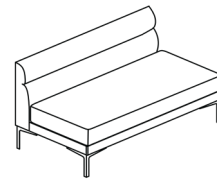
Each Marwood product family is shaped with mobility, flexibility and smart assembly in mind—crafted to fit the layered needs of architectural projects.



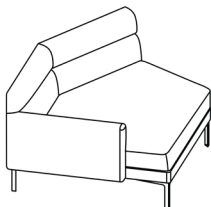
## DIMENSIONS



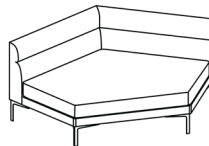
**Seating\_JOKER\_LIR\_136**  
136x73x68




**Seating\_JOKER\_LIL\_136**  
136x73x68



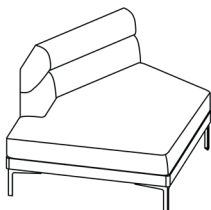
**Seating\_JOKER\_CRR\_140**  
140x100x72




**Seating\_JOKER\_CRM\_168**  
168x110x72



**Seating\_JOKER\_CRL\_140**  
140x100x72



**Seating\_JOKER\_COR\_132**  
132x100x72



**Seating\_JOKER\_COL\_132**  
132x100x72

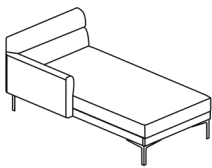


# DESIGNED BY MUSTAFA TIMUR

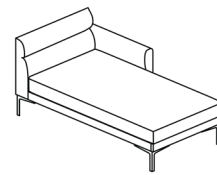
Each Marwood product family is shaped with mobility, flexibility and smart assembly in mind—crafted to fit the layered needs of architectural projects.



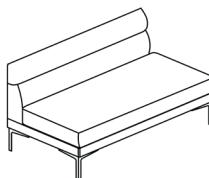
## DIMENSIONS



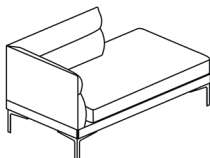
**Seating\_JOKER\_CLR\_84155**  
84x155x72



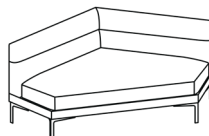
**Seating\_JOKER\_CLL\_84155**  
84x155x72



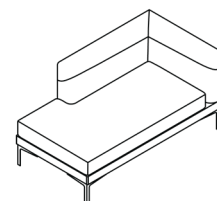
**Seating\_JOKER\_LND\_136**  
136x73x68



**Seating\_JOKER\_JSR\_135**  
135x73x72



**Seating\_JOKER\_CND\_168**  
168x90x72



**Seating\_JOKER\_JSL\_135**  
135x73x72



M O R N



## MORN

Morn is a modern lounge seating group that combines comfort and elegance with its graceful curves and lightweight form.

Its functional features and versatile material options make it ideal for high-traffic areas like hospitals, airports, and business centers.

Durable craftsmanship ensures long-lasting use.



# DESIGNED BY MUSTAFA TİMUR

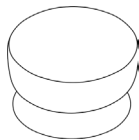
Each Marwood product family is shaped with mobility, flexibility and smart assembly in mind—crafted to fit the layered needs of architectural projects.



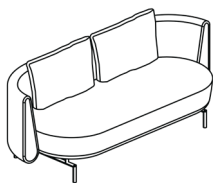
## DIMENSIONS




**Seating\_MORN\_LNG**  
95x80x70



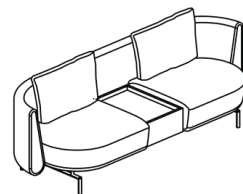
**Seating\_MORN\_POUF**  
52x48x40



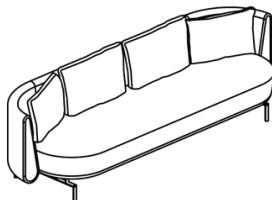
**Seating\_MORN\_SOF\_180**  
180x80x70



**Seating\_MORN\_SOF\_210**  
210x80x70



**Seating\_MORN\_SOM\_210**  
210x80x70



**Seating\_MORN\_SOF\_240**  
240x80x70



Sofas & Armchairs

441

SHOW



SHOW

The Show Sofa and Lounge Collection perfectly combines comfort and aesthetics.

Its soft structure ensures comfort even during long seating periods, while its modern design adds elegance to any space.

With a wide range of colors and textures, it reflects your personal style and brings uniqueness to your environment.

Ideal for adding a refined touch to your office, Show offers both sophistication and comfort.



Sofas & Armchairs

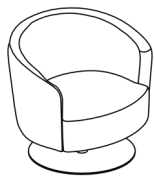
443

# DESIGNED BY MUSTAFA TİMUR

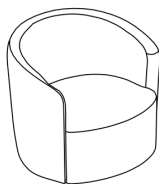
Each Marwood product family is shaped with mobility, flexibility and smart assembly in mind—crafted to fit the layered needs of architectural projects.



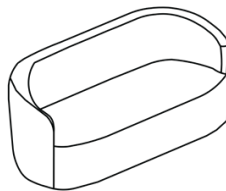
## DIMENSIONS



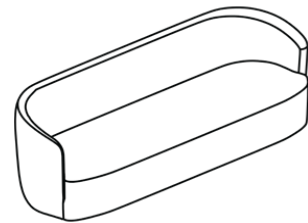
Seating\_SHOW\_LNG\_PLEG  
80x70x76



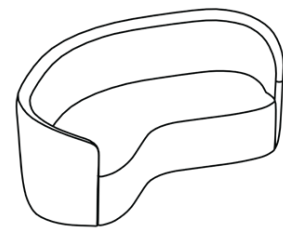
Seating\_SHOW\_LNG  
80x70x76



Seating\_SHOW\_SOF\_185  
185x70x76



Seating\_SHOW\_SOF\_245  
245x70x76



Seating\_SHOW\_SOF\_205  
205x70x76



Sofas & Armchairs

444

ODISSEA



## ODISSEA

The Odissea sofa adds warmth and comfort to contemporary interiors with its soft contours and modern design.

Customizable with fabric or faux leather upholstery, its electrostatically painted metal legs complete the elegant look.

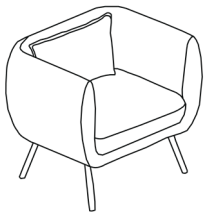
Ideal for lounge areas, waiting rooms, or executive spaces.

# DESIGNED BY MUSTAFA TİMUR

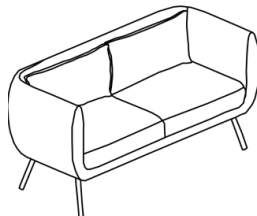
Each Marwood product family is shaped with mobility, flexibility and smart assembly in mind—crafted to fit the layered needs of architectural projects.



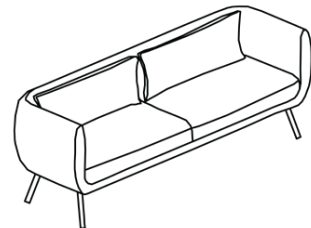
## DIMENSIONS



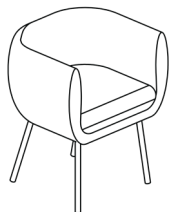
**Seating\_ODISSEA\_Lounge**  
85x74x77



**Seating\_ODISSEA\_Sofa152**  
152x74x77



**Seating\_ODISSEA\_Sofa208**  
208x74x77



**Seating\_ODISSEA\_Chair\_4leg**  
65x70x77



**Seating\_ODISSEA\_Chair\_Rotate**  
65x70x77



Sofas & Armchairs

447

SET



S E T

The Set design sofa embodies simplicity and confidence, offering calm and serene forms.

It is universally admired and fits seamlessly into diverse spaces, from offices and hotels to restaurants and hospitals.

With various upholstery and metal leg color options, it allows for creative combinations. Its timeless design makes it a perfect choice for enduring projects.



Sofas & Armchairs


449

# DESIGNED BY MUSTAFA TİMUR

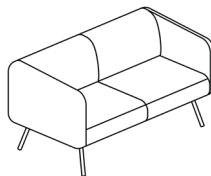
Each Marwood product family is shaped with mobility, flexibility and smart assembly in mind—crafted to fit the layered needs of architectural projects.



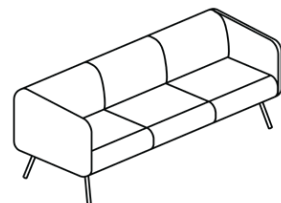
## DIMENSIONS



**Seating\_SET\_Lounge**  
76x75x73



**Seating\_SET\_Sofa140**  
140x75x73




**Seating\_SET\_Sofa205**  
205x75x73



**Sofas & Armchairs**

**450**

PUNTO



## PUNTO

The Punto, combines clean lines and a generous form to blend comfort with elegance.

It complements various spaces, from executive offices to hotel suites, offering both style and relaxation.

Its metal sled legs add a modern touch of lightness and durability.

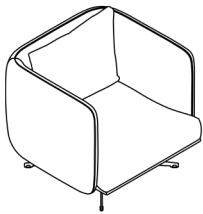


# DESIGNED BY MUSTAFA TİMUR

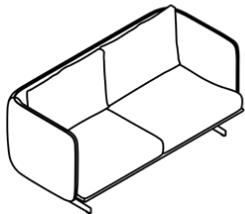
Each Marwood product family is shaped with mobility, flexibility and smart assembly in mind—crafted to fit the layered needs of architectural projects.



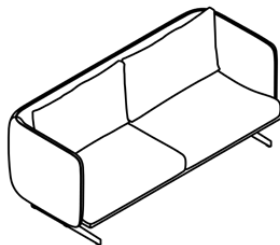
## DIMENSIONS



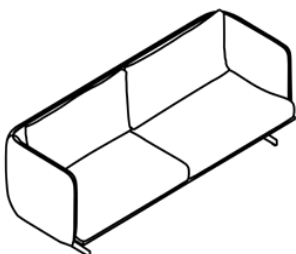
Seating\_PUNTO\_Lounge 85  
85x80x80



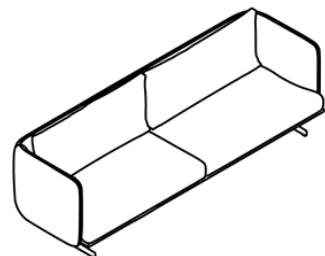
Seating\_PUNTO\_Sofa 165  
165x80x80



Seating\_PUNTO\_Sofa 185  
185x80x80



Seating\_PUNTO\_Sofa 215  
215x80x80



Seating\_PUNTO\_Sofa 245  
245x80x80



BARON



## BARON

The Baron Sofa brings a new dimension to office and lounge spaces with its modular structure, allowing for customizable layouts that fit any environment.

Its low-profile design, plush cushions, and premium material options create a relaxed yet refined atmosphere.

Whether for casual meetings or quiet breaks, Baron enhances both functionality and aesthetics.



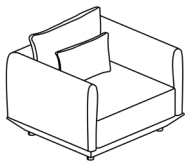
Sofas & Armchairs (455)

# DESIGNED BY MUSTAFA TİMUR

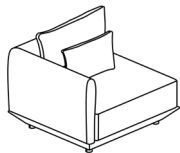
Each Marwood product family is shaped with mobility, flexibility and smart assembly in mind—crafted to fit the layered needs of architectural projects.




## DIMENSIONS



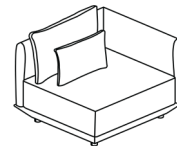
**Seating\_BARON\_LNG10090**  
100x90x80



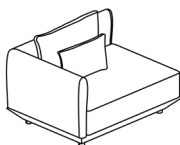
**Seating\_BARON\_MDR10090**  
100x90x80



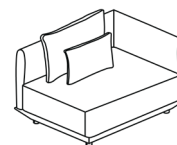
**Seating\_BARON\_LIN9090**  
90x90x80



**Seating\_BARON\_MDL10090**  
100x90x80



**Seating\_BARON\_MDR12090**  
120x90x80



**Seating\_BARON\_MDL12090**  
120x90x80




# DESIGNED BY MUSTAFA TİMUR

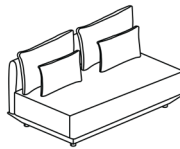
Each Marwood product family is shaped with mobility, flexibility and smart assembly in mind—crafted to fit the layered needs of architectural projects.



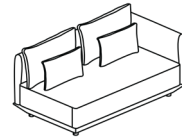
## DIMENSIONS




**Seating\_BARON\_MDR16090**  
160x90x80



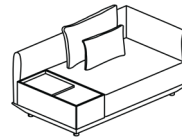
**Seating\_BARON\_LIN15090**  
150x90x80



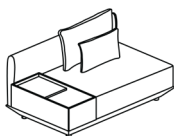
**Seating\_BARON\_MDL16090**  
160x90x80




**Seating\_BARON\_MCR16090**  
160x90x8



**Seating\_BARON\_MCL16090**  
160x90x80



**Seating\_BARON\_LIR15090**  
150x90x80



**Seating\_BARON\_LIL15090**  
150x90x80

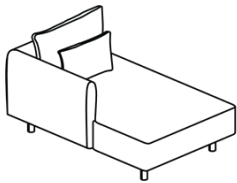


# DESIGNED BY MUSTAFA TIMUR


Each Marwood product family is shaped with mobility, flexibility and smart assembly in mind—crafted to fit the layered needs of architectural projects.




## DIMENSIONS



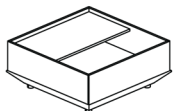
**Seating\_BARON\_MLR100150**  
100x150x80



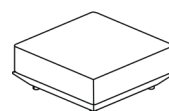
**Seating\_BARON\_MLL100150**  
100x150x80



**Seating\_BARON\_CNR9090**  
90x90x80



**Seating\_BARON\_CST9090**  
90x90x40



**Seating\_BARON\_PUF9090**  
90x90x40



Sofas & Armchairs

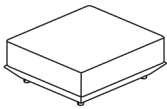
458

# DESIGNED BY MUSTAFA TİMUR

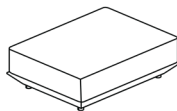
Each Marwood product family is shaped with mobility, flexibility and smart assembly in mind—crafted to fit the layered needs of architectural projects.



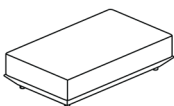
## DIMENSIONS



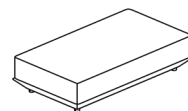
**Seating\_BARON\_PUF10090**  
100x90x40



**Seating\_BARON\_PUF12090**  
120x90x40



**Seating\_BARON\_PUF15090**  
150x90x40



**Seating\_BARON\_PUF16090**  
160x90x40



FLY



FLY

Fly Sofa reflects the character of modern offices with its dynamic form and bold structure.

Electrostatic painted metal legs and melamine-detailed armrests add industrial elegance to the design.

Upholstered in fabric or faux leather, it offers both durability and comfort—making it a perfect fit for waiting areas and shared spaces.



Sofas & Armchairs

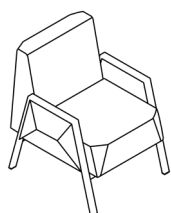
461

# DESIGNED BY MW DESIGN TEAM

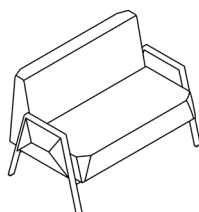
Each Marwood product family is shaped with mobility, flexibility and smart assembly in mind—crafted to fit the layered needs of architectural projects.



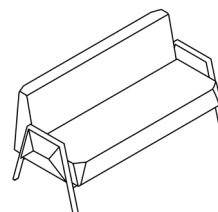
## DIMENSIONS



**Seating\_FLY\_LNG**  
70x74x86



**Seating\_FLY\_SOF\_130**  
130x74x86



**Seating\_FLY\_SOF\_170**  
170x74x86



Sofas & Armchairs

462

SPACE



## SPACE

The Space sofa brings a fresh aesthetic to office environments with its clean lines and modern design.

Upholstered in fabric or faux leather, its body and armrests offer a perfect blend of comfort and elegance, while the electrostatically painted metal legs provide a sturdy presence.

A versatile choice for executive offices and waiting areas.

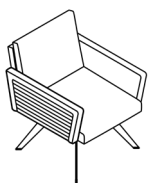


# DESIGNED BY MW DESIGN TEAM

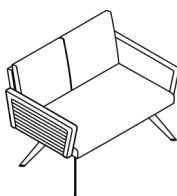
Each Marwood product family is shaped with mobility, flexibility and smart assembly in mind—crafted to fit the layered needs of architectural projects.



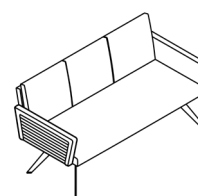
## DIMENSIONS




Seating\_SPACE\_LNG  
62x70x44



Seating\_SPACE\_SOF\_160  
110x70x44



Seating\_SPACE\_SOF\_110  
160x70x44



 POUFS



## POUFS

Origo	4 6 8
Bridge	4 7 2
Loop	4 8 0
Cluster	4 8 3
Mitte	4 8 9
Opto	4 9 2
Cage	4 9 6

ORIGO



Origo redefines shared spaces with its blend of flexible design and modern elegance.

Perfect for waiting lounges, offices, and communal areas, its versatile configurations offer a balance of comfort and functionality.

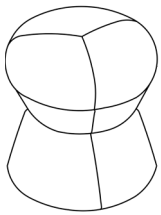
Explore how Origo adds warmth and vibrancy to any environment with its customizable options and timeless appeal.

# DESIGNED BY MUSTAFA TİMUR

Each Marwood product family is shaped with mobility, flexibility and smart assembly in mind—crafted to fit the layered needs of architectural projects.

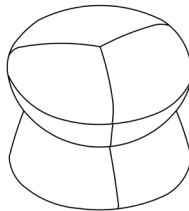


## DIMENSIONS



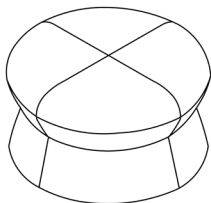
SEATING\_ORIGO\_R43H45

Ø: 43 H:45



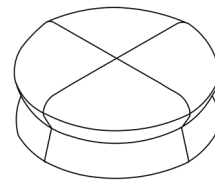
SEATING\_ORIGO\_R60H45

Ø: 60 H:45



SEATING\_ORIGO\_R80H45

Ø: 80 H:45



SEATING\_ORIGO\_R120H45

Ø: 120 H:45



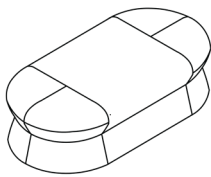
Poufs 470

# DESIGNED BY MUSTAFA TİMUR

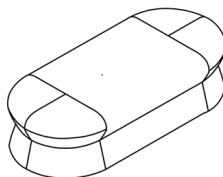
Each Marwood product family is shaped with mobility, flexibility and smart assembly in mind—crafted to fit the layered needs of architectural projects.



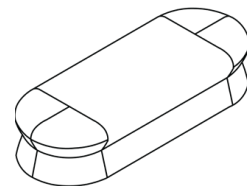
## DIMENSIONS



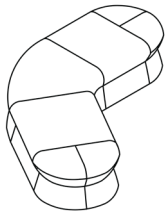
**SEATING\_ORIGO\_160X80XH45**  
160x80x45



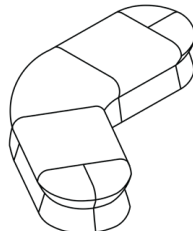
**SEATING\_ORIGO\_180X80XH45**  
180x80x45



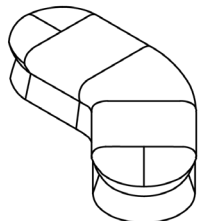
**SEATING\_ORIGO\_210X80XH45**  
210x80x45



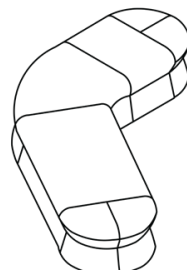
**SEATING\_ORIGO\_240X185XH45**  
240x185x45



**SEATING\_ORIGO\_260X185XH45**  
260x185x45



**SEATING\_ORIGO\_265X228XH45**  
265x228x45




**SEATING\_ORIGO\_290X201XH45**  
290x201x45



Poufs

471

BRIDGE



## BRIDGE

Meet Bridge, a versatile furniture system designed to transform social and collaboration spaces. With its rectangular prism surfaces, Bridge allows limitless configurations — from simple bench setups to complex compositions, spreading across wide areas to create multifunctional environments.

Bridge challenges traditional furniture norms by creating flexible areas that encourage social interaction and creative collaboration. From foyers and museums to semi-open spaces, campuses, and cafeterias, Bridge adapts to diverse uses. Its form makes it ideal for workshops, flexible meeting spaces, and lobbies.

With 13 powder-coated metal colors and upholstered sections, each piece can be customized with various fabrics, resulting in unique visual expressions. This variety allows Bridge to fit perfectly into any environment, making it a standout solution for those seeking flexibility and creativity.



Poufs

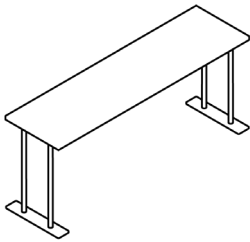
473

# DESIGNED BY MUSTAFA TİMUR

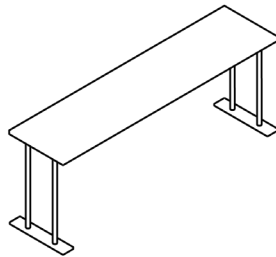
Each Marwood product family is shaped with mobility, flexibility and smart assembly in mind—crafted to fit the layered needs of architectural projects.



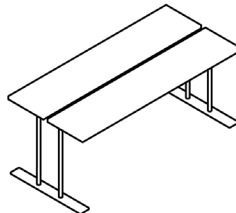
## DIMENSIONS



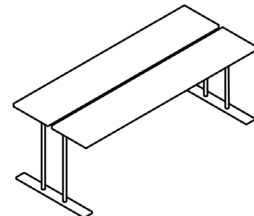
**DESK\_BRIDGE\_180x50H75**  
180x50x75



**DESK\_BRIDGE\_200x50H75**  
200x50x75



**DESK\_BRIDGE\_180x85H75**  
180x85x75



**DESK\_BRIDGE\_200x85H75**  
200x85x75

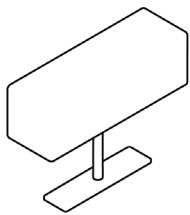


# DESIGNED BY MUSTAFA TİMUR

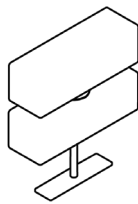
Each Marwood product family is shaped with mobility, flexibility and smart assembly in mind—crafted to fit the layered needs of architectural projects.



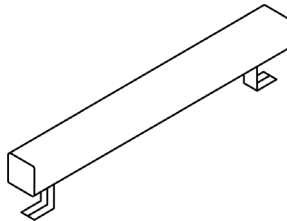
## DIMENSIONS



SEATING\_BRIDGE\_BR60  
61x59x93



SEATING\_BRIDGE\_BR60D  
60x20x71



SEATING\_BRIDGE\_C200  
61x59x93

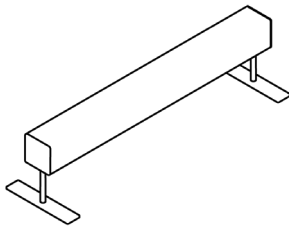


# DESIGNED BY MUSTAFA TİMUR

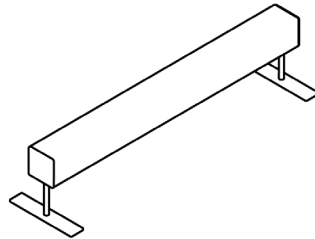
Each Marwood product family is shaped with mobility, flexibility and smart assembly in mind—crafted to fit the layered needs of architectural projects.



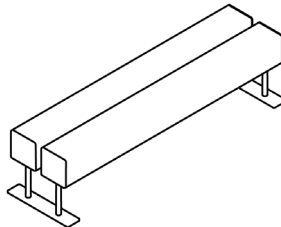
## DIMENSIONS



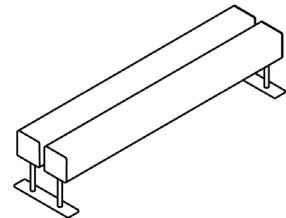
SEATING\_BRIDGE\_S180  
180x50x46



SEATING\_BRIDGE\_S200  
200x50x46



SEATING\_BRIDGE\_D180  
180x50x46



SEATING\_BRIDGE\_D200  
200x50x46

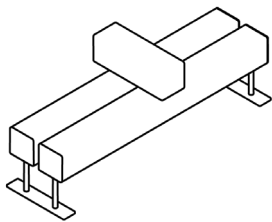


# DESIGNED BY MUSTAFA TİMUR

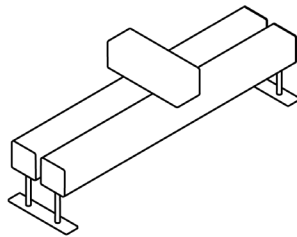
Each Marwood product family is shaped with mobility, flexibility and smart assembly in mind—crafted to fit the layered needs of architectural projects.



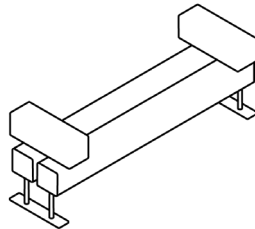
## DIMENSIONS



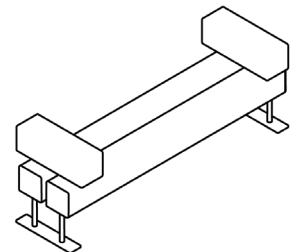
**SEATING\_BRIDGE\_D180BR60**  
180x60x71



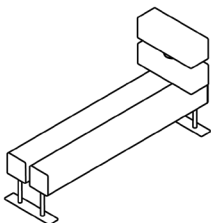
**SEATING\_BRIDGE\_D200BR60**  
200x60x71



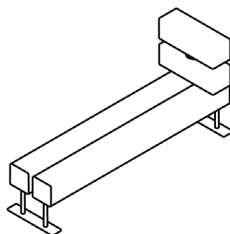
**SEATING\_BRIDGE\_D180DBR60**  
180x60x71



**SEATING\_BRIDGE\_D200DBR60**  
200x60x71



**SEATING\_BRIDGE\_D180BR60D**  
180x60x91



**SEATING\_BRIDGE\_D200BR60D**  
200x60x91

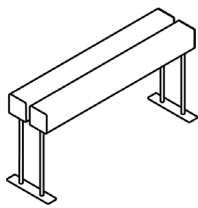


# DESIGNED BY MUSTAFA TİMUR

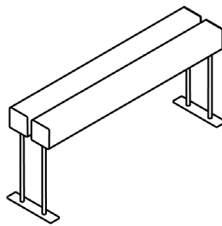
Each Marwood product family is shaped with mobility, flexibility and smart assembly in mind—crafted to fit the layered needs of architectural projects.



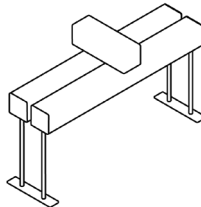
## DIMENSIONS



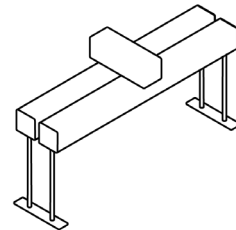
**JUN\_MEETING(black)**  
61x59x93



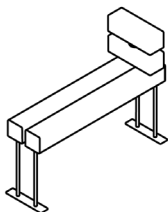
**SEATING\_BRIDGE\_D200BR60**  
200x60x71



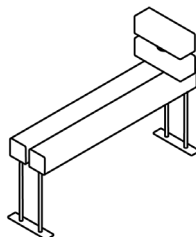
**SEATING\_BRIDGE\_D180DBR60**  
180x60x71



**SEATING\_BRIDGE\_D200DBR60**  
200x60x71



**SEATING\_BRIDGE\_D180BR60D**  
180x60x91



**SEATING\_BRIDGE\_D200BR60D**  
200x60x91




# DESIGNED BY MUSTAFA TİMUR

Each Marwood product family is shaped with mobility, flexibility and smart assembly in mind—crafted to fit the layered needs of architectural projects.




## DIMENSIONS



SEATING\_BRIDGE\_COFFE TABLE

Ø 30



SEATING\_BRIDGE\_COFFE TABLE\_M

Ø 30



Poufs (479)

LOOP



## LOOP

A Fluid Form for Relaxed Spaces: Loop brings an elegant seating solution to modern social areas with its simple, fluid form and soft curves. Its low seating height and rounded edges strike a balanced relationship between comfort and aesthetic appeal.

Used alone, it acts as a compact and minimal pouf; when multiple modules are combined, Loop creates continuous, flowing seating layouts. It easily adapts to a wide range of spaces such as cafeterias, foyers, office lounges, waiting areas, and semi-open environments.

With fabric and faux leather options, Loop offers a broad material palette and stands out as a minimal design element that can differentiate interior compositions through color and texture. It is a strong and simple modular seating solution for designers looking to create flexible, inviting, and user-friendly environments



Poufs


481

# DESIGNED BY MUSTAFA TİMUR

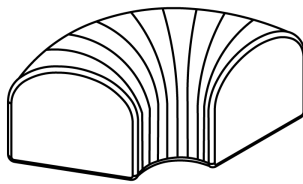
Each Marwood product family is shaped with mobility, flexibility and smart assembly in mind—crafted to fit the layered needs of architectural projects.




## DIMENSIONS



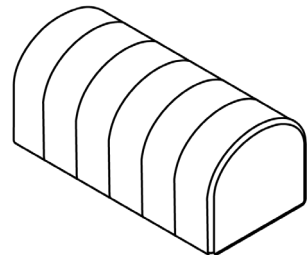
SEATING\_LOOP\_PC103X52R60  
60x90x42



SEATING\_LOOP\_PC103X52R60 Stitch  
60x90x42



SEATING\_LOOP\_PL90X45  
45x90x42



SEATING\_LOOP\_PL90X45\_Stitch  
45x90x42



CLUSTER



## CLUSTER

A New Approach to Modular Space Design: Cluster is a modular furniture family that offers flexible and fluid seating solutions for various scenarios. Inspired by organic forms, it functions as a simple standalone pouf, while multiple units come together to create creative compositions that foster social interaction.

Combining straight and curved modules, Cluster adapts to diverse spaces—from lounge areas and office breakout zones to waiting rooms and educational/event environments. Its compact dimensions and lightweight structure allow it to be easily reconfigured, bringing dynamism to any setting.

Whether used individually or in grouped configurations, Cluster provides customized solutions with different fabric and color options. It is an effective alternative for those seeking a functional and contemporary seating system that supports collaborative culture in social spaces.

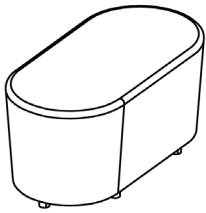


# DESIGNED BY MUSTAFA TIMUR

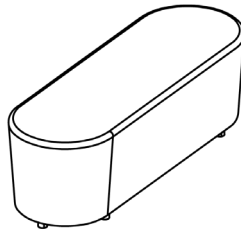
Each Marwood product family is shaped with mobility, flexibility and smart assembly in mind—crafted to fit the layered needs of architectural projects.



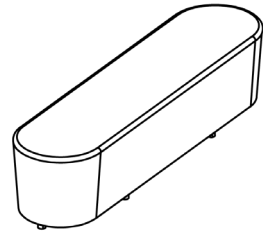
## DIMENSIONS




**SEATING\_CLUSTER\_100H45**  
100x50x45



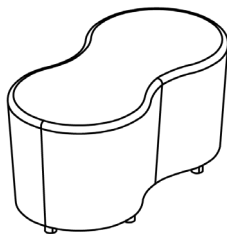
**SEATING\_CLUSTER\_150H45**  
150x50x45




**SEATING\_CLUSTER\_200H45**  
200x50x45



**SEATING\_CLUSTER\_100H45CT**  
100x50x45



**SEATING\_CLUSTER\_T100X50H45**  
100x50x45



**SEATING\_CLUSTER\_50X57H45**  
50x57x45

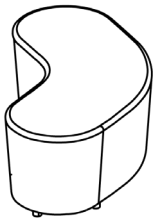


# DESIGNED BY MUSTAFA TİMUR

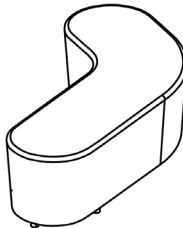
Each Marwood product family is shaped with mobility, flexibility and smart assembly in mind—crafted to fit the layered needs of architectural projects.




## DIMENSIONS



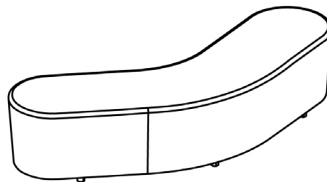
SEATING\_CLUSTER\_125X93H45  
125x93x45



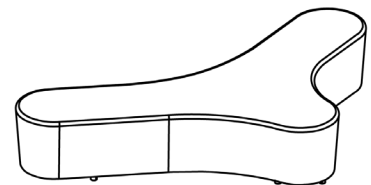
SEATING\_CLUSTER\_175X93H45  
175x93x45



SEATING\_CLUSTER\_180X82H45  
180x82x45



SEATING\_CLUSTER\_190X115A130H45  
190x115x45



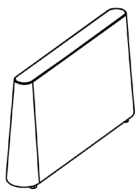
SEATING\_CLUSTER\_240X188H45  
240x188x45

# DESIGNED BY MUSTAFA TİMUR

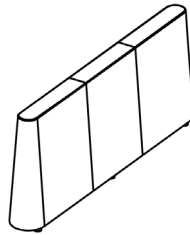
Each Marwood product family is shaped with mobility, flexibility and smart assembly in mind—crafted to fit the layered needs of architectural projects.



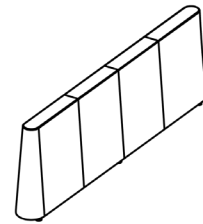
## DIMENSIONS




**WALLS\_CLUSTER\_120H70**  
120x20x70



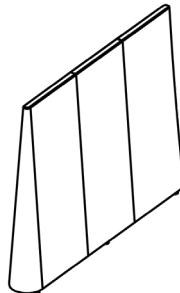
**WALLS\_CLUSTER\_170H70**  
170x20x70



**WALLS\_CLUSTER\_220H70**  
220x20x70



**WALLS\_CLUSTER\_120H120**  
120x20x120 120x20x120



**WALLS\_CLUSTER\_170H120**  
170x20x120

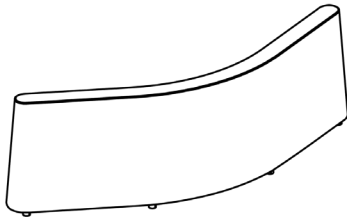


# DESIGNED BY MUSTAFA TİMUR

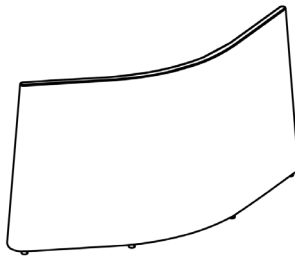
Each Marwood product family is shaped with mobility, flexibility and smart assembly in mind—crafted to fit the layered needs of architectural projects.



## DIMENSIONS

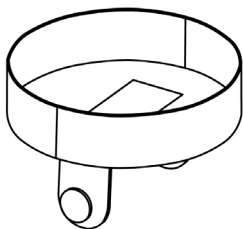


WALLS\_CLUSTER\_201X105A130H70  
200x60x71



WALLS\_CLUSTER\_201X105A130H120  
201x105x120

/



WALLS\_CLUSTER\_200DT  
Ø 20



Poufs

488

MITTE



## MITTE

Mitte is a versatile pouf offering both seating and storage, designed for easy mobility within workspaces.

Its ergonomic seat and spacious interior make it a practical solution.

With a clean form and customizable colors, Mitte adds function and energy to modern office environments.



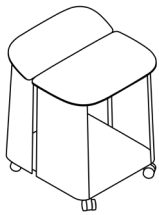
Poufs 490

# DESIGNED BY MUSTAFA TİMUR

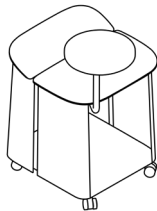
Each Marwood product family is shaped with mobility, flexibility and smart assembly in mind—crafted to fit the layered needs of architectural projects.



## DIMENSIONS



**Seating\_MITTE\_Pouf\_Mobile**  
40x40x50



**MITTE\_POUF\_WT**  
40x40x50



OPTO



OPTO

Opto is a modular pouf series offering flexible seating with various shapes and sizes. It can be used individually or in groups, and combined with table modules for added functionality.

With its graphic forms and vibrant design, Opto adds a creative touch to both workspaces and public areas.



Poufs

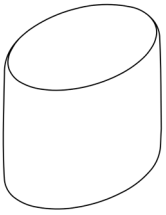
493

# DESIGNED BY ÇAĞLAR ŞAHİN

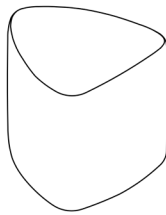
Each Marwood product family is shaped with mobility, flexibility and smart assembly in mind—crafted to fit the layered needs of architectural projects.



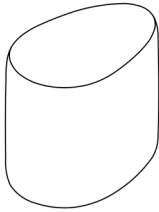
## DIMENSIONS



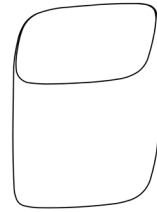
**OPTO\_PUF6**  
65x45x50




**OPTO\_PUF7**  
55x58x50



**OPTO\_PUF8**  
60x40x50



**OPTO\_PUF9**  
60x50x50



**OPTO\_PUF10**  
45x45x45



Poufs


494

# DESIGNED BY ÇAĞLAR ŞAHİN

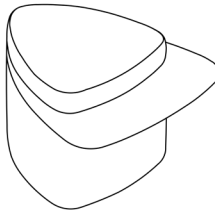
Each Marwood product family is shaped with mobility, flexibility and smart assembly in mind—crafted to fit the layered needs of architectural projects.




## DIMENSIONS



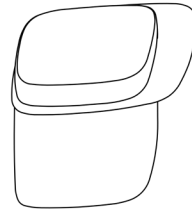
**OPTO\_PUF1**  
85x60x50



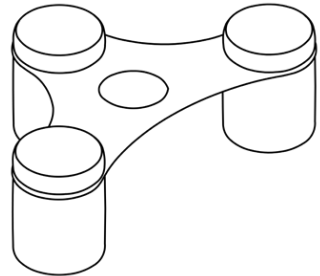
**OPTO\_PUF2**  
70x78x50



**OPTO\_PUF3**  
80x55x50



**OPTO\_PUF4**  
80x60x50



**OPTO\_PUF5**  
170x105x50



Poufs

495

C A G E



## CAGE

Cage poufs offer functional and aesthetic solutions with their modular structure and clean design.

Perfect for waiting areas, social zones, or casual office corners, they can be used individually or in groups.

With various fabric and base options, they bring a modern and comfortable touch to any space.

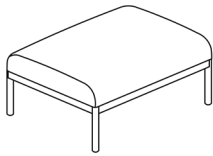


# DESIGNED BY MUSTAFA TIMUR

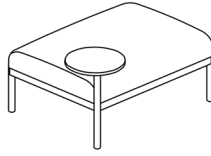
Each Marwood product family is shaped with mobility, flexibility and smart assembly in mind—crafted to fit the layered needs of architectural projects.



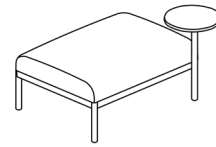
## DIMENSIONS



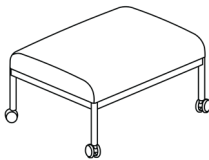
**Seating\_CageLounge\_PUF\_93**  
93x71x40



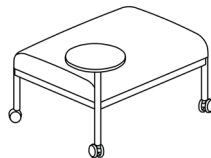
**Seating\_CageLounge\_PUF\_93\_STL**  
93x71x40



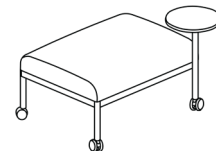
**Seating\_CageLounge\_PUF\_93\_STR**  
93x71x41



**Seating\_CageLounge\_PUF\_M\_93**  
93x71x40



**Seating\_CageLounge\_PUF\_M\_93\_STL**  
93x71x40



**Seating\_CageLounge\_PUF\_M\_93\_STR**  
93x71x40

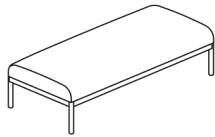


# DESIGNED BY MUSTAFA TIMUR

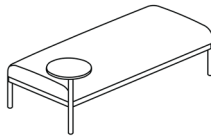
Each Marwood product family is shaped with mobility, flexibility and smart assembly in mind—crafted to fit the layered needs of architectural projects.



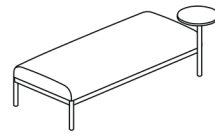
## DIMENSIONS



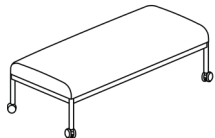
Seating\_CageLounge\_PUF\_161  
161x71x40



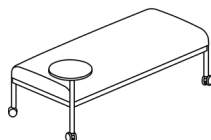
Seating\_CageLounge\_PUF\_161\_STL  
161x71x40



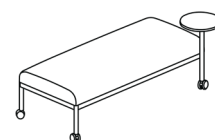
Seating\_CageLounge\_PUF\_161\_STR  
161x71x40



Seating\_CageLounge\_PUF\_M\_161  
161x71x40



Seating\_CageLounge\_PUF\_M\_161\_STL  
161x71x40



Seating\_CageLounge\_PUF\_M\_161\_STR  
161x71x40



Poufs 499



## ACCESSORIES



## ACCESSORIES

G o w a l l \_\_\_\_\_ 502

Cliff \_\_\_\_\_ 505



G O W A L L



GOWALL

Gowall is a versatile storage and partition panel system designed for modern workspaces. It organizes spaces with various modules such as TV units, fabric panels, whiteboards, and bookcases, offering both functionality and a sleek aesthetic.

Featuring electrostatic powder-coated shelves, lockable caster legs, and a durable melamine body, it ensures long-lasting performance and style.



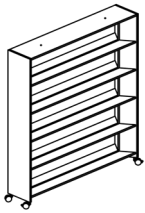
Accessories 503

# DESIGNED BY MUSTAFA TİMUR

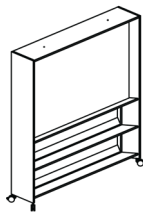
Each Marwood product family is shaped with mobility, flexibility and smart assembly in mind—crafted to fit the layered needs of architectural projects.




## DIMENSIONS



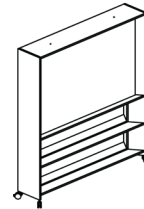
**GOWALL**  
168x34x184



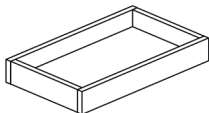
**GOWALL WHITE BOARD**  
168x34x184



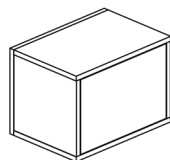
**GOWALL TV**  
168x34x184



**GOWALL TV\_PANEL**  
168x34x184



**GOWALL\_ACP\_5030**  
50x30x10



**GOWALL\_BOX**  
45x32x32



Accessories

504

CLIFF



CLIFF

Break the boundaries of acoustic design with Cliff—where sound absorption meets sculpture.



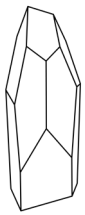
Accessories (506)

# DESIGNED BY MUSTAFA TİMUR

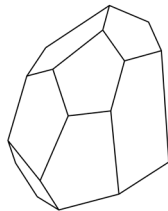
Each Marwood product family is shaped with mobility, flexibility and smart assembly in mind—crafted to fit the layered needs of architectural projects.



## DIMENSIONS



**CLIFF\_SMALL**  
65x45x140






**CLIFF\_MIDDLE**  
155x36x142



**CLIFF\_HEIGHT**  
100x42x180



Accessories (507)

M  R W O  D  
M A R W O O D  
M A  W  D

EQUATING SUSTAINABILITY WITH GOOD,  
LONG-LASTING DESIGN



## CONTACT

### Istanbul Office

Sinanpaşa Mah. Sinanpaşa İş Merkezi  
Kat: 5 No: 361 Beşiktaş / İstanbul

### Factory

Özgür Çelik Ofis Mobilyaları İmalat Sanayi Ticaret Ltd. Şti.  
Nizip Organize Sanayi Bölgesi Doğrular OSB 5. Cadde No:16  
PK:27700 Nizip / Gaziantep

+90 (0342) 513 00 16 [info@marwood.com.tr](mailto:info@marwood.com.tr) [www.marwood.com.tr](http://www.marwood.com.tr)

**Marwood**